

## Weekly COVID-19 Public Health Report

The Weekly COVID-19 Public Health Report includes enhanced, more granular information to be updated on a weekly, or biweekly basis, including town-by-town case and testing information, cases and deaths in Long Term Care Facilities, updates on nursing facility audit results, and more.





## **Table of Contents**

Count and Rate of Confirmed COVID-19 Cases and Tests Performed in MA by City/Town	Page 3
Count and Rate of Confirmed COVID-19 Cases and Tests Performed in MA by County	Page 25
Map of Average Daily Incidence Rate (per 100,000, PCR only) for COVID-19 in MA by City/Town Over Last Two Weeks	Page 26
Map of Average Daily Testing Rate (per 100,000, PCR only) for COVID-19 in MA by City/Town Over Last Two Weeks	Page 27
Map of Percent Positivity (PCR only) among Tests Performed for COVID-19 in MA by City/Town Over Last Two Weeks	Page 28
Map of Rate (per 100,000) of New Confirmed COVID-19 Cases in Past 7 Days by Emergency Medical Services (EMS) Region	Page 29
Massachusetts Residents Quarantined due to COVID-19	Page 30
Massachusetts Residents Isolated due to COVID-19	Page 31
MA Contact Tracing: Total Cases and Contacts and Percentage Outreach Completed	Page 32
MA Contact Tracing: Case and Contact Outreach Outcomes	
Cases and Case Rate by Age Group for Last Two Weeks  Cases and Case Rate by Sex for Last Two Weeks	Page 34
Cases and Case Rate by Sex for Last Two Weeks	Page 35
Hospitalizations & Hospitalization Rate by Age Group for Last Two Weeks	Page 36
Deaths and Death Rate by Age Group for Last Two Weeks	Page 37
Deaths and Death Rate by County for Last Two Weeks	Page 38
Probable Case Information  Daily and Cumulative Probable Cases	Page 39
Daily and Cumulative Probable Cases	Page 40
COVID Cases and Facility-Reported Deaths in Long Term Care Facilities	Page 41
Long-Term Care Staff Surveillance Testing	Page 49
CMS Infection Control Surveys Conducted at Nursing Homes	Page 73
COVID Cases in Assisted Living Residences	Page 84
PPE Distribution by Recipient Type and Geography	Page 89



## Count and Rate of Confirmed COVID-19 Cases and Tests Performed in MA by City/Town, January 1, 2020 – August 12, 2020

City/Town	Total Case Count	Case Count (Last 14 Days)	Average Daily Incidence Rate per 100,000 (Last 14 days) <sup>1</sup>	Relative Change in Case Counts <sup>2</sup>	Total Tests	Total Tests (Last 14 days)	Total Positive Tests (Last 14 days)	Percent Positivity (Last 14 days)	Change in Percent Positivity <sup>3</sup>
Abington	249	7	2.8	No Change	3465	412	10	2.43%	Higher
Acton	176	<5	<5	No Change	4686	822	4	0.49%	Lower
Acushnet	103	<5	<5	Lower	1858	242	3	1.24%	Lower
Adams	35	0	0	No Change	1259	243	0	0%	No Change
Agawam	510	15	3.7	Lower	7866	1571	19	1.21%	Lower
Alford	<5	0	0	No Change	42	9	0	0%	No Change
Amesbury	196	5	2.1	Higher	3731	583	6	1.03%	Higher
Amherst	118	12	2.1	Higher	4867	1006	13	1.29%	Lower
Andover	337	14	2.8	Higher	8331	1489	14	0.94%	No Change
Aquinnah	<5	0	0	No Change	130	29	0	0%	No Change
Arlington	327	<5	<5	Lower	9628	1715	7	0.41%	Lower
Ashburnham	35	<5	<5	Higher	1207	199	2	1.01%	Higher
Ashby	15	0	0	No Change	519	88	0	0%	No Change
Ashfield	<5	0	0	No Change	247	40	0	0%	No Change
Ashland	264	6	2.2	Lower	4085	731	7	0.96%	Lower
Athol	69	0	0	Lower	2952	439	0	0%	Lower
Attleboro	711	23	3.6	Higher	8608	1026	29	2.83%	Lower



## Count and Rate of Confirmed COVID-19 Cases and Tests Performed in MA by City/Town, January 1, 2020 – August 12, 2020

City/Town	Total Case Count	Case Count (Last 14 Days)	Average Daily Incidence Rate per 100,000 (Last 14 days) <sup>1</sup>	Relative Change in Case Counts <sup>2</sup>	Total Tests	Total Tests (Last 14 days)	Total Positive Tests (Last 14 days)	Percent Positivity (Last 14 days)	Change in Percent Positivity <sup>3</sup>
Auburn	233	8	3.5	Lower	3682	517	10	1.93%	Lower
Avon	81	<5	<5	Lower	1056	145	1	0.69%	Lower
Ayer	147	<5	<5	Higher	3976	352	4	1.14%	Lower
Barnstable	407	12	1.9	Lower	9241	1421	12	0.84%	Lower
Barre	62	0	0	No Change	1065	158	0	0%	No Change
Becket	16	0	0	No Change	299	56	0	0%	No Change
Bedford	257	10	4.8	Higher	7617	991	13	1.31%	Higher
Belchertown	127	7	3.1	Lower	2774	566	7	1.24%	Lower
Bellingham	147	<5	<5	Higher	3071	523	4	0.76%	Higher
Belmont	243	8	2.1	No Change	5375	966	10	1.04%	No Change
Berkley	77	<5	<5	Higher	1324	214	6	2.80%	Lower
Berlin	21	0	0	No Change	700	142	0	0%	No Change
Bernardston	7	0	0	No Change	394	88	0	0%	No Change
Beverly	653	17	2.9	Higher	9672	1442	21	1.46%	Higher
Billerica	598	12	2.0	Higher	9381	1431	16	1.12%	No Change
Blackstone	63	6	4.7	Higher	1610	259	7	2.70%	Higher
Blandford	<5	0	0	No Change	138	18	0	0%	No Change



## Count and Rate of Confirmed COVID-19 Cases and Tests Performed in MA by City/Town, January 1, 2020 – August 12, 2020

City/Town	Total Case Count	Case Count (Last 14 Days)	Average Daily Incidence Rate per 100,000 (Last 14 days) <sup>1</sup>	Relative Change in Case Counts <sup>2</sup>	Total Tests	Total Tests (Last 14 days)	Total Positive Tests (Last 14 days)	Percent Positivity (Last 14 days)	Change in Percent Positivity <sup>3</sup>
Bolton	12	<5	<5	No Change	1012	223	1	0.45%	Lower
Boston	15307	582	6.0	Higher	198209	30166	689	2.28%	Higher
Bourne	166	<5	<5	Lower	4376	609	1	0.16%	No Change
Boxborough	28	<5	<5	No Change	987	226	2	0.88%	Lower
Boxford	50	<5	<5	No Change	1559	333	3	0.90%	Lower
Boylston	23	0	0	Lower	899	168	0	0%	Lower
Braintree	837	6	1.1	Lower	9543	1189	10	0.84%	No Change
Brewster	115	<5	<5	Lower	2219	343	3	0.87%	Lower
Bridgewater	365	<5	<5	No Change	6922	703	6	0.85%	Higher
Brimfield	9	0	0	Lower	582	119	0	0%	Lower
Brockton	4470	96	7.0	Higher	31228	3224	155	4.81%	Lower
Brookfield	23	<5	<5	No Change	662	143	3	2.10%	Lower
Brookline	428	8	0.9	Lower	12527	2374	11	0.46%	Lower
Buckland	8	0	0	No Change	57	11	0	0%	No Change
Burlington	282	12	3.1	Higher	5333	747	14	1.87%	Higher
Cambridge	1050	38	2.4	Higher	38511	6371	49	0.77%	No Change
Canton	319	14	4.3	Higher	6264	894	20	2.24%	Higher



## Count and Rate of Confirmed COVID-19 Cases and Tests Performed in MA by City/Town, January 1, 2020 – August 12, 2020

City/Town	Total Case Count	Case Count (Last 14 Days)	Average Daily Incidence Rate per 100,000 (Last 14 days) <sup>1</sup>	Relative Change in Case Counts <sup>2</sup>	Total Tests	Total Tests (Last 14 days)	Total Positive Tests (Last 14 days)	Percent Positivity (Last 14 days)	Change in Percent Positivity <sup>3</sup>
Carlisle	20	<5	<5	No Change	919	200	1	0.50%	Lower
Carver	65	<5	<5	Lower	2145	266	2	0.75%	Lower
Charlemont	<5	<5	<5	Higher	235	47	1	2.13%	Lower
Charlton	105	11	5.6	Lower	3173	590	13	2.20%	Higher
Chatham	22	0	0	No Change	1308	230	0	0%	No Change
Chelmsford	361	8	1.6	Lower	9042	1406	12	0.85%	No Change
Chelsea	3151	101	19.2	Higher	18683	2675	121	4.52%	Lower
Cheshire	<5	0	0	No Change	539	122	0	0%	No Change
Chester	<5	0	0	No Change	182	29	0	0%	No Change
Chesterfield	<5	<5	<5	Higher	154	24	1	4.17%	Higher
Chicopee	557	47	5.9	Lower	11293	1950	60	3.08%	Lower
Chilmark	<5	0	0	No Change	845	158	0	0%	No Change
Clarksburg	8	0	0	No Change	219	39	0	0%	No Change
Clinton	266	<5	<5	No Change	3601	602	6	1.00%	No Change
Cohasset	29	<5	<5	No Change	1170	159	1	0.63%	No Change
Colrain	<5	0	0	No Change	248	48	0	0%	No Change
Concord	185	<5	<5	Lower	5683	814	2	0.25%	Lower



## Count and Rate of Confirmed COVID-19 Cases and Tests Performed in MA by City/Town, January 1, 2020 – August 12, 2020

City/Town	Total Case Count	Case Count (Last 14 Days)	Average Daily Incidence Rate per 100,000 (Last 14 days) <sup>1</sup>	Relative Change in Case Counts <sup>2</sup>	Total Tests	Total Tests (Last 14 days)	Total Positive Tests (Last 14 days)	Percent Positivity (Last 14 days)	Change in Percent Positivity <sup>3</sup>
Conway	<5	0	0	No Change	349	77	0	0%	No Change
Cummington	<5	0	0	No Change	168	29	0	0%	No Change
Dalton	18	<5	<5	No Change	1226	242	2	0.83%	Lower
Danvers	761	13	3.3	Higher	9270	1049	16	1.53%	Higher
Dartmouth	412	8	1.6	Lower	7478	801	13	1.62%	No Change
Dedham	429	7	1.8	Higher	6849	941	9	0.96%	Higher
Deerfield	13	<5	<5	Lower	1022	224	1	0.45%	No Change
Dennis	99	<5	<5	Lower	2717	344	2	0.58%	Lower
Dighton	68	0	0	No Change	1322	186	0	0%	No Change
Douglas	50	<5	<5	Higher	1398	249	1	0.40%	Higher
Dover	22	0	0	Lower	1022	276	0	0%	No Change
Dracut	497	10	2.2	Higher	8859	1284	11	0.86%	No Change
Dudley	102	6	3.5	Higher	2192	402	6	1.49%	Higher
Dunstable	10	0	0	No Change	485	83	0	0%	No Change
Duxbury	121	<5	<5	Higher	3453	483	5	1.04%	Higher
East Bridgewater	192	<5	<5	Lower	2760	345	6	1.74%	Lower
East Brookfield	13	0	0	No Change	371	63	0	0%	No Change



## Count and Rate of Confirmed COVID-19 Cases and Tests Performed in MA by City/Town, January 1, 2020 – August 12, 2020

City/Town	Total Case Count	Case Count (Last 14 Days)	Average Daily Incidence Rate per 100,000 (Last 14 days) <sup>1</sup>	Relative Change in Case Counts <sup>2</sup>	Total Tests	Total Tests (Last 14 days)	Total Positive Tests (Last 14 days)	Percent Positivity (Last 14 days)	Change in Percent Positivity <sup>3</sup>
East									
Longmeadow	286	6	2.5	No Change	3639	560	8	1.43%	Higher
Eastham	14	<5	<5	No Change	838	121	1	0.83%	No Change
Easthampton	108	9	4.0	No Change	3500	679	11	1.62%	Lower
Easton	300	7	2.1	Lower	5275	1083	8	0.74%	Lower
Edgartown	9	0	0	No Change	2166	396	0	0%	No Change
Egremont	7	0	0	Lower	156	24	0	0%	Lower
Erving	6	0	0	No Change	300	50	0	0%	No Change
Essex	24	0	0	No Change	633	97	0	0%	No Change
Everett	1925	76	11.2	Higher	15563	1887	94	4.98%	Higher
Fairhaven	251	5	2.2	Higher	4390	442	5	1.13%	Higher
Fall River	1844	93	7.4	Higher	26088	3782	125	3.31%	Lower
Falmouth	239	7	1.6	Lower	8650	1350	8	0.59%	Lower
Fitchburg	839	21	3.6	Higher	11212	1297	26	2.00%	Higher
Florida	<5	0	0	No Change	85	11	0	0%	No Change
Foxborough	134	6	2.4	Higher	5548	1546	6	0.39%	Higher
Framingham	1857	58	5.6	Higher	17942	2996	67	2.24%	Lower



## Count and Rate of Confirmed COVID-19 Cases and Tests Performed in MA by City/Town, January 1, 2020 – August 12, 2020

City/Town	Total Case Count	Case Count (Last 14 Days)	Average Daily Incidence Rate per 100,000 (Last 14 days) <sup>1</sup>	Relative Change in Case Counts <sup>2</sup>	Total Tests	Total Tests (Last 14 days)	Total Positive Tests (Last 14 days)	Percent Positivity (Last 14 days)	Change in Percent Positivity <sup>3</sup>
Franklin	159	12	2.5	Lower	5577	1071	12	1.12%	Lower
Freetown	112	<5	<5	Lower	1591	223	6	2.69%	Higher
Gardner	202	<5	<5	No Change	7234	681	4	0.59%	Higher
Georgetown	72	9	7.2	Higher	1604	259	9	3.47%	No Change
Gill	<5	0	0	No Change	218	50	0	0%	No Change
Gloucester	276	5	1.2	Lower	5840	937	5	0.53%	Lower
Goshen	5	0	0	No Change	83	23	0	0%	No Change
Gosnold	5	0	0	No Change	104	0	0	0%	No Change
Grafton	103	<5	<5	Lower	3346	616	3	0.49%	Lower
Granby	40	7	8.1	Higher	1027	258	8	3.10%	Lower
Granville	12	0	0	No Change	287	45	0	0%	No Change
<b>Great Barrington</b>	74	<5	<5	No Change	2284	306	1	0.33%	No Change
Greenfield	218	7	2.9	Higher	4444	758	7	0.92%	No Change
Groton	44	0	0	Lower	2159	398	0	0%	Lower
Groveland	42	<5	<5	Higher	1228	182	1	0.55%	Higher
Hadley	45	0	0	Lower	2078	378	0	0%	No Change
Halifax	59	0	0	Lower	1392	178	0	0%	No Change



## Count and Rate of Confirmed COVID-19 Cases and Tests Performed in MA by City/Town, January 1, 2020 – August 12, 2020

City/Town	Total Case Count	Case Count (Last 14 Days)	Average Daily Incidence Rate per 100,000 (Last 14 days) <sup>1</sup>	Relative Change in Case Counts <sup>2</sup>	Total Tests	Total Tests (Last 14 days)	Total Positive Tests (Last 14 days)	Percent Positivity (Last 14 days)	Change in Percent Positivity <sup>3</sup>
Hamilton	41	<5	<5	No Change	1491	321	5	1.56%	No Change
Hampden	99	0	0	No Change	1050	138	0	0%	No Change
Hancock	<5	<5	<5	No Change	43	10	1	10.00%	Lower
Hanover	79	5	2.5	Higher	2330	334	5	1.50%	Lower
Hanson	114	<5	<5	Higher	1967	225	4	1.78%	Higher
Hardwick	10	0	0	Lower	385	64	0	0%	Lower
Harvard	18	0	0	No Change	1057	220	0	0%	No Change
Harwich	141	<5	<5	Higher	3085	494	4	0.81%	Higher
Hatfield	19	<5	<5	Higher	650	137	1	0.73%	Lower
Haverhill	1291	22	2.4	Higher	16826	2270	25	1.10%	No Change
Hawley	0	0	0	No Change	28	5	0	0%	No Change
Heath	0	0	0	No Change	54	7	0	0%	No Change
Hingham	291	<5	<5	Lower	5097	844	8	0.95%	Lower
Hinsdale	5	0	0	Lower	425	77	0	0%	Lower
Holbrook	205	<5	<5	Lower	2550	313	4	1.28%	No Change
Holden	135	<5	<5	Lower	4467	765	5	0.65%	Higher
Holland	10	<5	<5	No Change	382	90	3	3.33%	Lower



## Count and Rate of Confirmed COVID-19 Cases and Tests Performed in MA by City/Town, January 1, 2020 – August 12, 2020

City/Town	Total Case Count	Case Count (Last 14 Days)	Average Daily Incidence Rate per 100,000 (Last 14 days) <sup>1</sup>	Relative Change in Case Counts <sup>2</sup>	Total Tests	Total Tests (Last 14 days)	Total Positive Tests (Last 14 days)	Percent Positivity (Last 14 days)	Change in Percent Positivity <sup>3</sup>
Holliston	64	6	3.1	No Change	2699	568	6	1.06%	Lower
Holyoke	1029	52	9.0	Higher	13485	2717	65	2.39%	No Change
Hopedale	48	<5	<5	No Change	1525	248	2	0.81%	Higher
Hopkinton	136	<5	<5	Lower	3539	657	2	0.30%	Lower
Hubbardston	8	<5	<5	No Change	787	126	1	0.79%	Lower
Hudson	201	5	1.7	Higher	4231	801	7	0.87%	Higher
Hull	62	11	8.0	Higher	1771	258	11	4.26%	Higher
Huntington	14	0	0	No Change	437	85	0	0%	No Change
Ipswich	79	6	3.2	Higher	3047	469	8	1.71%	Higher
Kingston	143	5	2.6	Higher	3062	418	10	2.39%	Higher
Lakeville	63	0	0	No Change	1867	312	0	0%	No Change
Lancaster	108	<5	<5	Lower	1738	322	5	1.55%	Higher
Lanesborough	8	0	0	No Change	467	83	0	0%	No Change
Lawrence	3878	105	8.5	Lower	30890	4437	125	2.82%	Lower
Lee	22	0	0	Lower	1193	221	1	0.45%	Lower
Leicester	164	<5	<5	Lower	2608	351	4	1.14%	Lower
Lenox	17	<5	<5	Lower	1532	244	1	0.41%	Lower



## Count and Rate of Confirmed COVID-19 Cases and Tests Performed in MA by City/Town, January 1, 2020 – August 12, 2020

City/Town	Total Case Count	Case Count (Last 14 Days)	Average Daily Incidence Rate per 100,000 (Last 14 days) <sup>1</sup>	Relative Change in Case Counts <sup>2</sup>	Total Tests	Total Tests (Last 14 days)	Total Positive Tests (Last 14 days)	Percent Positivity (Last 14 days)	Change in Percent Positivity <sup>3</sup>
Leominster	740	18	3.2	Higher	11485	1417	21	1.48%	Lower
Leverett	<5	0	0	No Change	358	65	0	0%	No Change
Lexington	338	<5	<5	Lower	6180	982	5	0.51%	Lower
Leyden	0	0	0	No Change	26	6	0	0%	No Change
Lincoln	45	<5	<5	Higher	1652	276	4	1.45%	No Change
Littleton	105	<5	<5	No Change	2135	406	3	0.74%	Higher
Longmeadow	244	10	4.6	Lower	3591	705	10	1.42%	Lower
Lowell	3059	40	2.4	Lower	36679	4934	58	1.18%	No Change
Ludlow	137	5	1.7	Higher	4090	660	5	0.76%	No Change
Lunenburg	71	<5	<5	Higher	2146	353	4	1.13%	Higher
Lynn	4195	343	<b>2</b> 4.3	Higher	33965	5356	400	7.47%	Higher
Lynnfield	106	6	3.7	Higher	2689	463	8	1.73%	Higher
Malden	1349	49	5.2	Higher	16140	2140	62	2.90%	Lower
Manchester	21	0	0	No Change	887	163	0	0%	No Change
Mansfield	185	10	3.0	No Change	4122	656	12	1.83%	Lower
Marblehead	255	8	3.0	Higher	5107	764	10	1.31%	Lower
Marion	16	<5	<5	Higher	1590	433	3	0.69%	Higher



## Count and Rate of Confirmed COVID-19 Cases and Tests Performed in MA by City/Town, January 1, 2020 – August 12, 2020

City/Town	Total Case Count	Case Count (Last 14 Days)	Average Daily Incidence Rate per 100,000 (Last 14 days) <sup>1</sup>	Relative Change in Case Counts <sup>2</sup>	Total Tests	Total Tests (Last 14 days)	Total Positive Tests (Last 14 days)	Percent Positivity (Last 14 days)	Change in Percent Positivity <sup>3</sup>
Marlborough	1071	36	5.9	Higher	12624	2142	43	2.01%	Higher
Marshfield	175	<5	<5	No Change	4747	667	1	0.15%	Higher
Mashpee	76	<5	<5	Lower	3652	539	4	0.74%	Lower
Mattapoisett	42	0	0	Lower	1121	160	0	0%	Lower
Maynard	79	7	4.8	No Change	2330	410	7	1.71%	Lower
Medfield	40	<5	<5	Higher	2193	428	2	0.47%	Higher
Medford	1109	38	4.5	Higher	16462	2400	39	1.63%	Higher
Medway	124	<5	<5	Higher	2491	488	3	0.61%	Higher
Melrose	290	8	2.0	Lower	7993	1260	12	0.95%	Lower
Mendon	32	0	0	No Change	1012	186	1	0.54%	Lower
Merrimac	36	<5	<5	No Change	1222	194	1	0.52%	Lower
Methuen	1096	15	2.0	Lower	13619	1939	21	1.08%	Lower
Middleborough	282	7	1.9	Higher	5399	844	9	1.07%	No Change
Middlefield	0	0	0	No Change	25	4	0	0%	No Change
Middleton	180	7	4.8	Higher	2119	297	7	2.36%	Lower
Milford	683	13	3.2	Lower	8027	1108	15	1.35%	Lower
Millbury	227	10	5.2	No Change	2966	434	11	2.53%	No Change



## Count and Rate of Confirmed COVID-19 Cases and Tests Performed in MA by City/Town, January 1, 2020 – August 12, 2020

City/Town	Total Case Count	Case Count (Last 14 Days)	Average Daily Incidence Rate per 100,000 (Last 14 days) <sup>1</sup>	Relative Change in Case Counts <sup>2</sup>	Total Tests	Total Tests (Last 14 days)	Total Positive Tests (Last 14 days)	Percent Positivity (Last 14 days)	Change in Percent Positivity <sup>3</sup>
Millis	52	<5	<5	No Change	1509	260	3	1.15%	Lower
Millville	25	<5	<5	Higher	524	82	2	2.44%	Lower
Milton	329	14	3.5	Higher	5967	970	19	1.96%	Higher
Monroe	0	0	0	No Change	11	0	0	0%	No Change
Monson	45	<5	<5	Higher	1359	266	3	1.13%	Higher
Montague	29	0	0	No Change	1677	259	0	0%	No Change
Monterey	<5	0	0	No Change	150	34	0	0%	No Change
Montgomery	<5	0	0	No Change	42	11	0	0%	No Change
Mount									
Washington	0	0	0	No Change	6	3	0	0%	No Change
Nahant	44	<5	<5	Lower	873	172	3	1.74%	Lower
Nantucket	34	<5	<5	Lower	2825	451	4	0.89%	Higher
Natick	445	8	1.6	No Change	7432	1314	10	0.76%	No Change
Needham	370	14	3.4	Lower	7085	1382	18	1.30%	Lower
New Ashford	0	0	0	No Change	23	6	0	0%	No Change
New Bedford	2295	62	4.4	Higher	26395	3259	76	2.33%	Higher
New Braintree	<5	0	0	Lower	139	24	0	0%	Lower



## Count and Rate of Confirmed COVID-19 Cases and Tests Performed in MA by City/Town, January 1, 2020 – August 12, 2020

City/Town	Total Case Count	Case Count (Last 14 Days)	Average Daily Incidence Rate per 100,000 (Last 14 days) <sup>1</sup>	Relative Change in Case Counts <sup>2</sup>	Total Tests	Total Tests (Last 14 days)	Total Positive Tests (Last 14 days)	Percent Positivity (Last 14 days)	Change in Percent Positivity <sup>3</sup>
New									
Marlborough	8	<5	<5	No Change	158	29	1	3.45%	Lower
New Salem	<5	<5	<5	Lower	189	41	1	2.44%	Lower
Newbury	15	<5	<5	No Change	1298	202	1	0.50%	No Change
Newburyport	119	<5	<5	Lower	4952	758	3	0.40%	Higher
Newton	839	37	2.9	Higher	21961	3907	41	1.05%	Higher
Norfolk	38	<5	<5	Lower	3151	387	3	0.78%	Lower
North Adams	51	<5	<5	Lower	1971	328	1	0.30%	Lower
North Andover	374	10	2.4	Higher	8243	1332	12	0.90%	Higher
North									
Attleborough	284	16	3.8	Higher	4576	706	18	2.55%	Higher
North Brookfield	22	<5	<5	Lower	819	188	3	1.60%	Lower
North Reading	201	5	2.2	Higher	3248	636	6	0.94%	Higher
Northampton	307	18	4.4	Lower	8408	1653	25	1.51%	Lower
Northborough	229	<5	<5	No Change	3504	660	3	0.45%	No Change
Northbridge	328	11	4.4	Higher	3932	581	12	2.07%	Higher
Northfield	<5	<5	<5	Higher	489	108	1	0.93%	Higher



## Count and Rate of Confirmed COVID-19 Cases and Tests Performed in MA by City/Town, January 1, 2020 – August 12, 2020

City/Town	Total Case Count	Case Count (Last 14 Days)	Average Daily Incidence Rate per 100,000 (Last 14 days) <sup>1</sup>	Relative Change in Case Counts <sup>2</sup>	Total Tests	Total Tests (Last 14 days)	Total Positive Tests (Last 14 days)	Percent Positivity (Last 14 days)	Change in Percent Positivity <sup>3</sup>
Norton	146	<5	<5	Lower	3300	521	4	0.77%	Lower
Norwell	129	<5	<5	Higher	2055	301	4	1.33%	Higher
Norwood	605	14	3.3	Higher	7724	971	16	1.65%	No Change
Oak Bluffs	8	<5	<5	Higher	1409	244	1	0.41%	Higher
Oakham	10	<5	<5	No Change	347	68	1	1.47%	No Change
Orange	44	0	0	Lower	1801	307	1	0.33%	Lower
Orleans	18	0	0	Lower	986	133	0	0%	Lower
Otis	<5	0	0	No Change	218	53	0	0%	No Change
Oxford	86	<5	<5	Lower	2497	428	3	0.70%	No Change
Palmer	62	6	3.6	Higher	2114	356	7	1.97%	Higher
Paxton	35	<5	<5	No Change	854	143	2	1.40%	Lower
Peabody	1088	52	6.7	Higher	14524	2290	66	2.88%	Higher
Pelham	<5	0	0	No Change	209	42	0	0%	No Change
Pembroke	102	6	2.3	No Change	3059	391	7	1.79%	No Change
Pepperell	59	<5	<5	Lower	1770	337	4	1.19%	Lower
Peru	<5	0	0	No Change	100	14	0	0%	No Change
Petersham	8	0	0	No Change	229	34	0	0%	No Change



## Count and Rate of Confirmed COVID-19 Cases and Tests Performed in MA by City/Town, January 1, 2020 – August 12, 2020

City/Town	Total Case Count	Case Count (Last 14 Days)	Average Daily Incidence Rate per 100,000 (Last 14 days) <sup>1</sup>	Relative Change in Case Counts <sup>2</sup>	Total Tests	Total Tests (Last 14 days)	Total Positive Tests (Last 14 days)	Percent Positivity (Last 14 days)	Change in Percent Positivity <sup>3</sup>
Phillipston	16	0	0	No Change	302	47	0	0%	No Change
Pittsfield	211	12	1.9	Lower	10064	1663	15	0.90%	Lower
Plainfield	<5	0	0	No Change	107	20	0	0%	No Change
Plainville	76	<5	<5	Lower	1619	228	4	1.75%	Lower
Plymouth	614	11	1.3	No Change	13778	1746	14	0.80%	No Change
Plympton	11	0	0	No Change	488	58	0	0%	No Change
Princeton	8	0	0	No Change	713	150	0	0%	No Change
Provincetown	28	<5	<5	No Change	1180	87	1	1.15%	Higher
Quincy	1297	62	4.4	Lower	21969	3155	81	2.57%	Lower
Randolph	1007	27	5.6	Higher	9999	1406	38	2.70%	Lower
Raynham	246	<5	<5	Lower	3124	402	4	1.00%	Lower
Reading	309	<5	<5	Lower	5793	929	4	0.43%	Lower
Rehoboth	77	9	5.1	Higher	1674	247	9	3.64%	Higher
Revere	2106	157	18.4	Higher	18744	3457	190	5.50%	Lower
Richmond	5	0	0	No Change	242	44	0	0%	No Change
Rochester	40	<5	<5	Higher	945	133	1	0.75%	Higher
Rockland	305	<5	<5	Lower	3744	414	4	0.97%	Lower



## Count and Rate of Confirmed COVID-19 Cases and Tests Performed in MA by City/Town, January 1, 2020 – August 12, 2020

City/Town	Total Case Count	Case Count (Last 14 Days)	Average Daily Incidence Rate per 100,000 (Last 14 days) <sup>1</sup>	Relative Change in Case Counts <sup>2</sup>	Total Tests	Total Tests (Last 14 days)	Total Positive Tests (Last 14 days)	Percent Positivity (Last 14 days)	Change in Percent Positivity <sup>3</sup>
Rockport	83	<5	<5	Lower	1368	222	1	0.45%	No Change
Rowe	0	0	0	No Change	64	10	0	0%	No Change
Rowley	66	<5	<5	No Change	1428	246	2	0.81%	Lower
Royalston	<5	0	0	No Change	217	38	0	0%	No Change
Russell	20	<5	<5	Higher	271	52	8	15.38%	Higher
Rutland	56	<5	<5	Higher	1646	320	1	0.31%	Higher
Salem	718	52	8.3	Higher	11557	1829	58	3.17%	Higher
Salisbury	60	<5	<5	No Change	1681	219	2	0.91%	Higher
Sandisfield	6	<5	<5	No Change	344	45	1	2.22%	Higher
Sandwich	104	<5	<5	Lower	3500	596	4	0.67%	Higher
Saugus	616	36	9.0	Higher	7523	1083	43	3.97%	Lower
Savoy	<5	0	0	No Change	97	15	0	0%	No Change
Scituate	200	<5	<5	No Change	3426	416	3	0.72%	Lower
Seekonk	102	8	4.1	Higher	2061	293	12	4.10%	Higher
Sharon	173	7	2.7	Lower	3722	673	8	1.19%	Lower
Sheffield	16	0	0	Lower	541	90	0	0%	Lower
Shelburne	8	0	0	No Change	687	111	0	0%	No Change



## Count and Rate of Confirmed COVID-19 Cases and Tests Performed in MA by City/Town, January 1, 2020 – August 12, 2020

City/Town	Total Case Count	Case Count (Last 14 Days)	Average Daily Incidence Rate per 100,000 (Last 14 days) <sup>1</sup>	Relative Change in Case Counts <sup>2</sup>	Total Tests	Total Tests (Last 14 days)	Total Positive Tests (Last 14 days)	Percent Positivity (Last 14 days)	Change in Percent Positivity <sup>3</sup>
Sherborn	18	<5	<5	Lower	836	175	1	0.57%	No Change
Shirley	178	<5	<5	No Change	3284	197	1	0.51%	No Change
Shrewsbury	360	12	2.2	Lower	8062	1503	15	1.00%	Lower
Shutesbury	<5	0	0	No Change	306	87	0	0%	No Change
Somerset	219	<5	<5	Lower	4530	535	5	0.93%	Lower
Somerville	1054	40	3.7	Higher	27318	4446	51	1.15%	No Change
South Hadley	188	16	6.3	Higher	3072	644	19	2.95%	Higher
Southampton	33	0	0	Lower	1000	208	0	0%	Lower
Southborough	43	0	0	Lower	1947	368	0	0%	Lower
Southbridge	194	8	3.4	Lower	3684	788	12	1.52%	Higher
Southwick	57	<5	<5	No Change	1697	335	1	0.30%	Lower
Spencer	72	7	4.3	Lower	2337	423	10	2.36%	Higher
Springfield	3123	92	4.2	Lower	34907	5142	122	2.37%	Lower
Sterling	124	0	0	Lower	2074	474	1	0.21%	Higher
Stockbridge	15	0	0	No Change	456	62	0	0%	No Change
Stoneham	415	12	3.8	No Change	6082	901	16	1.78%	Lower
Stoughton	628	16	4.1	Higher	6942	972	16	1.65%	Higher



## Count and Rate of Confirmed COVID-19 Cases and Tests Performed in MA by City/Town, January 1, 2020 – August 12, 2020

City/Town	Total Case Count	Case Count (Last 14 Days)	Average Daily Incidence Rate per 100,000 (Last 14 days) <sup>1</sup>	Relative Change in Case Counts <sup>2</sup>	Total Tests	Total Tests (Last 14 days)	Total Positive Tests (Last 14 days)	Percent Positivity (Last 14 days)	Change in Percent Positivity <sup>3</sup>
Stow	28	<5	<5	No Change	1372	292	1	0.34%	Lower
Sturbridge	49	<5	<5	Higher	1562	340	4	1.18%	Lower
Sudbury	208	5	2.0	Higher	4128	835	7	0.84%	Lower
Sunderland	10	<5	<5	No Change	587	115	1	0.87%	Lower
Sutton	59	6	4.8	Higher	1609	285	6	2.11%	Higher
Swampscott	146	<5	<5	Lower	3725	525	7	1.33%	Lower
Swansea	150	5	2.2	Lower	3287	455	7	1.54%	Higher
Taunton	1033	26	3.2	Higher	14232	2391	60	2.51%	Lower
Templeton	124	0	0	No Change	1993	292	0	0%	No Change
Tewksbury	614	13	3.0	Higher	9327	1622	14	0.86%	Higher
Tisbury	12	<5	<5	No Change	2711	437	1	0.23%	No Change
Tolland	<5	0	0	No Change	31	4	0	0%	No Change
Topsfield	121	5	6.1	Higher	1806	351	5	1.42%	Higher
Townsend	38	<5	<5	Higher	1611	256	2	0.78%	Higher
Truro	11	<5	<5	No Change	412	56	1	1.79%	Lower
Tyngsborough	105	6	3.6	Higher	2508	403	6	1.49%	Higher
Tyringham	<5	0	0	No Change	48	8	0	0%	No Change



## Count and Rate of Confirmed COVID-19 Cases and Tests Performed in MA by City/Town, January 1, 2020 – August 12, 2020

City/Town	Total Case Count	Case Count (Last 14 Days)	Average Daily Incidence Rate per 100,000 (Last 14 days) <sup>1</sup>	Relative Change in Case Counts <sup>2</sup>	Total Tests	Total Tests (Last 14 days)	Total Positive Tests (Last 14 days)	Percent Positivity (Last 14 days)	Change in Percent Positivity <sup>3</sup>
Upton	28	<5	<5	No Change	1170	225	2	0.89%	Higher
Uxbridge	84	<5	<5	Higher	2552	492	4	0.81%	No Change
Wakefield	338	11	2.9	Higher	7099	1097	11	1.00%	No Change
Wales	5	0	0	Lower	254	61	0	0%	Lower
Walpole	250	6	1.7	Higher	5610	802	6	0.75%	Higher
Waltham	1272	13	1.4	Higher	14793	2370	18	0.76%	Lower
Ware	37	0	0	Lower	1787	343	2	0.58%	Lower
Wareham	225	<5	<5	No Change	4438	492	4	0.81%	Lower
Warren	26	0	0	Lower	752	141	0	0%	Lower
Warwick	0	0	0	No Change	123	22	0	0%	No Change
Washington	<5	0	0	No Change	67	13	0	0%	No Change
Watertown	406	6	1.3	Higher	7812	1331	9	0.68%	Lower
Wayland	113	0	0	Lower	3065	536	3	0.56%	Lower
Webster	278	7	2.9	Higher	4950	786	9	1.15%	Higher
Wellesley	259	7	1.7	Lower	5656	1096	8	0.73%	No Change
Wellfleet	6	<5	<5	Higher	631	178	1	0.56%	Higher
Wendell	0	0	0	No Change	167	33	0	0%	No Change



## Count and Rate of Confirmed COVID-19 Cases and Tests Performed in MA by City/Town, January 1, 2020 – August 12, 2020

City/Town	Total Case Count	Case Count (Last 14 Days)	Average Daily Incidence Rate per 100,000 (Last 14 days) <sup>1</sup>	Relative Change in Case Counts <sup>2</sup>	Total Tests	Total Tests (Last 14 days)	Total Positive Tests (Last 14 days)	Percent Positivity (Last 14 days)	Change in Percent Positivity <sup>3</sup>
Wenham	21	<5	<5	Higher	748	170	1	0.59%	Lower
West Boylston	61	<5	<5	Lower	1721	268	4	1.49%	Lower
West									
Bridgewater	146	<5	<5	No Change	1993	363	3	0.83%	Higher
West Brookfield	25	0	0	No Change	1147	200	0	0%	No Change
West Newbury	14	0	0	Lower	766	139	2	1.44%	Lower
West Springfield	416	13	3.2	Lower	5924	851	14	1.65%	Lower
West									
Stockbridge	5	0	0	No Change	245	50	0	0%	No Change
West Tisbury	12	<5	<5	Higher	964	167	2	1.20%	Higher
Westborough	357	10	3.8	Higher	4364	745	11	1.48%	Higher
Westfield	499	17	2.9	Lower	8066	1340	18	1.34%	Lower
Westford	162	12	3.7	No Change	4767	904	13	1.44%	Lower
Westhampton	5	0	0	No Change	202	39	0	0%	No Change
Westminster	34	0	0	No Change	1567	267	0	0%	No Change
Weston	120	<5	<5	No Change	3043	547	3	0.55%	Lower
Westport	107	5	2.1	No Change	3135	537	7	1.30%	Lower



## Count and Rate of Confirmed COVID-19 Cases and Tests Performed in MA by City/Town, January 1, 2020 – August 12, 2020

City/Town	Total Case Count	Case Count (Last 14 Days)	Average Daily Incidence Rate per 100,000 (Last 14 days) <sup>1</sup>	Relative Change in Case Counts <sup>2</sup>	Total Tests	Total Tests (Last 14 days)	Total Positive Tests (Last 14 days)	Percent Positivity (Last 14 days)	Change in Percent Positivity <sup>3</sup>
Westwood	141	6	2.9	No Change	3392	578	6	1.04%	Lower
Weymouth	773	20	2.5	Lower	12135	1551	20	1.29%	Lower
Whately	7	0	0	Lower	138	35	0	0%	Lower
Whitman	200	<5	<5	No Change	2892	366	4	1.09%	No Change
Wilbraham	238	7	3.4	Higher	2998	544	7	1.29%	Higher
Williamsburg	14	<5	<5	No Change	793	157	2	1.27%	Lower
Williamstown	83	0	0	No Change	1645	222	0	0%	No Change
Wilmington	347	5	1.5	Higher	4801	609	6	0.99%	Higher
Winchendon	91	<5	<5	Lower	2264	333	3	0.90%	Higher
Winchester	124	<5	<5	No Change	5508	993	3	0.30%	Higher
Windsor	0	0	0	No Change	126	19	0	0%	No Change
Winthrop	335	20	7.6	Higher	5356	794	27	3.40%	Lower
Woburn	682	17	2.9	Lower	9725	1415	19	1.34%	Lower
Worcester	5623	136	5.1	Lower	61857	9246	183	1.98%	Lower
Worthington	0	0	0	No Change	210	47	0	0%	No Change
Wrentham	219	9	5.7	Lower	3332	554	10	1.81%	Lower
Yarmouth	124	<5	<5	Lower	4946	598	5	0.84%	No Change



## Count and Rate of Confirmed COVID-19 Cases and Tests Performed in MA by City/Town, January 1, 2020 – August 12, 2020

City/Town	Total Case Count	Case Count (Last 14 Days)	Average Daily Incidence Rate per 100,000 (Last 14 days) <sup>1</sup>	Relative Change in Case Counts <sup>2</sup>	Total Tests	Total Tests (Last 14 days)	Total Positive Tests (Last 14 days)	Percent Positivity (Last 14 days)	Change in Percent Positivity <sup>3</sup>
Unknown⁴	306	65	*	*	59423	7948	66	*	*
State	113198	3913	4.01	Higher	1781548	274434	4794	1.75%	No Change

<sup>&</sup>lt;sup>4</sup>Address information for these cases is currently being obtained.



## Count and Rate of Confirmed COVID-19 Cases and Tests Performed in MA by County, January 1, 2020 – August 12, 2020

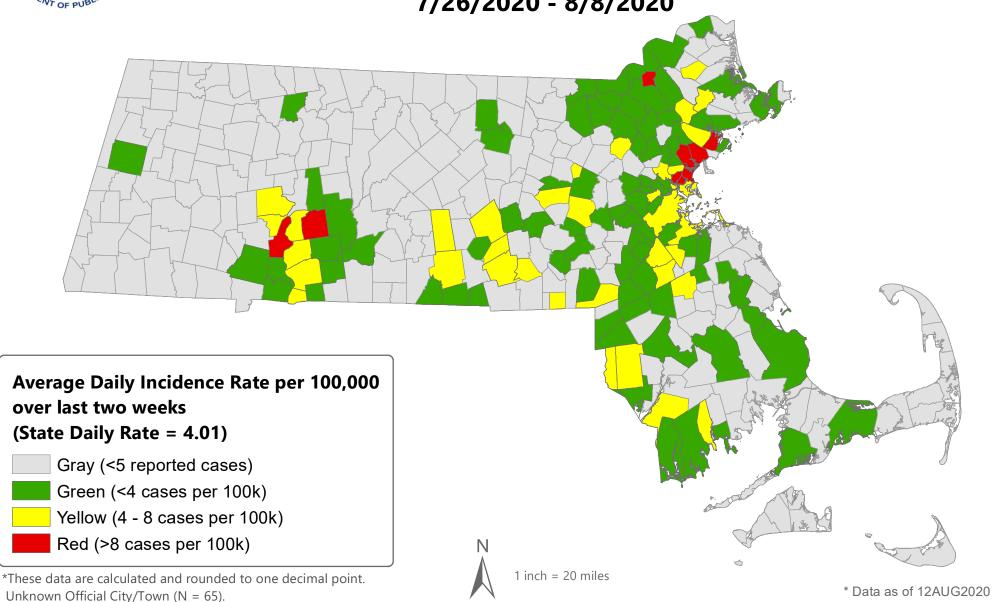
County	Total Case Count	Case Count (Last 14 Days)	Average Daily Incidence Rate per 100,000 (Last 14 days)	Relative Change in Case Counts <sup>1</sup>	Total Tests	Total Tests (Last 14 days)	Total Positive Tests (Last 14 days)	Percent Positivity (Last 14 days)	Change in Percent Positivity <sup>2</sup>
Barnstable County	1570	42	1.38	Lower	47741	7099	47	0.66%	Lower
Berkshire County	626	20	1.12	Lower	26270	4385	24	0.55%	Lower
<b>Bristol County</b>	8759	331	4.15	Higher	128370	18001	409	2.27%	Lower
Dukes and Nantucket Counties	82	6	1.49	Higher	11154	1882	8	0.43%	Higher
Essex County	17074	750	6.72	Higher	214222	32582	891	2.73%	Higher
Franklin County	372	12	1.19	Lower	14219	2604	13	0.50%	Lower
Hampden County	7367	278	4.18	Lower	104248	17564	350	1.99%	Lower
Hampshire County	1070	73	3.18	Higher	31551	6342	89	1.40%	Lower
Middlesex County	24207	659	2.89	Higher	420696	66536	810	1.22%	No Change
Norfolk County	9179	281	2.82	Lower	159673	25332	339	1.34%	Lower
Plymouth County	8760	192	2.62	Higher	117134	14786	279	1.89%	No Change
Suffolk County	20899	860	7.56	Higher	240992	37092	1027	2.77%	No Change
Worcester County	12927	344	2.93	Lower	205854	32281	442	1.37%	Lower
Unknown <sup>3</sup>	306	65	*	*	59424	7948	66	*	*
State	113198	3913	4.01	Higher	1781548	274434	4794	1.75%	No Change

Data are current as of 10am on 8/12/2020; **For populations <50,000**, <5 cases are reported as such or suppressed for confidentiality purposes. ¹Number of new cases occurring over the current two-week period (7/26/2020 - 8/8/2020) compared to the previous two-week period (7/19/2020 – 8/1/2020). **Higher**=number of new cases in the current two-week period higher than the number of new cases during the last two-week period. **Lower**=number of new cases in the current two-week period lower than number of new cases during the last two-week period. **No change**=number of new cases in current two-week period is equal to the number of new cases during the last two-week period. ²Change in percent positivity compared to the previous week's (8/5/2020) report. **No Change**= <0.10% difference in the percent positivity. ³Address information for these cases is currently being obtained. DPH calculates rates per 100,000 population using denominators estimated by the University of Massachusetts Donahue Institute using a modified Hamilton-Perry model (Strate S, et al. Small Area Population Estimates for 2011 through 2020, report,Oct 2016.) **Please note**: Data for these tables are based on information available in the DPH surveillance database at a single point in time. Case counts for specific cities and towns change throughout the day as data cleaning occurs (removal of duplicate reports within the system) and new demographic information (assigning cases to their city or town of residence) is obtained.



Average Daily Incidence Rate\* (per 100,000, PCR only) for COVID-19 in MA by City/Town Over Last Two Weeks

7/26/2020 - 8/8/2020

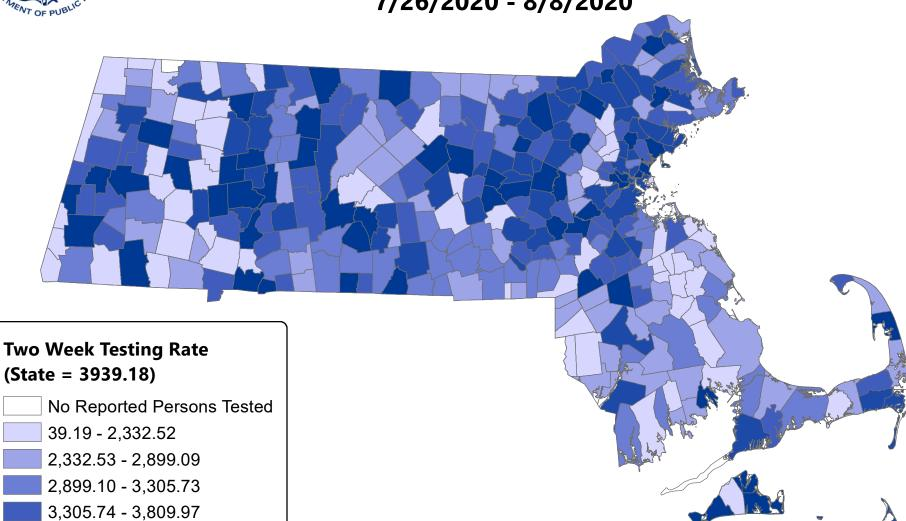


Unknown Official City/Town (N = 65).

Cases are excluded when City/Town is unknown.

Bureau of Infectious Disease and Laboratory Sciences

## Testing Rate (per 100,000, PCR only) for COVID-19 in MA by City/Town Over Last Two Weeks 7/26/2020 - 8/8/2020



4,413.59 - 871,987.97

3,809.98 - 4,413.58

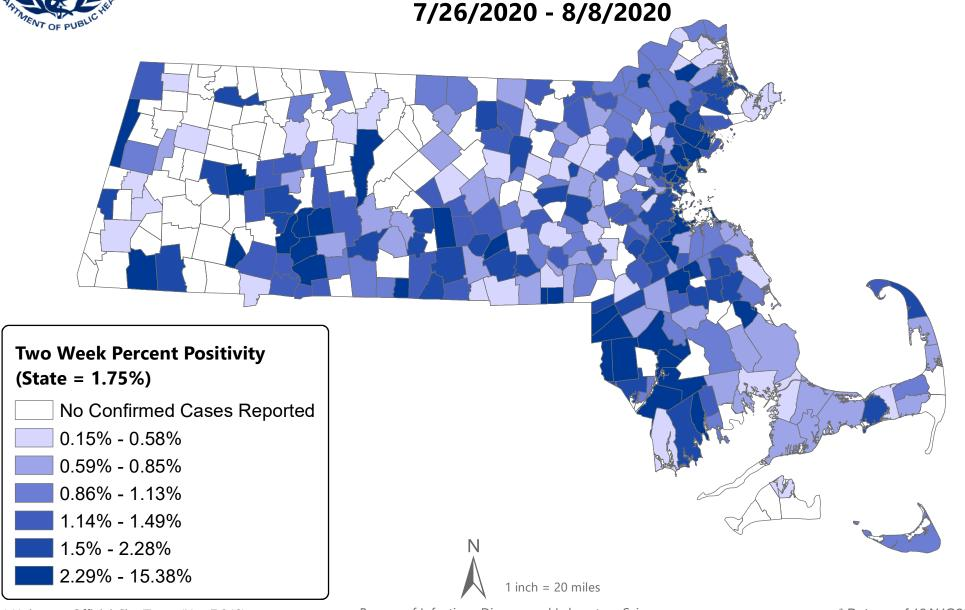
Bureau of Infectious Disease and Laboratory Sciences

1 inch = 20 miles

\* Data as of 12AUG2020 and are subject to change.

<sup>\*</sup> Unknown Official City/Town (N = 7,948) Cases are excluded when City/Town is unknown.

Percent Positivity (PCR only) among Tests Performed for COVID-19 in MA by City/Town Over Last Two Weeks



<sup>\*</sup> Unknown Official City/Town (N = 7,948) Cases are excluded when City/Town is unknown.

Bureau of Infectious Disease and Laboratory Sciences

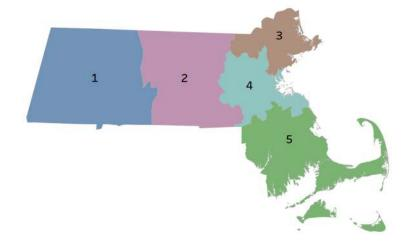
\* Data as of 12AUG2020 and are subject to change.



# Rate (per 100,000) of New Confirmed COVID-19 Cases in Past 7 Days by Emergency Medical Services (EMS) Region

#### 7 Day Total of New Cases Through August 5, 2020

<b>EMS Region</b>	New Cases Per 100,000
1	16
2	14
3	31
4	24
5	20



#### Notes

- (1) Massachusetts is divided into five geographical EMS regions. For more information, please see https://www.mass.gov/service-details/ems-regions-in-massachusetts.
- (2) Cases per 100,000 for each EMS region are calculated as the number of new cases within a region divided by that region's population multiplied by 100,000.
- (3) Data source: MAVEN and Umass Donahue Institute Population Estimates.
- (4) Congregate care testing surveillance guidance requires facilities to take different action if their regional transmission is above or below 40 new cases per 100,000 residents.



## Massachusetts Residents Quarantined due to COVID-19

Data are accurate as of 8/11/2020 at 5p.m.

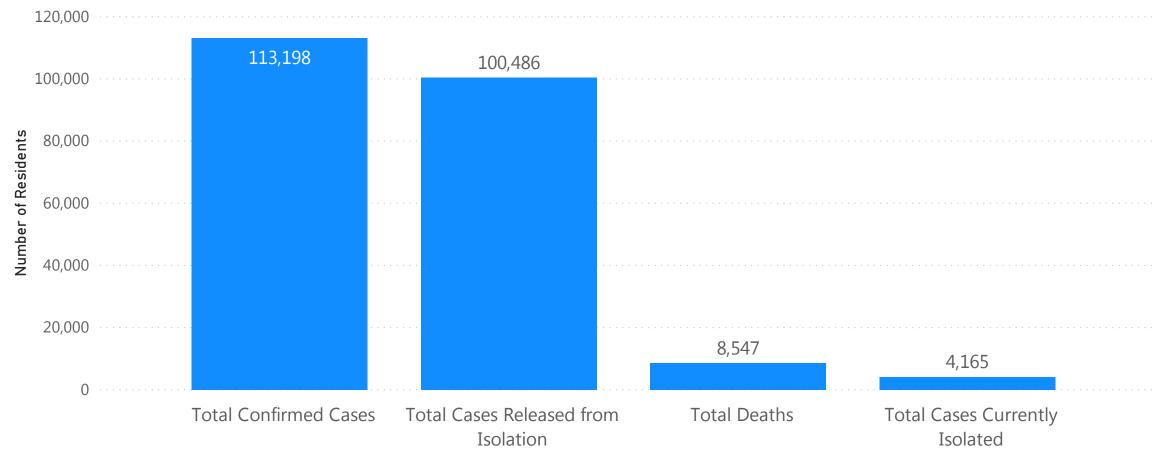
Massachusetts Residents Subject to COVID-19 Quarantine by Current Status as of August 12, 2020	Number of Residents ▼
Total of Individuals who have Completed Monitoring (no longer in Quarantine)	74,610
Total of Individuals Currently Undergoing Monitoring/Under Quarantine	2,773
<b>Total of Individuals Subject to Quarantine</b>	77,383

Learn more about <u>quarantine or self monitoring</u>.



## Massachusetts Residents Isolated due to COVID-19

#### Status of all Confirmed COVID-19 Cases as of August 12, 2020



NOTE: Individuals who had a confirmed case of COVID-19 and are no longer in isolation are considered for purposes of this report to be recovered. As part of this definition, DPH is counting people as released from isolation after 21 days of illness or 21 days past the date of their test in all settings including nursing homes and state facilities.

## MA Contact Tracing: Total Cases and Contacts and Percentage Outreach Completed

Cases Identified for Outreach:

91,600

Apr. 10, 2020 – Aug. 8, 2020

Local Health Departments:

62,488

Cases Identified for Outreach

Cases Identified for Outreach

Cases Identified for Outreach

Contacts Identified for Outreach:

58,385

Apr. 10, 2020 – Aug. 8, 2020

Local Health Departments:

35,155

Contacts Identified for Outreach

Contacts Identified for Outreach

Case Outreach Completed:
92.0%

Apr. 10, 2020 – Aug. 8, 2020

Local Health Departments:
96%
Cases with Outreach Completed

Cases with Outreach Completed

Cases with Outreach Completed

Contact Outreach Completed: 78.4%  Apr. 10, 2020 – Aug. 8, 2020		
Local Health Departments: 71.0%  Contacts with Outreach Completed	Community Tracing Collaborative:  90.0%  Contacts with Outreach Completed	

 Total Workforce (Aug. 10, 2020)
 2,118

 Local Health + MDPH
 1,527

 CTC
 591

Combined case investigation, contact tracing, and monitoring workforce

<u>Note</u>: The COVID-19 Community Tracing Collaborative (CTC) began operation on April 10, 2020. Data in this dashboard reflects the combined contact tracing of Local Health Departments, Massachusetts Department of Public Health (MDPH) and the CTC since that date. Prior to April 10, 2020, all COVID-19 contact tracing in Massachusetts was conducted by Local Health Departments.

## **MA Contact Tracing: Case and Contact Outreach Outcomes**



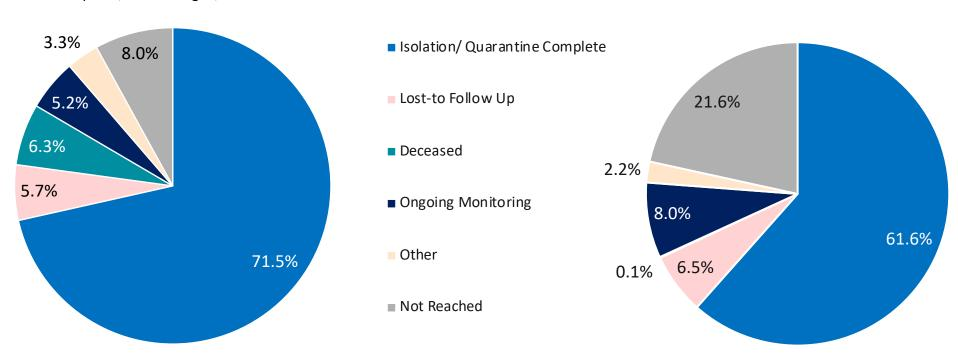
Contact Outreach Completed: **78.4% of 58,385**Apr. 10, 2020 – Aug. 8, 2020

#### **Case Outreach Outcomes**

Apr. 10, 2020 - Aug. 8, 2020

#### **Contact Outreach Outcomes**

Apr. 10, 2020- Aug. 8, 2020

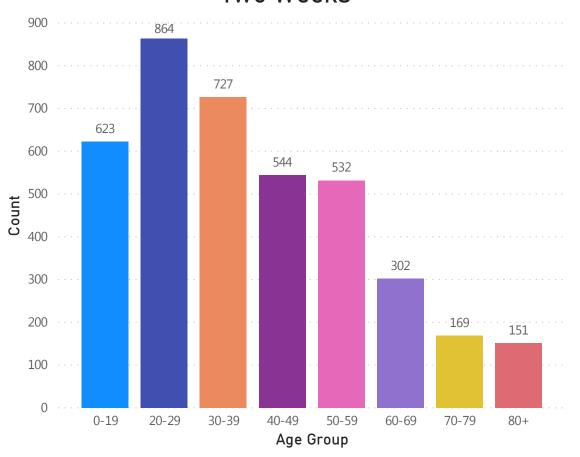




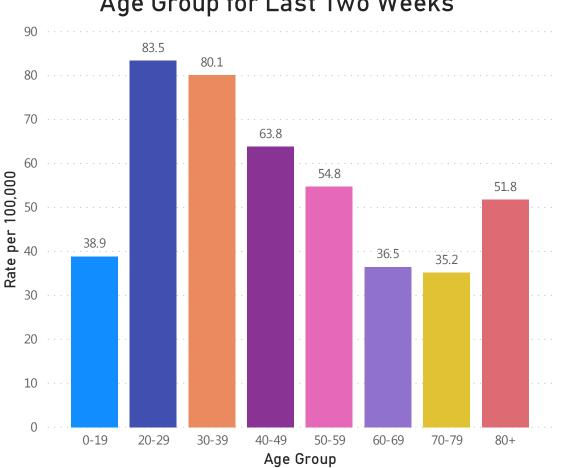
## Cases and Case Rate by Age Group for Last Two Weeks

This data covers 7/26/2020 to 8/8/2020

## Total COVID-19 Cases by Age Group for Last Two Weeks



## Rate (per 100,000) of Total COVID-19 Cases by Age Group for Last Two Weeks



Average age of Total COVID-19 Cases

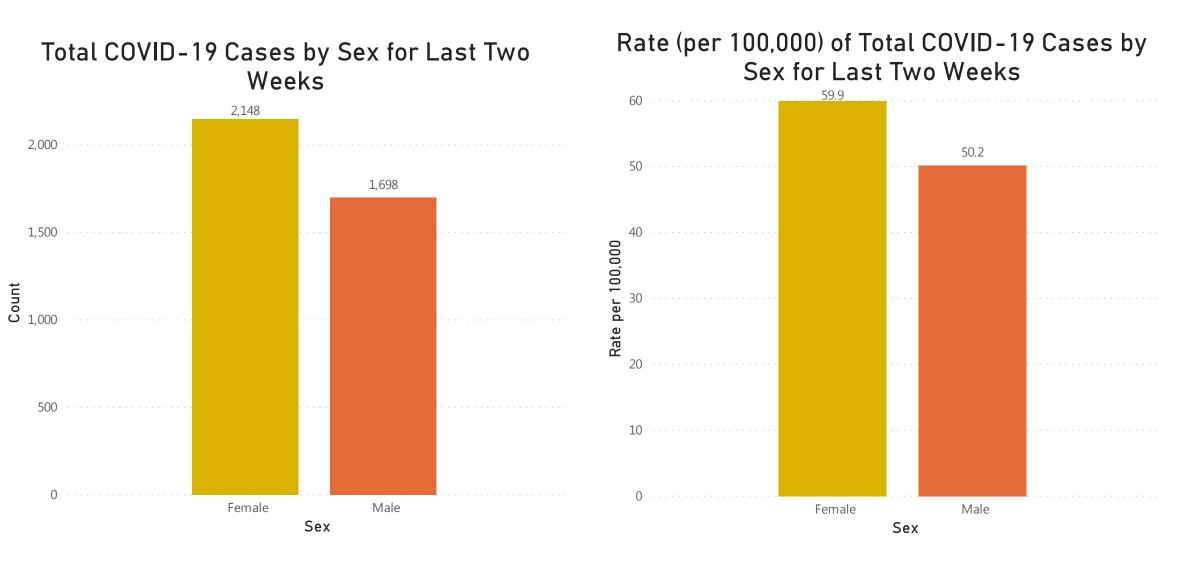
Data Sources: COVID-19 Data provided by the Bureau of Infectious Disease and Laboratory Sciences, Population Estimates 2011-2018: Small Area Population Estimates 2011-2020, version 2018; Tables and Figures created by the Office of Population Health.

Note: all data are current as of 10:00am on the date at the top of the page. Includes both probable and confirmed cases.



## Cases and Case Rate by Sex for Last Two Weeks

This data covers 7/26/2020 to 8/8/2020



Data Sources: COVID-19 Data provided by the Bureau of Infectious Disease and Laboratory Sciences, Population Estimates 2011-2018: Small Area Population Estimates 2011-2020, version 2018; Tables and Figures created by the Office of Population Health.

Note: all data are current as of 10:00am on the date at the top of the page. Includes both probable and confirmed cases.

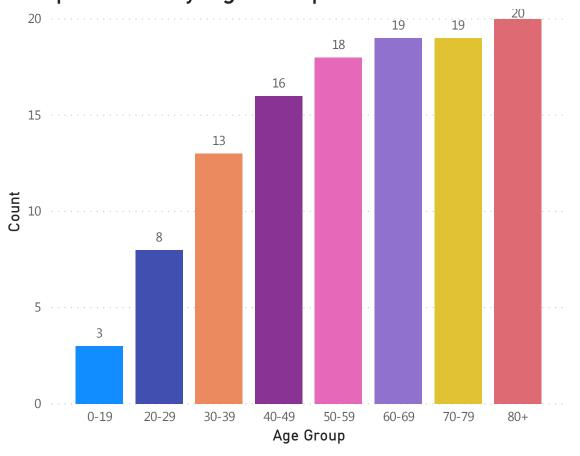


## Hospitalizations & Hospitalization Rate by Age Group

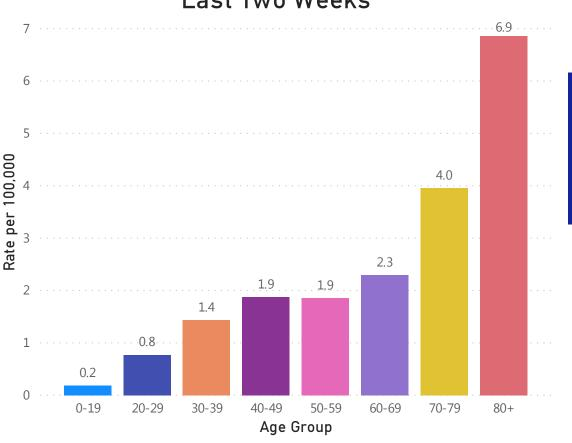
for Last Two Weeks

This data covers 7/26/2020 to 8/8/2020

#### Total COVID-19 Cases Reported as Hospitalized\* by Age Group for Last Two Weeks



#### Rate (per 100,000) of Total COVID-19 Cases Reported as Hospitalized\* by Age Group for Last Two Weeks



Average Age of Total Cases Reported as Hospitalized\*

Data Sources: COVID-19 Data provided by the Bureau of Infectious Disease and Laboratory Sciences; Population Estimates 2011-2018: Small Area Population Estimates 2011-2020, version 2018; Tables and Figures created by the Office of Population Health.

Notes: all data are current as of 10:00am on the date at the top of the page; \*Hospitalization refers to status at any point in time, not necessarily the current status of the patient, demographic data on hospitalized patients collected retrospectively; analysis does not include all hospitalized patients and may not add up to data totals from hospital surveys. Includes both probable and confirmed cases.



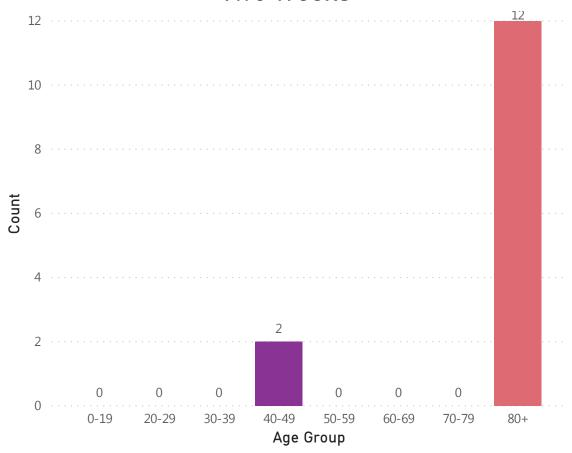
#### Massachusetts Department of Public Health COVID-19 Dashboard -Wednesday, August 12, 2020

### Deaths and Death Rate by Age Group for Last Two

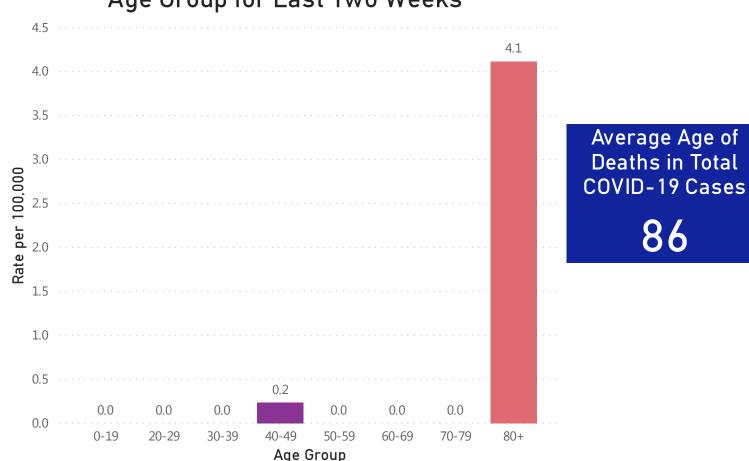
Weeks

This data covers 7/26/2020 to 8/8/2020





### Rate (per 100,000) of Total COVID-19 Deaths by Age Group for Last Two Weeks



Data Sources: COVID-19 Data provided by the Bureau of Infectious Disease and Laboratory Sciences and the Registry of Vital Records and Statistics; Population Estimates 2011-2018; Small Area Population Estimates 2011-2020, version 2018; Tables and Figures created by the Office of Population Health.

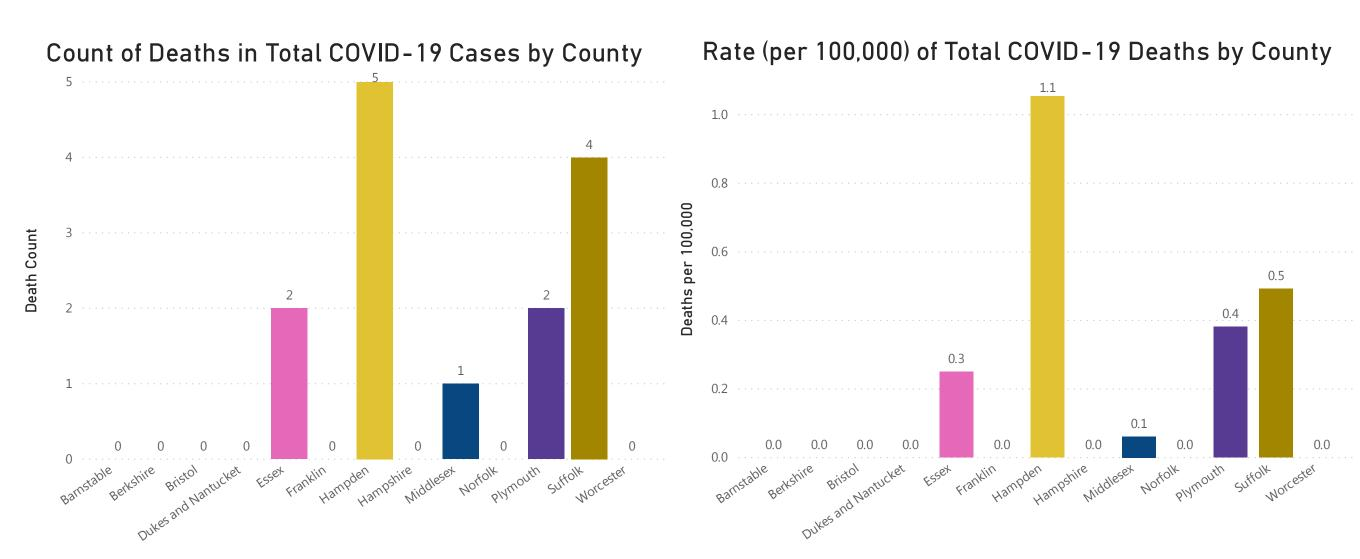
Note: all data are current as of 10:00am on the date at the top of the page. Includes both probable and confirmed cases.



#### Massachusetts Department of Public Health COVID-19 Dashboard -Wednesday, August 12, 2020

### **Deaths and Death Rate by County for Last Two Weeks**

This data covers 7/26/2020 to 8/8/2020



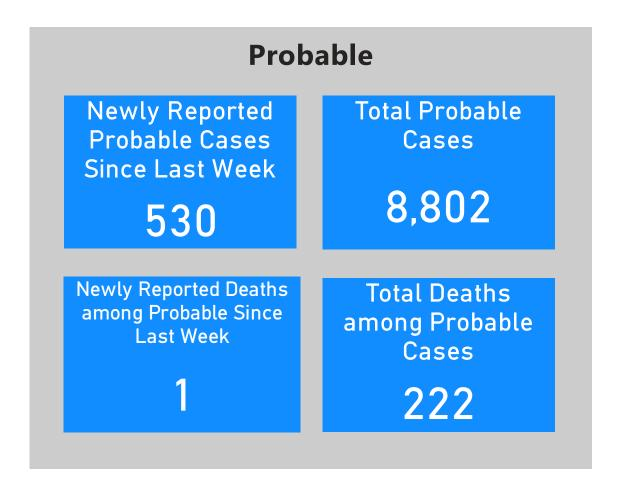
Data Sources: COVID-19 Data provided by the Bureau of Infectious Disease and Laboratory Sciences; County Population Estimates 2011-2018: Small Area Population Estimates 2011-2020, version 2018, Massachusetts Department of Public Health, Bureau of Environmental Health; Tables and Figures created by the Office of Population Health.

Note: all data are current as of 10:00am on the date at the top of the page. Includes both probable and confirmed cases.



#### Massachusetts Department of Public Health COVID-19 Dashboard - Wednesday, August 12, 2020

#### **Probable Case Information**



Patients with a positive serology/antibody test and either COVID-like symptoms or likely exposure to COVID-19 are counted as probable cases. Patients who did not have a laboratory test but whose death certificate listed COVID-19 as a cause of death are counted as probable deaths. Patients who did not have a laboratory test but had COVID-like symptoms and were likely exposed to COVID-19 are counted as probable cases. Probable cases are included in all counts from March 1 onward.

For more information on the Probable case definition, see <a href="https://cdn.ymaws.com/www.cste.org/resource/resmgr/2020ps/Interim-20-ID-01">https://cdn.ymaws.com/www.cste.org/resource/resmgr/2020ps/Interim-20-ID-01</a> COVID-19.pdf

Data Sources: COVID-19 Data provided by the Bureau of Infectious Disease and Laboratory Sciences, and the Registry of Vital Records and Statistics; Tables and Figures created by the Office of Population Health. Note: all data are current as of 10:00am.

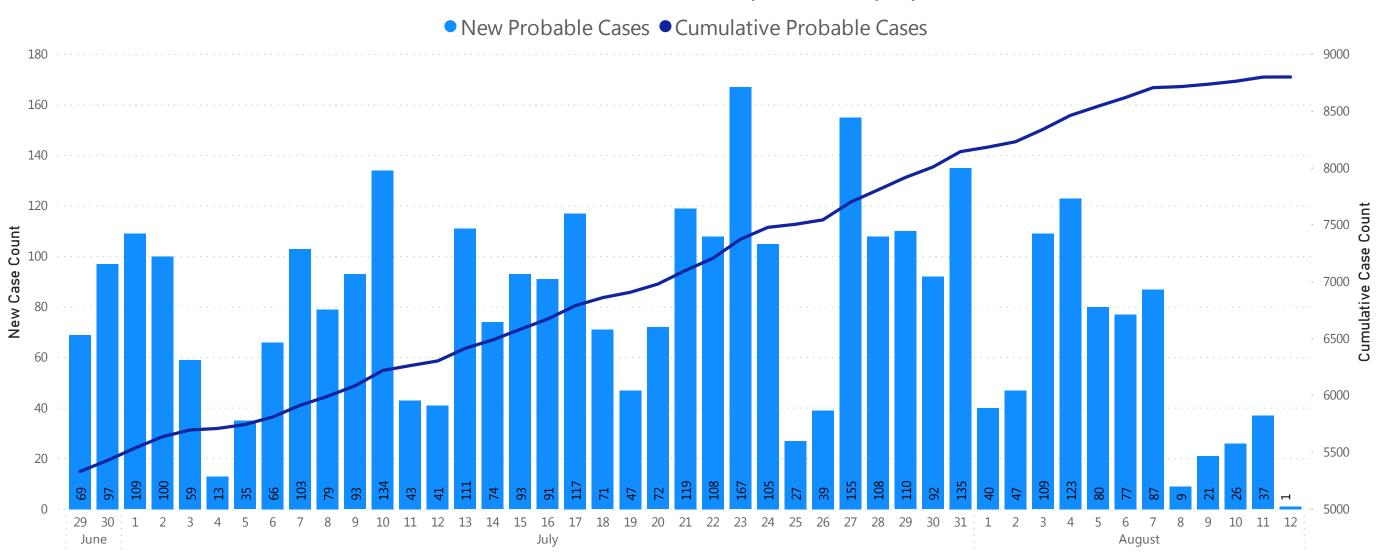
39



#### Massachusetts Department of Public Health COVID-19 Dashboard -Wednesday, August 12, 2020

### **Daily and Cumulative Probable Cases**

Probable COVID-19 Cases To Date by Date of Symptom Onset



Data Sources: COVID-19 Data provided by the Bureau of Infectious Disease and Laboratory Sciences; Tables and Figures created by the Office of Population Health.

Note: all data are current as of 10:00am on the date at the top of the page; Data previously shown according to date report received; data now presented according to date the individual was tested. Due to lag in reporting by laboratories, counts for most recent dates are likely to be incomplete.



## Massachusetts Department of Public Health COVID-19 Dashboard - Wednesday, August 12, 2020 COVID Cases and Facility-Reported Deaths in Long Term Care Facilities (1/8) Cumulative data collected as of 8/11/2020

Facility	County	Total licensed	Number of	COVID-19 Deaths**	Facility	County	Total licensed	Number of	COVID- 19
<b>A</b>		beds	Cases*		_		beds	Cases*	Deaths**
16 ACRES HEALTHCARE CENTER	HAMPDEN	120	> 30	16	BEAR MOUNTAIN AT SUDBURY	MIDDLESEX	142	> 30	13
ABERJONA NURSING CENTER INC	MIDDLESEX	123	> 30	6	BEAR MOUNTAIN AT WEST SPRINGFIELD	HAMPDEN	168	> 30	16
ACADEMY MANOR	ESSEX	174	> 30	22	BEAR MOUNTAIN AT WORCESTER	WORCESTER	173	> 30	13
ADVINIA CARE AT PROVINCETOWN	BARNSTABLE	41	1-10	0	BEAUMONT AT UNIVERSITY CAMPUS	WORCESTER	164	> 30	33
ADVINIA CARE AT WILMINGTON	MIDDLESEX	142	> 30	31	BEAUMONT REHAB & SKILLED NURSING CTR - NATICK	MIDDLESEX	53	> 30	10
ADVOCATE HEALTHCARE OF EAST BOSTON LLC	SUFFOLK	190	> 30	17	BEAUMONT REHAB & SKILLED NURSING CTR - NORTHBORO	WORCESTER	96	> 30	32
AGAWAM HEALTHCARE	HAMPDEN	176	> 30	27	BEAUMONT REHAB & SKILLED NURSING CTR - NORTHBRIDGE	WORCESTER	154	> 30	37
ALDEN COURT NURSING CARE & REHABILITATION CENTER	BRISTOL	142	11-30	1-4	BEAUMONT REHAB & SKILLED NURSING CTR - WESTBORO	WORCESTER	152	> 30	31
ALLIANCE HEALTH AT ABBOTT	ESSEX	55	11-30	1-4	BEAVEN KELLY HOME	HAMPDEN	57	0	0
ALLIANCE HEALTH AT BALDWINVILLE	WORCESTER	94	> 30	15	BELMONT MANOR NURSING HOME IN	MIDDLESEX	156	> 30	56
ALLIANCE HEALTH AT BRAINTREE	NORFOLK	101	> 30	23	BELVIDERE HEALTHCARE CENTER	MIDDLESEX	115	> 30	12
ALLIANCE HEALTH AT DEVEREUX	ESSEX	64	> 30	18	BENCHMARK SNR LIVING AT THE COMMONS IN LINCOLN SNF	MIDDLESEX	32	11-30	0
ALLIANCE HEALTH AT MARIE ESTHER	MIDDLESEX	78	1-10	0	BENJAMIN HEALTHCARE CENTER	SUFFOLK	205	> 30	20
ALLIANCE HEALTH AT MARINA BAY	NORFOLK	167	> 30	31	BERKELEY RETIREMENT HOMETHE	ESSEX	44	0	0
ALLIANCE HEALTH AT ROSEWOOD	ESSEX	135	> 30	23	BERKSHIRE PLACE	BERKSHIRE	54	0	0
ALLIANCE HEALTH AT WEST ACRES	PLYMOUTH	130	> 30	37	BERKSHIRE REHABILITATION & SKILLED CARE CENTER	BERKSHIRE	57	1-10	0
ANN'S REST HOME	SUFFOLK	13	0	0	BETHANY SKILLED NURSING FACILITY	MIDDLESEX	169	> 30	19
APPLE VALLEY CENTER	MIDDLESEX	123	> 30	1-4	BLAIRE HOUSE OF MILFORD	WORCESTER	73	> 30	17
APPLEWOOD-A HOME FOR ELDERS	WORCESTER	32	0	0	BLAIRE HOUSE OF TEWKSBURY	MIDDLESEX	131	> 30	23
ARMENIAN NURSING & REHABILITATION CENTER	SUFFOLK	83	> 30	30	BLAIRE HOUSE OF WORCESTER	WORCESTER	75	> 30	27
ARNOLD HOUSE INC	MIDDLESEX	22	11-30	0	BLUE HILLS HEALTH AND REHABILITATION CENTER	NORFOLK	92	> 30	15
ATTLEBORO HEALTHCARE	BRISTOL	120	> 30	15	BLUEBERRY HILL REHABILITATION AND HEALTHCARE CTR	ESSEX	132	> 30	24
BAKER-KATZ SKILLED NURSING AND REHABILITATION CTR	ESSEX	77	> 30	14	BOSTON HOME INC (THE)	SUFFOLK	96	> 30	1-4
BAYPATH AT DUXBURY NURSING & REHABILITATION CTR	PLYMOUTH	120	> 30	12	BOSTONIAN NURSING CARE & REHABILITATION CTR THE	SUFFOLK	121	11-30	10
BAYPOINTE REHAB CENTER	PLYMOUTH	169	> 30	42	BOURNE MANOR EXTENDED CARE FACILITY	BARNSTABLE	142	1-10	0
BEAR HILL HEALTHCARE AND REHABILITATION CENTER	MIDDLESEX	169	> 30	27	BRAINTREE MANOR HEALTHCARE	NORFOLK	177	> 30	14
BEAR MOUNTAIN AT ANDOVER	ESSEX	135	> 30	13	BRANDON WOODS OF DARTMOUTH	BRISTOL	118	> 30	22
BEAR MOUNTAIN AT READING	MIDDLESEX	123	> 30	32	BRANDON WOODS OF NEW BEDFORD	BRISTOL	135	> 30	7

\*Staff and residents; \*\*Cumulative COVID-19 deaths –includes residents only. PLEASE NOTE: This list includes nursing homes, rest homes, and skilled nursing facilities; reported COVID-19 cases to date represent both staff and residents. The number of cases for a facility relies on the amount of testing conducted; facilities not included on this list may have COVID-19 cases that have not yet been identified. As of May 25th 344 nursing homes reported that at least 90% of staff and 90% of residents had been tested. ALSO: Data on deaths is self-reported by each facility. In accordance with long-term care regulations, nursing homes and rest homes must report deaths due to any cause in any resident, either confirmed COVID-19 positive, or suspected to have COVID-19, even if the individual was never tested. When the number of deaths is between 1-4 residents, the number is suppressed and reported as 1-4, to protect possible resident identification. The Department of Public Health performs routine data quality reviews of the data it receives. This includes removing duplicate results and updating counts if needed. Also, occasional negative tests from nursing home residents result after being reported first as presumptive and are removed. As a result of this, the total of self-reported deaths may decrease to ensure accuracy. Sources: MAVEN for confirmed cases; Individual facilities reported resident deaths to DPH Bureau of Health Care Safety and Quality's Health Care Facility Reporting System

41



### Massachusetts Department of Public Health COVID-19 Dashboard - Wednesday, August 12, 2020 COVID Cases and Facility-Reported Deaths in Long Term Care Facilities (2/8) Cumulative data collected as of 8/11/2020

Facility	County	Total licensed beds	Number of Cases*	COVID-19 Deaths**	Facility	County	Total licensed beds	Number of Cases*	COVID- 19 Deaths**
BRENTWOOD REHABILITATION AND HEALTHCARE CTR (THE)	ESSEX	159	> 30	25	CARE ONE AT NEW BEDFORD	BRISTOL	154	> 30	31
BRIARWOOD REHABILITATION & HEALTHCARE CENTER	NORFOLK	120	> 30	31	CARE ONE AT NEWTON	MIDDLESEX	202	> 30	32
BRIDGEWATER NURSING HOME	PLYMOUTH	43	0	0	CARE ONE AT NORTHAMPTON	HAMPSHIRE	125	> 30	22
BRIGHAM HEALTH AND REHABILITATION CENTER	ESSEX	64	1-10	0	CARE ONE AT PEABODY	ESSEX	150	> 30	27
BRIGHTON HOUSE REHABILITATION & NURSING CENTER	SUFFOLK	78	> 30	18	CARE ONE AT RANDOLPH	NORFOLK	168	> 30	41
BROCKTON HEALTH CENTER	PLYMOUTH	123	> 30	21	CARE ONE AT REDSTONE	HAMPDEN	254	> 30	15
BROOK HAVEN ASSISTED LIVING LLC	WORCESTER	34	0	0	CARE ONE AT WEYMOUTH	NORFOLK	154	> 30	28
BROOKHAVEN AT LEXINGTON	MIDDLESEX	49	11-30	1-4	CARE ONE AT WILMINGTON	MIDDLESEX	132	> 30	33
BROOKHOUSE HOME FOR AGED WOMEN IN S	ESSEX	36	1-10	0	CARLETON-WILLARD VILLAGE RETIREMENT & NURSING CTR	MIDDLESEX	179	> 30	14
BROOKSIDE REHABILITATION AND HEALTHCARE CENTER	WORCESTER	81	0	0	CARLYLE HOUSE	MIDDLESEX	55	> 30	9
BRUSH HILL CARE CENTER	NORFOLK	160	> 30	5	CARVALHO GROVE HEALTH AND REHABILITATION CENTER	BRISTOL	112	> 30	13
BUCKLEY-GREENFIELD HEALTHCARE CENTER	FRANKLIN	120	> 30	23	CASA DE RAMANA REHABILITATION CENTER	MIDDLESEX	124	> 30	7
BURGOYNE REST HOME	SUFFOLK	11	0	0	CATHOLIC MEMORIAL HOME	BRISTOL	300	11-30	0
CALDWELL HOME - EXTENDED CARE	WORCESTER	28	0	0	CEDAR VIEW REHABILITATION AND HEALTHCARE CENTER	ESSEX	106	> 30	25
CAMBRIDGE REHABILITATION & NURSING CENTER	MIDDLESEX	83	> 30	21	CEDARWOOD GARDENS	NORFOLK	82	1-10	1-4
CAMPION HEALTH & WELLNESS INC	MIDDLESEX	70	11-30	0	CENTER FOR EXTENDED CARE AT AMHERST	HAMPSHIRE	134	> 30	24
CAPE HERITAGE REHABILITATION & HEALTH CARE CENTER	BARNSTABLE	123	1-10	0	CHAPIN CENTER	HAMPDEN	160	> 30	23
CAPE REGENCY REHABILITATION & HEALTH CARE CENTER	BARNSTABLE	120	> 30	17	CHARLENE MANOR EXTENDED CARE FACILITY	FRANKLIN	123	11-30	11
CAPE WINDS REST HOME OF HYANNIS	BARNSTABLE	37	0	0	CHARLTON MANOR REST HOME	WORCESTER	32	1-10	0
CAPE WINDS REST HOME OF SANDWICH	BARNSTABLE	20	0	0	CHESTNUT HILL OF EAST LONGMEADOW	HAMPDEN	135	0	0
CARDIGAN NURSING & REHABILITATION CENTER	PLYMOUTH	65	11-30	10	CHESTNUT WOODS REHABILITATION AND HEALTHCARE CTR	ESSEX	88	> 30	19
CARE ONE AT BROOKLINE	NORFOLK	120	> 30	28	CHETWYNDE HEALTHCARE	MIDDLESEX	75	> 30	17
CARE ONE AT CONCORD	MIDDLESEX	135	> 30	26	CHICOPEE REHABILITATION AND NURSING CENTER	HAMPDEN	68	11-30	1-4
CARE ONE AT ESSEX PARK	ESSEX	202	> 30	33	CHILTON HOUSE REST HOME (THE)	PLYMOUTH	36	0	0
CARE ONE AT HOLYOKE	HAMPDEN	164	> 30	20	CHRISTOPHER HOUSE OF WORCESTER	WORCESTER	156	> 30	16
CARE ONE AT LEXINGTON	MIDDLESEX	211	> 30	24	CLIFTON REHABILITATION NURSING CENTER	BRISTOL	142	1-10	0
CARE ONE AT LOWELL	MIDDLESEX	160	> 30	20	COLEMAN HOUSE	WORCESTER	45	> 30	17
CARE ONE AT MILLBURY	WORCESTER	154	> 30	28	COLONY CENTER FOR HEALTH & REHABILITATION	PLYMOUTH	92	> 30	16

\*Staff and residents; \*\*Cumulative COVID-19 deaths –includes residents only. PLEASE NOTE: This list includes nursing homes, rest homes, and skilled nursing facilities; reported COVID-19 cases to date represent both staff and residents. The number of cases for a facility relies on the amount of testing conducted; facilities not included on this list may have COVID-19 cases that have not yet been identified. As of May 25th 344 nursing homes reported that at least 90% of staff and 90% of residents had been tested. ALSO: Data on deaths is self-reported by each facility. In accordance with long-term care regulations, nursing homes and rest homes must report deaths due to any cause in any resident, either confirmed COVID-19 positive, or suspected to have COVID-19, even if the individual was never tested. When the number of deaths is between 1-4 residents, the number is suppressed and reported as 1-4, to protect possible resident identification. The Department of Public Health performs routine data quality reviews of the data it receives. This includes removing duplicate results and updating counts if needed. Also, occasional negative tests from nursing home residents result after being reported first as presumptive and are removed. As a result of this, the total of self-reported deaths may decrease to ensure accuracy. Sources: MAVEN for confirmed cases; Individual facilities reported resident deaths to DPH Bureau of Health Care Safety and Quality's Health Care Facility Reporting System



## Massachusetts Department of Public Health COVID-19 Dashboard - Wednesday, August 12, 2020 COVID Cases and Facility-Reported Deaths in Long Term Care Facilities (3/8) Cumulative data collected as of 8/11/2020

					•	- 2			
Facility	County	Total licensed beds	Number of Cases*	COVID-19 Deaths**	Facility	County	Total licensed beds	Number of Cases*	COVID- 19 Deaths**
<b>A</b>		beas	Cuscs		<b>A</b>		beas	Cases	Deaths
COMMONS RESIDENCE AT ORCHARD COVE	NORFOLK	45	> 30	12	ELIZABETH CATHERINE REST HOME	NORFOLK	26	0	0
CONTINUING CARE AT BROOKSBY VILLAGE	ESSEX	88	1-10	0	ELIZABETH SETON	NORFOLK	84	> 30	17
COPLEY AT STOUGHTON - BAYSTATE CONSOLIDATED	NORFOLK	123	> 30	15	ELLEN RICE REST HOME INC.	HAMPDEN	12	0	0
PROPER					ELLIS NURSING HOME (THE)	NORFOLK	191	> 30	27
COUNTRY CENTER FOR HEALTH & REHABILITATION	ESSEX	111	1-10	0	ELMHURST HEALTHCARE (THE)	MIDDLESEX	45	11-30	1-4
COUNTRY GARDENS HEALTH AND REHABILITATION CENTER	BRISTOL	86	1-10	1-4	EMERSON REHABILITATION & TRANSITIONAL CARE UNIT	MIDDLESEX	20	0	0
COUNTRYSIDE HEALTH CARE OF MILFORD	WORCESTER	109	> 30	9	FAIRHAVEN HEALTHCARE CENTER	MIDDLESEX	169	> 30	25
COURTYARD NURSING CARE CENTER	MIDDLESEX	224	> 30	70	FAIRMOUNT REST HOME INC.	SUFFOLK	32	11-30	0
CRANEVILLE PLACE REHABILITATION & SKILLED CARE CT	BERKSHIRE	89	1-10	0	FAIRVIEW COMMONS NURSING & REHABILITATION CENTER	BERKSHIRE	146	1-10	1-4
CRESCENT MANOR REST HOME INC	WORCESTER	58	1-10	0	FALL RIVER HEALTHCARE	BRISTOL	176	> 30	13
CUSHING MANOR COMM SUPPORT FACILITY	SUFFOLK	36	0	0	FALL RIVER JEWISH HOME INC	BRISTOL	62	1-10	0
DAGGETT-CRANDALL NEWCOMB HOME	BRISTOL	30	0	0	FARREN CARE CENTER	FRANKLIN	122	0	0
DALTON REST HOME	WORCESTER	34	0	0	FITCH HOME INC. (THE)	MIDDLESEX	26	11-30	0
DARTMOUTH MANOR REST HOME	BRISTOL	25	0	0	FITCHBURG HEALTHCARE	WORCESTER	160	> 30	23
DAVENPORT MEMORIAL HOME	MIDDLESEX	18	0	0	FITCHBURG REHABILITATION AND NURSING CENTER	WORCESTER	36	1-10	0
DAY BROOK VILLAGE SENIOR LIVING	HAMPDEN	92	> 30	27	FULLER HOUSE OF STONEHAM REST HOME	MIDDLESEX	13	1-10	0
DEDHAM HEALTHCARE	NORFOLK	145	> 30	18	GARDEN PLACE HEALTHCARE	BRISTOL	133	> 30	14
DEN-MAR HEALTH AND REHABILITATION CENTER	ESSEX	76	> 30	13	GARDNER REHABILITATION AND NURSING CENTER	WORCESTER	124	1-10	0
DEXTER HOUSE HEALTHCARE	MIDDLESEX	130	> 30	20	GERMAN CENTER FOR EXTENDED CARE	SUFFOLK	133	> 30	21
DODGE PARK REST HOME INC.	WORCESTER	60	11-30	1-4	GERMAN HOME THE	ESSEX	31	0	0
DONNA KAY REST HOME	WORCESTER	60	1-10	0	GLEN RIDGE NURSING CARE CENTER	MIDDLESEX	164	> 30	26
DOOLITTLE HOME THE	NORFOLK	32	0	0	GLOUCESTER HEALTHCARE	ESSEX	101	> 30	16
DWYER HOME	NORFOLK	50	11-30	1-4	GOVERNORS CENTER	HAMPDEN	100	> 30	15
D'YOUVILLE CENTER FOR ADVANCE THERAPY	MIDDLESEX	33	1-10	1-4	GREENWOOD NURSING & REHABILITATION CENTER	MIDDLESEX	36	11-30	5
D'YOUVILLE SENIOR CARE	MIDDLESEX	208	> 30	12	GUARDIAN CENTER (THE)	PLYMOUTH	123	> 30	16
EAST LONGMEADOW SKILLED NURSING CENTER	HAMPDEN	119	> 30	24	HALCYON HOUSE	ESSEX	20	1-10	0
EASTPOINTE REHAB CENTER	SUFFOLK	195	> 30	64	HALE HOUSE	SUFFOLK	60	0	0
ELAINE CENTER AT HADLEY	HAMPSHIRE	154	> 30	8	HANCOCK PARK REHABILITATION AND NURSING CENTER	NORFOLK	142	> 30	21
ELIOT CENTER FOR HEALTH & REHABILITATION	MIDDLESEX	114	> 30	9					

\*Staff and residents; \*\*Cumulative COVID-19 deaths –includes residents only. PLEASE NOTE: This list includes nursing homes, rest homes, and skilled nursing facilities; reported COVID-19 cases to date represent both staff and residents. The number of cases for a facility relies on the amount of testing conducted; facilities not included on this list may have COVID-19 cases that have not yet been identified. As of May 25th 344 nursing homes reported that at least 90% of staff and 90% of residents had been tested. ALSO: Data on deaths is self-reported by each facility. In accordance with long-term care regulations, nursing homes and rest homes must report deaths due to any cause in any resident, either confirmed COVID-19 positive, or suspected to have COVID-19, even if the individual was never tested. When the number of deaths is between 1-4 residents, the number is suppressed and reported as 1-4, to protect possible resident identification. The Department of Public Health performs routine data quality reviews of the data it receives. This includes removing duplicate results and updating counts if needed. Also, occasional negative tests from nursing home residents result after being reported first as presumptive and are removed. As a result of this, the total of self-reported deaths may decrease to ensure accuracy. Sources: MAVEN for confirmed cases; Individual facilities reported resident deaths to DPH Bureau of Health Care Safety and Quality's Health Care Facility Reporting System

43



## Massachusetts Department of Public Health COVID-19 Dashboard - Wednesday, August 12, 2020 COVID Cases and Facility-Reported Deaths in Long Term Care Facilities (4/8) Cumulative data collected as of 8/11/2020

***	•	-			-				
Facility	County	Total licensed beds	Number of Cases*	COVID-19 Deaths**	Facility	County	Total licensed beds	Number of Cases*	COVID- 19 Deaths**
HANNAH B G SHAW HOME FOR THE AGED	PLYMOUTH	107	0	0	JOHN ADAMS HEALTHCARE CENTER	NORFOLK	71	1-10	0
HANNAH DUSTON HEALTHCARE CENTER	ESSEX	128	> 30	22	JOHN SCOTT HOUSE NURSING & REHABILITATION CENTER	NORFOLK	138	> 30	26
HARBOR HOUSE NURSING & REHABILITATION CENTER	PLYMOUTH	142	> 30	28	JULIAN J LEVITT FAMILY NURSING & REHABILITATION CENTER	HAMPDEN	200	> 30	66
HATHAWAY MANOR EXTENDED CARE	BRISTOL	142	> 30	27	KATZMAN FAMILY CENTER FOR LIVING	SUFFOLK	120	> 30	55
HATHORNE HILL	ESSEX	120	> 30	7	KEYSTONE CENTER	WORCESTER	106	11-30	7
HAVENWOOD REST HOME	BRISTOL	41	0	0	KIMBALL FARMS NURSING CARE CENTER	BERKSHIRE	74	1-10	0
HEATHWOOD REST HOME	MIDDLESEX	73	> 30	12	KNOLLWOOD NURSING CENTER	WORCESTER	82	11-30	1-4
HELLENIC NURSING & REHABILITATION CENTER	NORFOLK	154	> 30	29	LABELLE'S REST HOME	FRANKLIN	24	0	0
HERITAGE HALL EAST	HAMPDEN	123	> 30	15	LAFAYETTE REHABILITATION & SKILLED NURSING FACILIT	ESSEX	65	> 30	14
HERITAGE HALL NORTH	HAMPDEN	124	> 30	7	LAKEVIEW HOUSE SKLD NRSG AND RESIDENTIAL CARE FAC	ESSEX	91	0	0
HERITAGE HALL SOUTH	HAMPDEN	122	> 30	5	LANESSA EXTENDED CARE	WORCESTER	96	1-10	0
HERITAGE HALL WEST	HAMPDEN	164	> 30	23	LASELL HOUSE	MIDDLESEX	44	0	0
HERMITAGE HEALTHCARE (THE)	WORCESTER	101	> 30	12	LATHROP HOME	HAMPSHIRE	39	0	0
HIGHLANDS THE	WORCESTER	168	> 30	31	LAUREL RIDGE REHAB AND SKILLED CARE CENTER	SUFFOLK	120	> 30	18
HIGHVIEW OF NORTHAMPTON	HAMPSHIRE	120	> 30	14	LEDGEWOOD REHABILITATION & SKILLED NURSING CENTER	ESSEX	123	> 30	11
HILLCREST COMMONS NURSING & REHABILITATION CENTER	BERKSHIRE	265	0	0	LEE HEALTHCARE	BERKSHIRE	88	0	0
HILLSIDE REST HOME	ESSEX	28	0	0	LEONARD FLORENCE CENTER FOR LIVING	SUFFOLK	100	11-30	1-4
HOLDEN REHABILITATION & NURSING CENTER	WORCESTER	123	11-30	6	LIBERTY COMMONS	BARNSTABLE	132	1-10	0
HOLY TRINITY EASTERN ORTHODOX N & R CENTER	WORCESTER	113	> 30	12	LIFE CARE CENTER OF ACTON	MIDDLESEX	155	> 30	17
HOLYOKE HEALTHCARE CENTER	HAMPDEN	102	> 30	8	LIFE CARE CENTER OF ATTLEBORO	BRISTOL	123	> 30	15
HOMESTEAD HALL	WORCESTER	32	0	0	LIFE CARE CENTER OF AUBURN	WORCESTER	154	> 30	34
HUNT NURSING & REHAB CENTER	ESSEX	120	> 30	24	LIFE CARE CENTER OF LEOMINSTER	WORCESTER	133	> 30	27
IVY HILL COURT	ESSEX	30	0	0	LIFE CARE CENTER OF MERRIMACK VALLEY	MIDDLESEX	124	> 30	28
JEANNE JUGAN RESIDENCE	MIDDLESEX	84	> 30	9	LIFE CARE CENTER OF NASHOBA VALLEY	MIDDLESEX	120	> 30	27
JEFFREY & SUSAN BRUDNICK CENTER FOR LIVING	ESSEX	180	> 30	46	LIFE CARE CENTER OF PLYMOUTH	PLYMOUTH	150	> 30	25
JESMOND NURSING HOME	ESSEX	57	11-30	5	LIFE CARE CENTER OF RAYNHAM	BRISTOL	154	> 30	37
JEWISH HEALTHCARE CENTER	WORCESTER	141	> 30	23	LIFE CARE CENTER OF STONEHAM	MIDDLESEX	94	> 30	16
JML CARE CENTER INC	BARNSTABLE	132	11-30	5	LIFE CARE CENTER OF THE NORTH SHORE	ESSEX	123	> 30	26

<sup>\*</sup>Staff and residents; \*\*Cumulative COVID-19 deaths –includes residents only. PLEASE NOTE: This list includes nursing homes, rest homes, and skilled nursing facilities; reported COVID-19 cases to date represent both staff and residents. The number of cases for a facility relies on the amount of testing conducted; facilities not included on this list may have COVID-19 cases that have not yet been identified. As of May 25th 344 nursing homes reported that at least 90% of staff and 90% of residents had been tested. ALSO: Data on deaths is self-reported by each facility. In accordance with long-term care regulations, nursing homes and rest homes must report deaths due to any cause in any resident, either confirmed COVID-19 positive, or suspected to have COVID-19, even if the individual was never tested. When the number of deaths is between 1-4 residents, the number is suppressed and reported as 1-4, to protect possible resident identification. The Department of Public Health performs routine data quality reviews of the data it receives. This includes removing duplicate results and updating counts if needed. Also, occasional negative tests from nursing home residents result after being reported first as presumptive and are removed. As a result of this, the total of self-reported deaths may decrease to ensure accuracy. Sources: MAVEN for confirmed cases; Individual facilities reported resident deaths to DPH Bureau of Health Care Safety and Quality's Health Care Facility Reporting System



#### Massachusetts Department of Public Health COVID-19 Dashboard - Wednesday, August 12, 2020

COVID Cases and Facility-Reported Deaths in Long Term Care Facilities (5/8) Cumulative data collected as of 8/11/2020

COVID Cases an	_	.zepoi			Long Term care racinates (5)	1 - 7			-,,
Facility	County	Total licensed beds	Number of Cases*	COVID-19 Deaths**	Facility	County	Total licensed beds	Number of Cases*	COVID- 19 Deaths**
<b>A</b>					<b>A</b>				
LIFE CARE CENTER OF THE SOUTH SHORE	PLYMOUTH	117	> 30	20	MEADOWS OF CENTRAL MASSACHUSETTS (THE)	WORCESTER	135	> 30	12
LIFE CARE CENTER OF WEST BRIDGEWATER	PLYMOUTH	150	> 30	7	MEADOWS THE	ESSEX	60	11-30	5
LIFE CARE CENTER OF WILBRAHAM	HAMPDEN	123	> 30	15	MEDFORD REHABILITATION AND NURSING CENTER	MIDDLESEX	142	> 30	14
LIGHTHOUSE NURSING CARE CENTER	SUFFOLK	123	> 30	24	MEDWAY COUNTRY MANOR SKILLED NURSING & REHABILITAT	NORFOLK	123	> 30	12
LINCOLN HILL MANOR	WORCESTER	30	0	0	MELROSE HEALTHCARE	MIDDLESEX	106	> 30	12
LINDA MANOR EXTENDED CARE FACILITY	HAMPSHIRE	123	11-30	0	MERRIMACK VALLEY HEALTH CENTER	ESSEX	203	> 30	20
LINDEN PONDS	PLYMOUTH	132	> 30	6	MILFORD CENTER	WORCESTER	135	> 30	11
LONGMEADOW OF TAUNTON	BRISTOL	100	> 30	11	MILL POND REST HOME	MIDDLESEX	27	0	0
LOOMIS LAKESIDE AT REEDS LANDING	HAMPDEN	42	> 30	6	MONT MARIE REHABILITATION & HEALTHCARE CENTER	HAMPDEN	84	> 30	6
LUTHERAN REHABILITATION & SKILLED CARE CENTER	WORCESTER	150	> 30	22	MOUNT CARMEL CARE CENTER	BERKSHIRE	69	1-10	0
LYDIA TAFT HOUSE	WORCESTER	53	1-10	0	MOUNT SAINT VINCENT CARE CENTER	HAMPDEN	125	> 30	13
LYNN HOME FOR ELDERLY PERSONS	ESSEX	37	1-10	0	MT GREYLOCK EXTENDED CARE FACILITY	BERKSHIRE	100	1-10	0
LYNN SHORE REST HOME	ESSEX	34	0	0	MT. IDA REST HOME INC.	MIDDLESEX	18	1-10	0
M I NURSING & RESTORATIVE CENTER	ESSEX	250	> 30	57	MT. PLEASANT HOME	SUFFOLK	60	1-10	0
MADONNA MANOR NURSING HOME	BRISTOL	129	> 30	23	NEMASKET HEALTHCARE CENTER	PLYMOUTH	102	> 30	10
MAPLES REHABILITATION & NURSING CENTER	NORFOLK	144	> 30	10	NEVILLE CENTER AT FRESH POND FOR NURSING & REHAB	MIDDLESEX	112	> 30	31
MAPLEWOOD REHAB AND NURSING	ESSEX	120	11-30	0	NEVINS NURSING & REHABILITATION CENTER	ESSEX	153	> 30	14
MARIAN MANOR	SUFFOLK	355	> 30	24	NEW BEDFORD JEWISH CONVALESCENT HOME INC	BRISTOL	80	1-10	0
MARIAN MANOR OF TAUNTON	BRISTOL	116	> 30	5	NEW ENGLAND HOMES FOR THE DEAF INC	ESSEX	81	> 30	5
MARILLAC RESIDENCE	NORFOLK	76	1-10	0	NEW ENGLAND PEDIATRIC CARE	MIDDLESEX	80	1-10	0
MARISTHILL NURSING & REHABILITATION CENTER	MIDDLESEX	123	> 30	18	NEW ENGLAND SINAI HOSPITAL TRANSITIONAL CARE UNIT	NORFOLK	42	11-30	0
MARLBOROUGH HILLS REHABILITATION & HLTH CARE CTR	MIDDLESEX	196	> 30	27	NEWBRIDGE ON THE CHARLES SKILLED NURSING FACILITY	NORFOLK	48	> 30	1-4
MARY ANN MORSE NURSING & REHABILITATION	MIDDLESEX	124	> 30	29	NEWBURYPORT SOCIETY - OF AGED MEN	ESSEX	9	0	0
MARY'S MEADOW AT PROVIDENCE PLACE	HAMPDEN	40	1-10	0	NEWFIELD HOUSE CONVALESCENT HOME	PLYMOUTH	100	11-30	7
MASCONOMET HEALTHCARE CENTER	ESSEX	123	> 30	29	NEWTON WELLESLEY CENTER FOR ALZHEIMER'S CARE	NORFOLK	110	> 30	20
MATTAPAN HEALTH & REHABILITATION CENTER	SUFFOLK	85	> 30	8	NORTH ADAMS COMMONS NURSING & REHABILITATION	BERKSHIRE	119	0	0
MAYFLOWER PLACE NURSING & REHABILITATION CENTER	BARNSTABLE	72	1-10	1-4	CENTE				
MEADOW GREEN NURSING AND REHABILITATION CENTER	MIDDLESEX	123	> 30	22	NORTH END REHABILITATION AND HEALTHCARE CENTER	SUFFOLK	100	1-10	1-4
					NORTHWOOD REHABILITATION & HEALTHCARE CENTER	MIDDLESEX	123	> 30	36

<sup>\*</sup>Staff and residents; \*\*Cumulative COVID-19 deaths –includes residents only. PLEASE NOTE: This list includes nursing homes, rest homes, and skilled nursing facilities; reported COVID-19 cases to date represent both staff and residents. The number of cases for a facility relies on the amount of testing conducted; facilities not included on this list may have COVID-19 cases that have not yet been identified. As of May 25th 344 nursing homes reported that at least 90% of staff and 90% of residents had been tested. ALSO: Data on deaths is self-reported by each facility. In accordance with long-term care regulations, nursing homes and rest homes must report deaths due to any cause in any resident, either confirmed COVID-19 positive, or suspected to have COVID-19, even if the individual was never tested. When the number of deaths is between 1-4 residents, the number is suppressed and reported as 1-4, to protect possible resident identification. The Department of Public Health performs routine data quality reviews of the data it receives. This includes removing duplicate results and updating counts if needed. Also, occasional negative tests from nursing home residents result after being reported first as presumptive and are removed. As a result of this, the total of self-reported deaths may decrease to ensure accuracy. Sources: MAVEN for confirmed cases; Individual facilities reported resident deaths to DPH Bureau of Health Care Safety and Quality's Health Care Facility Reporting System



## Massachusetts Department of Public Health COVID-19 Dashboard - Wednesday, August 12, 2020 COVID Cases and Facility-Reported Deaths in Long Term Care Facilities (6/8) Cumulative data collected as of 8/11/2020

Facility	County	Total licensed beds	Number of Cases*	COVID-19 Deaths**	Facility	County	Total licensed beds	Number of Cases*	COVID- 19 Deaths**
NORWOOD HEALTHCARE	NORFOLK	170	> 30	31	PLEASANT STREET REST HOME INC.	BRISTOL	60	11-30	1-4
NOTRE DAME LONG TERM CARE CENTER	WORCESTER	123	> 30	34	PLYMOUTH HARBORSIDE HEALTHCARE	PLYMOUTH	101	> 30	17
OAK KNOLL HEALTHCARE CENTER	MIDDLESEX	123	> 30	21	PLYMOUTH REHABILITATION & HEALTH CARE CENTER	PLYMOUTH	186	1-10	0
OAKDALE REHABILITATION & SKILLED NURSING CENTER	WORCESTER	92	1-10	0	POET'S SEAT HEALTH CARE CENTER	FRANKLIN	63	> 30	15
OAKHILL HEALTHCARE	PLYMOUTH	123	> 30	7	POND HOME	NORFOLK	43	11-30	0
OAKS THE	BRISTOL	122	1-10	0	POPE NURSING HOME	NORFOLK	49	> 30	20
OASIS AT DODGE PARK	WORCESTER	82	1-10	0	PORT HEALTHCARE CENTER	ESSEX	123	1-10	0
ODD FELLOWS HOME OF MASSACHUSETTS	WORCESTER	100	> 30	16	PRESCOTT HOUSE	ESSEX	126	11-30	1-4
OOSTERMAN'S MELROSE REST HOME INC	MIDDLESEX	25	0	0	PRESENTATION REHAB AND SKILLED CARE CENTER	SUFFOLK	122	> 30	25
OUR ISLAND HOME	NANTUCKET	45	0	0	QUABBIN VALLEY HEALTHCARE	WORCESTER	142	1-10	0
OUR LADYS HAVEN OF FAIRHAVEN INC	BRISTOL	117	> 30	26	QUABOAG REHABILITATION & SKILLED CARE FACILITY	WORCESTER	166	11-30	0
OVERLOOK MASONIC HEALTH CENTER	WORCESTER	181	11-30	0	QUEEN ANNE NURSING HOME INC	PLYMOUTH	106	> 30	19
OXFORD REHABILITATION & HEALTH CARE CENTER THE	ESSEX	120	> 30	8	QUINCY HEALTH AND REHABILITATION CENTER LLC	NORFOLK	126	> 30	42
PALM SKILLED NRSING CR & CTR FOR REHAB EXCELLENCE	MIDDLESEX	124	> 30	31	RECUPERATIVE SERVICES UNIT-HEBREW REHAB CENTER	SUFFOLK	50	> 30	0
PALMER HEALTHCARE CENTER	HAMPDEN	61	0	0	REHABILITATION & NURSING CENTER AT EVERETT (THE)	MIDDLESEX	183	> 30	17
PARK AVENUE HEALTH CENTER	MIDDLESEX	89	> 30	16	RENAISSANCE MANOR ON CABOT	HAMPDEN	61	1-10	0
PARK PLACE REHABILITATION & SKILLED CARE CENTER	SUFFOLK	53	> 30	7	RESERVOIR CENTER FOR HEALTH & REHABILITATION THE	MIDDLESEX	144	> 30	17
PARKWAY HEALTH AND REHABILITATION CENTER	SUFFOLK	141	> 30	13	REVOLUTION CHARLWELL	NORFOLK	124	> 30	22
PARSONS HILL REHABILITATION & HEALTH CARE CENTER	WORCESTER	162	> 30	7	REVOLUTION KIMWELL	BRISTOL	124	> 30	12
PAVILION THE	BARNSTABLE	82	1-10	0	RIVER TERRACE REHABILITATION AND HEALTHCARE CTR	WORCESTER	82	> 30	22
PENACOOK PLACE INC	ESSEX	160	> 30	15	RIVER VALLEY REST HOME	HAMPSHIRE	25	1-10	0
PENNY LANE	WORCESTER	26	0	0	RIVERBEND OF SOUTH NATICK	MIDDLESEX	55	1-10	1-4
PETTEE HOUSE	MIDDLESEX	24	0	0	RIVERCREST LONG TERM CARE	MIDDLESEX	42	11-30	12
PHILLIPS MANOR NURSING HOME	ESSEX	29	11-30	8	ROCKRIDGE AT LAUREL PARK	HAMPSHIRE	61	0	0
PILGRIM REHABILITATION & SKILLED NURSING CENTER	ESSEX	152	> 30	15	ROSEWOOD MANOR REST HOME	BARNSTABLE	33	1-10	0
PINE KNOLL NURSING CENTER	MIDDLESEX	81	> 30	18	ROYAL AT WAYLAND REHABILITATION & NURSING CENTER	MIDDLESEX	40	> 30	11
PLEASANT ACRES REST HOME LLC	WORCESTER	14	0	0	ROYAL BRAINTREE NURSING AND REHABILITATION CENTER	NORFOLK	204	> 30	33
PLEASANT BAY OF BREWSTER REHAB CENTER	BARNSTABLE	135	> 30	19	ROYAL CAPE COD NURSING & REHABILITATION CENTER	BARNSTABLE	99	> 30	18

<sup>\*</sup>Staff and residents; \*\*Cumulative COVID-19 deaths –includes residents only. PLEASE NOTE: This list includes nursing homes, rest homes, and skilled nursing facilities; reported COVID-19 cases to date represent both staff and residents. The number of cases for a facility relies on the amount of testing conducted; facilities not included on this list may have COVID-19 cases that have not yet been identified. As of May 25th 344 nursing homes reported that at least 90% of staff and 90% of residents had been tested. ALSO: Data on deaths is self-reported by each facility. In accordance with long-term care regulations, nursing homes and rest homes must report deaths due to any cause in any resident, either confirmed COVID-19 positive, or suspected to have COVID-19, even if the individual was never tested. When the number of deaths is between 1-4 residents, the number is suppressed and reported as 1-4, to protect possible resident identification. The Department of Public Health performs routine data quality reviews of the data it receives. This includes removing duplicate results and updating counts if needed. Also, occasional negative tests from nursing home residents result after being reported first as presumptive and are removed. As a result of this, the total of self-reported deaths may decrease to ensure accuracy. Sources: MAVEN for confirmed cases; Individual facilities reported resident deaths to DPH Bureau of Health Care Safety and Quality's Health Care Facility Reporting System



# Massachusetts Department of Public Health COVID-19 Dashboard - Wednesday, August 12, 2020 COVID Cases and Facility-Reported Deaths in Long Term Care Facilities (7/8) Cumulative data collected as of 8/11/2020

at Ot box.	_	•							
Facility	County	Total licensed beds	Number of Cases*	COVID-19 Deaths**	Facility	County	Total licensed beds	Number of Cases*	COVID- 19 Deaths**
ROYAL MEADOW VIEW CENTER	MIDDLESEX	113	> 30	13	SOUTHBRIDGE REHABILITATION & HEALTH CARE CENTER	WORCESTER	144	> 30	11
ROYAL MEGANSETT NURSING & REHABILITATION	BARNSTABLE	90	11-30	0	SOUTHEAST HEALTH CARE CENTER	BRISTOL	171	> 30	22
ROYAL NORWELL NURSING & REHABILITATION CENTER LLC	PLYMOUTH	86	> 30	17	SOUTHPOINTE REHAB CENTER	BRISTOL	152	> 30	19
ROYAL NURSING CENTER LLC	BARNSTABLE	121	> 30	9	SOUTHSHORE HEALTH CARE CENTER	PLYMOUTH	96	> 30	15
ROYAL OF COTUIT	BARNSTABLE	120	1-10	0	SOUTHWOOD AT NORWELL NURSING CTR	PLYMOUTH	142	> 30	23
ROYAL OF FAIRHAVEN NURSING CENTER	BRISTOL	107	1-10	0	SPAULDING NURSING & THERAPY CENTER - BRIGHTON	SUFFOLK	123	11-30	1-4
ROYAL WOOD MILL CENTER	ESSEX	94	> 30	18	SPRINGSIDE REHABILITATION AND SKILLED CARE CENTER	BERKSHIRE	115	1-10	0
SACHEM CENTER FOR HEALTH & REHABILITATION	PLYMOUTH	111	> 30	20	ST CAMILLUS HEALTH CENTER	WORCESTER	123	> 30	19
SACRED HEART NURSING HOME	BRISTOL	217	> 30	21	ST FRANCIS REHABILITATION & NURSING CENTER	WORCESTER	137	> 30	23
SALEM REHAB CENTER	ESSEX	123	> 30	23	ST JOSEPH MANOR HEALTH CARE INC	PLYMOUTH	118	> 30	32
SANCTA MARIA NURSING FACILITY	MIDDLESEX	141	> 30	19	ST JOSEPH REHAB & NURSING CARE CENTER	SUFFOLK	123	> 30	27
SARAH BRAYTON NURSING CARE CTR	BRISTOL	183	> 30	22	ST LUKE'S HOME	HAMPDEN	89	0	0
SAUGUS REHAB AND NURSING	ESSEX	80	> 30	6	ST MARY HEALTH CARE CENTER	WORCESTER	172	> 30	38
SAVOY NURSING & REHAB CTR	BRISTOL	39	0	0	ST PATRICK'S MANOR	MIDDLESEX	333	> 30	40
SEA VIEW CONVALESCENT AND NURSING HOME	ESSEX	62	11-30	1-4	STERLING VILLAGE	WORCESTER	143	> 30	12
SEACOAST NURSING & REHABILITATION CENTER INC	ESSEX	142	1-10	0	STONE REHABILITATION AND SENIOR LIVING	MIDDLESEX	82	> 30	15
SERENITY HILL NURSING CENTER	NORFOLK	44	11-30	1-4	STONEHEDGE HEALTH CARE CENTER	SUFFOLK	79	> 30	10
SERENITY REST HOME LLC	PLYMOUTH	24	1-10	0	SUDBURY PINES EXTENDED CARE	MIDDLESEX	92	> 30	13
SETH MANN 2ND HME FOR AGED/INFI WOM	NORFOLK	5	0	0	SUNNY ACRES NURSING HOME	MIDDLESEX	93	11-30	1-4
SEVEN HILLS PEDIATRIC CENTER	MIDDLESEX	83	1-10	0	SUTTON HILL CENTER	ESSEX	142	> 30	15
SHERRILL HOUSE	SUFFOLK	196	> 30	32	SWEET BROOK OF WILLIAMSTOWN REHABILITATION & N CTR	BERKSHIRE	146	0	0
SHREWSBURY NURSING & REHABILITATION CENTER	WORCESTER	99	> 30	20	TERRACES ORLEANS (THE)	BARNSTABLE	50	0	0
SIPPICAN HEALTHCARE CENTER	PLYMOUTH	123	1-10	0	THE LELAND HOME	MIDDLESEX	40	1-10	0
SKILLED NURSING FACILITY AT NORTH HILL (THE)	NORFOLK	72	> 30	10	THOMAS UPHAM HOUSE	NORFOLK	42	1-10	0
SOMERSET RIDGE CENTER	BRISTOL	135	> 30	14	TIMBERLYN HEIGHTS NURSING AND REHABILITATION	BERKSHIRE	71	1-10	0
SOPHIA SNOW HOUSE	SUFFOLK	36	0	0	TIMOTHY DANIELS HOUSE	MIDDLESEX	40	1-10	0
SOUTH COVE MANOR NURSING & REHABILITATION CENTER	NORFOLK	141	1-10	0	TOWN AND COUNTRY HEALTH CARE CENTER	MIDDLESEX	80	> 30	10
SOUTH DENNIS HEALTHCARE	BARNSTABLE	128	> 30	11	TREMONT HEALTH CARE CENTER	PLYMOUTH	104	> 30	15

<sup>\*</sup>Staff and residents; \*\*Cumulative COVID-19 deaths –includes residents only. PLEASE NOTE: This list includes nursing homes, rest homes, and skilled nursing facilities; reported COVID-19 cases to date represent both staff and residents. The number of cases for a facility relies on the amount of testing conducted; facilities not included on this list may have COVID-19 cases that have not yet been identified. As of May 25th 344 nursing homes reported that at least 90% of staff and 90% of residents had been tested. ALSO: Data on deaths is self-reported by each facility. In accordance with long-term care regulations, nursing homes and rest homes must report deaths due to any cause in any resident, either confirmed COVID-19 positive, or suspected to have COVID-19, even if the individual was never tested. When the number of deaths is between 1-4 residents, the number is suppressed and reported as 1-4, to protect possible resident identification. The Department of Public Health performs routine data quality reviews of the data it receives. This includes removing duplicate results and updating counts if needed. Also, occasional negative tests from nursing home residents result after being reported first as presumptive and are removed. As a result of this, the total of self-reported deaths may decrease to ensure accuracy. Sources: MAVEN for confirmed cases; Individual facilities reported resident deaths to DPH Bureau of Health Care Safety and Quality's Health Care Facility Reporting System



WHITTIER WESTBOROUGH TRANSITIONAL CARE UNIT

### Massachusetts Department of Public Health COVID-19 Dashboard - Wednesday, August 12, 2020 COVID Cases and Facility-Reported Deaths in Long Term Care Facilities (8/8) Cumulative data collected as of 8/11/2020

Facility	County	Total licensed beds	Number of Cases*	COVID-19 Deaths**	Facility	County	Total licensed beds	Number of Cases*	COVID- 19 Deaths**
TAVIN CAVE DELIAD AND NUIDCING	FCCEV	101	. 20	11	MULIANACTOWAL COMMANDAIC NUIDCING OF BELLAD	DEDICHIDE	100	. 20	2.4
TWIN OAKS REHAB AND NURSING VERO HEALTH & REHAB OF HAMPDEN	ESSEX HAMPDEN	101 100	> 30 > 30	11	WILLIAMSTOWN COMMONS NURSING & REHAB WILLIMANSETT CENTER EAST	BERKSHIRE HAMPDEN	180	> 30	24
				16			85	0	0
VERO HEALTH & REHAB OF SOUTH HADLEY	HAMPSHIRE	132	> 30	24	WILLIMANSETT CENTER WEST	HAMPDEN	103		
VERO HEALTH & REHAB OF WILBRAHAM	HAMPDEN	135	> 30	22	WILLOW MANOR REST LIONE	MIDDLESEX	90	> 30	8
VICTORIA HAVEN NURSING FACILITY	NORFOLK	31	1-10	0	WILLOWBROOK MANOR REST HOME	NORFOLK	36	0	0
VILLAGE REST HOME	BRISTOL	14	1-10	1-4	WILLOWS AT WORCESTER (THE)	WORCESTER	28	0	0
VILLAGE REST HOME	WORCESTER	25	0	0	WINCHESTER NURSING CENTER INC	MIDDLESEX	121	11-30	1-4
VILLAGE REST HOME II OF BROCKTON	PLYMOUTH	16	0	0	WINDEMERE NURSING & REHAB CTR ON MARTHAS VINEYARD	DUKES	106	0	0
WACHUSETT MANOR	WORCESTER	96	> 30	9	WINDSOR NURSING & RETIREMENT HOME	BARNSTABLE	120	11-30	1-4
WAKEFIELD CENTER	MIDDLESEX	149	> 30	13	WINGATE AT CHESTNUT HILL	NORFOLK	135	> 30	13
WALPOLE HEALTHCARE	NORFOLK	90	> 30	11	WINGATE AT HARWICH	BARNSTABLE	135	> 30	21
WAREHAM HEALTHCARE	PLYMOUTH	175	1-10	0	WINGATE AT HAVERHILL	ESSEX	146	> 30	21
WATERTOWN HEALTH CENTER	MIDDLESEX	163	> 30	18	WINGATE AT NEEDHAM	NORFOLK	142	> 30	23
WATERVIEW LODGE LLC REHABILITATION & HEALTHCARE	MIDDLESEX	103	> 30	12	WINGATE AT NORTON	BRISTOL	106	1-10	0
WEBSTER MANOR REHABILITATION & HEALTH CARE CENTER	WORCESTER	135	> 30	9	WINGATE AT SHARON	NORFOLK	66	> 30	9
WEBSTER PARK REHABILITATION AND HEALTHCARE CENTER	PLYMOUTH	110	> 30	15	WINGATE AT SILVER LAKE	PLYMOUTH	164	> 30	11
WEDGEMERE HEALTHCARE	BRISTOL	94	> 30	9	WINGATE AT WESTON	MIDDLESEX	160	> 30	22
WEST NEWTON HEALTHCARE	MIDDLESEX	123	> 30	13	WINTER HILL REST HOME	WORCESTER	15	0	0
WEST REVERE HEALTH CENTER	SUFFOLK	119	> 30	8	WOBURN NURSING CENTER INC	MIDDLESEX	140	> 30	21
WEST ROXBURY HEALTH & REHABILITATION CENTER	SUFFOLK	76	> 30	9	WORCESTER HEALTH CENTER	WORCESTER	160	> 30	7
WEST SIDE HOUSE LTC FACILITY	WORCESTER	91	> 30	10	WORCESTER REHABILITATION & HEALTH CARE CENTER	WORCESTER	160	> 30	12
WESTBOROUGH HEALTHCARE	WORCESTER	117	> 30	23					
WESTFIELD CENTER	HAMPDEN	98	1-10	0					
WESTFIELD GARDENS NURSING AND REHAB	HAMPDEN	80	0	0					
WESTFORD HOUSE	MIDDLESEX	123	> 30	5					
WESTVIEW REST HOME	PLYMOUTH	20	0	0					
WHITTIER BRADFORD TRANSITIONAL CARE UNIT	ESSEX	20	1-10	0					

<sup>\*</sup>Staff and residents; \*\*Cumulative COVID-19 deaths –includes residents only. PLEASE NOTE: This list includes nursing homes, rest homes, and skilled nursing facilities; reported COVID-19 cases to date represent both staff and residents. The number of cases for a facility relies on the amount of testing conducted; facilities not included on this list may have COVID-19 cases that have not yet been identified. As of May 25th 344 nursing homes reported that at least 90% of staff and 90% of residents had been tested. ALSO: Data on deaths is self-reported by each facility. In accordance with long-term care regulations, nursing homes and rest homes must report deaths due to any cause in any resident, either confirmed COVID-19 positive, or suspected to have COVID-19, even if the individual was never tested. When the number of deaths is between 1-4 residents, the number is suppressed and reported as 1-4, to protect possible resident identification. The Department of Public Health performs routine data quality reviews of the data it receives. This includes removing duplicate results and updating counts if needed. Also, occasional negative tests from nursing home residents result after being reported first as presumptive and are removed. As a result of this, the total of self-reported deaths may decrease to ensure accuracy. Sources: MAVEN for confirmed cases; Individual facilities reported resident deaths to DPH Bureau of Health Care Safety and Quality's Health Care Facility Reporting System

WORCESTER



#### Massachusetts Department of Public Health COVID-19 Dashboard

#### **Long-Term Care Staff Surveillance Testing**

- On June 30, the Commonwealth issued an evidence-based surveillance testing policy for long-term care facilities to further support the safe care of vulnerable residents in these settings
- Nursing facilities and rest homes are required to comply with the surveillance testing regimen, and may be subject to financial sanctions for non-compliance
- To determine the cadence of surveillance testing, nursing facilities and rest homes were required to perform baseline testing of at least 90% of staff by July 19<sup>th</sup>
- Facilities are required to adhere to a surveillance testing regimen based on the results of the baseline testing and adapt such regimen based on the presence of new cases; specifically:
  - If there are COVID+ cases, the facility must test all staff weekly until there are no new cases for two weeks
  - If there are no COVID+ cases, the facility must either test all staff, or 30% of staff, bi-weekly, depending on the transmission rates in the facility's EMS region (included in this report)
- This report includes information on what staff surveillance testing regimen each facility is required to adhere to, and the percentage of staff tested during the latest complete testing period
- The state is supporting surveillance testing costs for nursing facilities and rest homes through September,
   at which point EOHHS will reassess the testing policy based on public health metrics

Testing Results (through 8/6)

Total facilities required to submit testing data In Compliance (Total facilities attesting to achieving testing threshold)	429 338
Not In Compliance (Total facilities not achieving 90% staff testing threshold)	22
Did Not Report (Total facilities that did not submit testing data)	69
In progress (Total facilities that are currently in week 1 of a biweekly reporting period)	0

Facility	City/Town	Facility Type	Testing Regimen	Testing Period	Staff Testing Percent	Compliance for Current Period
ABERJONA NURSING CENTER, INC.	WINCHESTER	Nursing Facility	Weekly, 90%	07/30 - 08/06	100%	In Compliance
ACADEMY MANOR	ANDOVER	Nursing Facility	Biweekly, 30%	07/23 - 08/06	0%	Not In Compliance (Incomplete Reporting)
ADVINIA CARE AT PROVINCETOWN	PROVINCETOWN	Nursing Facility	Biweekly, 30%	07/23 - 08/06	100%	In Compliance
ADVOCATE HEALTHCARE OF EAST BOSTON	BOSTON	Nursing Facility	Weekly, 90%	07/30 - 08/06	96%	In Compliance
AGAWAM HEALTHCARE	AGAWAM	Nursing Facility	Biweekly, 30%	07/23 - 08/06	42%	In Compliance
ALDEN COURT NURSING CARE & REHAB CTR	FAIRHAVEN	Nursing Facility	Biweekly, 30%	07/23 - 08/06	37%	In Compliance
ALLIANCE HEALTH AT ABBOTT	LYNN	Nursing Facility	Weekly, 90%	07/30 - 08/06	93%	In Compliance
ALLIANCE HEALTH AT BALDWINVILLE	TEMPLETON	Nursing Facility	Biweekly, 30%	07/23 - 08/06	45%	In Compliance
ALLIANCE HEALTH AT BRAINTREE	BRAINTREE	Nursing Facility	Biweekly, 30%	07/23 - 08/06	46%	In Compliance
ALLIANCE HEALTH AT DEVEREUX	MARBLEHEAD	Nursing Facility	Biweekly, 30%	07/23 - 08/06	48%	In Compliance
ALLIANCE HEALTH AT MARIE ESTHER	MARLBOROUGH	Nursing Facility and Rest Home	Biweekly, 30%	07/23 - 08/06	42%	In Compliance
ALLIANCE HEALTH AT MARINA BAY	QUINCY	Nursing Facility	Weekly, 90%	07/30 - 08/06	93%	In Compliance
ALLIANCE HEALTH AT ROSEWOOD	PEABODY	Nursing Facility	Biweekly, 30%	07/23 - 08/06	100%	In Compliance
ALLIANCE HEALTH AT WEST ACRES	BROCKTON	Nursing Facility	Weekly, 90%	07/30 - 08/06	96%	In Compliance
ANN'S REST HOME	DORCHESTER	Rest Home	Weekly, 90%	07/30 - 08/06	0%	Not In Compliance (Incomplete Reporting)
APPLE VALLEY CENTER	AYER	Nursing Facility	Weekly, 90%	07/30 - 08/06	97%	In Compliance
APPLEWOOD A HOME FOR ELDERS	ATHOL	Rest Home	Biweekly, 30%	07/23 - 08/06	0%	Not In Compliance (Incomplete Reporting)
ARMENIAN NURSING & REHAB. CTR.	BOSTON	Nursing Facility	Weekly, 90%	07/30 - 08/06	100%	In Compliance
ATTLEBORO HEALTHCARE	ATTLEBORO	Nursing Facility	Biweekly, 30%	07/23 - 08/06	45%	In Compliance
BAKER KATZ SKILLED NURSING & REHAB CTR	HAVERHILL	Nursing Facility	Biweekly, 30%	07/23 - 08/06	43%	In Compliance
BAYPATH AT DUXBURY NURSING & REHAB	DUXBURY	Nursing Facility	Biweekly, 30%	07/23 - 08/06	46%	In Compliance
BAYPOINTE REHAB CENTER	BROCKTON	Nursing Facility	Biweekly, 30%	07/23 - 08/06	38%	In Compliance

Facility	City/Town	Facility Type	Testing Regimen	Testing Period	Staff Testing Percent	Compliance for Current Period
BEAR HILL HEALTHCARE AND REHABILITATION CENTER	STONEHAM	Nursing Facility	Biweekly, 30%	07/23 - 08/06	39%	In Compliance
BEAR MOUNTAIN AT ANDOVER	ANDOVER	Nursing Facility	Biweekly, 30%	07/23 - 08/06	100%	In Compliance
BEAR MOUNTAIN AT READING	READING	Nursing Facility	Biweekly, 30%	07/23 - 08/06	54%	In Compliance
BEAR MOUNTAIN AT SUDBURY	SUDBURY	Nursing Facility	Biweekly, 30%	07/23 - 08/06	48%	In Compliance
BEAR MOUNTAIN AT WEST SPRINGFIELD	WEST SPRINGFIELD	Nursing Facility	Biweekly, 30%	07/23 - 08/06	41%	In Compliance
BEAR MOUNTAIN AT WORCESTER	WORCESTER	Nursing Facility	Biweekly, 30%	07/23 - 08/06	37%	In Compliance
BEAUMONT AT UNIVERSITY CAMPUS	WORCESTER	Nursing Facility	Weekly, 90%	07/30 - 08/06	94%	In Compliance
BEAUMONT REHAB & SKD NATICK	NATICK	Nursing Facility	Weekly, 90%	07/30 - 08/06	100%	In Compliance
BEAUMONT REHAB & SKD NORTHBOROUGH	NORTHBOROUGH	Nursing Facility	Weekly, 90%	07/30 - 08/06	94%	In Compliance
BEAUMONT REHAB & SKD NORTHBRIDGE	NORTHBRIDGE	Nursing Facility	Weekly, 90%	07/30 - 08/06	0%	Not In Compliance (Incomplete Reporting)
BEAUMONT REHAB & SKD WESTBOROUGH	WESTBOROUGH	Nursing Facility	Weekly, 90%	07/30 - 08/06	94%	In Compliance
BEAVEN KELLY HOME	HOLYOKE	Rest Home	Biweekly, 30%	07/23 - 08/06	100%	In Compliance
BELMONT MANOR NURSING HOME	BELMONT	Nursing Facility	Weekly, 90%	07/30 - 08/06	95%	In Compliance
BELVIDERE HEALTHCARE CENTER	LOWELL	Nursing Facility	Biweekly, 30%	07/23 - 08/06	0%	Not In Compliance (Incomplete Reporting)
BENJAMIN HEALTHCARE CENTER	BOSTON	Nursing Facility	Biweekly, 30%	07/23 - 08/06	0%	Not In Compliance (Incomplete Reporting)
BERKELEY RETIREMENT HOME	LAWRENCE	Nursing Facility and Rest Home	Biweekly, 30%	07/23 - 08/06	31%	In Compliance
BERKSHIRE REHABILITATION & SKILLED CARE CENTER	SANDISFIELD	Nursing Facility	Weekly, 90%	07/30 - 08/06	96%	In Compliance
BETHANY SKILLED NURSING FACILITY	FRAMINGHAM	Nursing Facility and Rest Home	Weekly, 90%	07/30 - 08/06	76%	Not In Compliance
BLAIRE HOUSE LTCF MILFORD	MILFORD	Nursing Facility	Biweekly, 30%	07/23 - 08/06	43%	In Compliance

Facility	City/Town	Facility Type	Testing Regimen	Testing Period	Staff Testing Percent	Compliance for Current Period
BLAIRE HOUSE LTCF TEWKSBURY	TEWKSBURY	Nursing Facility	Biweekly, 30%	07/23 - 08/06	100%	In Compliance
BLAIRE HOUSE LTCF WORCESTER	WORCESTER	Nursing Facility	Biweekly, 30%	07/23 - 08/06	100%	In Compliance
BLUE HILLS HEALTH & REHAB	STOUGHTON	Nursing Facility	Weekly, 90%	07/30 - 08/06	100%	In Compliance
BLUEBERRY HILL REHAB & HEALTHCARE CTR	BEVERLY	Nursing Facility	Biweekly, 30%	07/23 - 08/06	100%	In Compliance
BOSTON HOME	BOSTON	Nursing Facility	Biweekly, 30%	07/23 - 08/06	45%	In Compliance
BOSTONIAN NURSING CARE & REHABILITATION CTR, THE	BOSTON	Nursing Facility	Biweekly, 30%	07/23 - 08/06	42%	In Compliance
BOURNE MANOR EXT CARE FACILITY	BOURNE	Nursing Facility	Biweekly, 30%	07/23 - 08/06	33%	In Compliance
BRAINTREE MANOR HEALTHCARE	BRAINTREE	Nursing Facility	Biweekly, 30%	07/23 - 08/06	35%	In Compliance
BRANDON WOODS OF DARTMOUTH	DARTMOUTH	Nursing Facility	Biweekly, 30%	07/23 - 08/06	39%	In Compliance
BRANDON WOODS OF NEW BEDFORD	NEW BEDFORD	Nursing Facility	Biweekly, 30%	07/23 - 08/06	93%	In Compliance
BRENTWOOD REHAB & HEALTHCARE CTR	DANVERS	Nursing Facility	Weekly, 90%	07/30 - 08/06	90%	In Compliance
BRIARWOOD REHAB & HEALTHCARE CTR	NEEDHAM	Nursing Facility	Weekly, 90%	07/30 - 08/06	96%	In Compliance
BRIDGEWATER NURSING HOME	BRIDGEWATER	Nursing Facility	Biweekly, 30%	07/23 - 08/06	30%	In Compliance
BRIGHAM HEALTH & REHAB CENTER LLC	NEWBURYPORT	Nursing Facility	Biweekly, 30%	07/23 - 08/06	39%	In Compliance
BRIGHTON HOUSE REHAB & NURSING CTR	BOSTON	Nursing Facility	Biweekly, 30%	07/23 - 08/06	59%	In Compliance
BROCKTON HEALTH CENTER	BROCKTON	Nursing Facility	Biweekly, 30%	07/23 - 08/06	34%	In Compliance
BROOK HAVEN ASSISTED CARE, INC.	WEST BROOKFIELD	Rest Home	Biweekly, 30%	07/23 - 08/06	0%	Not In Compliance (Incomplete Reporting)
BROOKSIDE REHAB & HEALTHCARE CENTER	WEBSTER	Nursing Facility	Weekly, 90%	07/30 - 08/06	96%	In Compliance
BRUSH HILL CARE CENTER	MILTON	Nursing Facility	Weekly, 90%	07/30 - 08/06	87%	Not In Compliance
BUCKLEY-GREENFIELD HEALTHCARE CTR	GREENFIELD	Nursing Facility	Biweekly, 30%	07/23 - 08/06	41%	In Compliance
BURGOYNE REST HOME	BOSTON	Rest Home	Weekly, 90%	07/30 - 08/06	0%	Not In Compliance (Incomplete Reporting)
CALDWELL HOME - EXTENDED CARE	FITCHBURG	Rest Home	Weekly, 90%	07/30 - 08/06	0%	Not In Compliance (Incomplete Reporting)

Facility	City/Town	Facility Type	Testing Regimen	Testing Period	Staff Testing Percent	Compliance for Current Period
CAMBRIDGE REHAB & NURSING CTR	CAMBRIDGE	Nursing Facility	Biweekly, 30%	07/23 - 08/06	100%	In Compliance
CAMPION HEALTH & WELLNESS, INC	WESTON	Nursing Facility and Rest Home	Weekly, 90%	07/30 - 08/06	0%	Not In Compliance (Incomplete Reporting)
CAPE HERITAGE REHAB & HLTH CARE CTR	SANDWICH	Nursing Facility	Biweekly, 30%	07/23 - 08/06	0%	Not In Compliance (Incomplete Reporting)
CAPE REGENCY REHAB & HLTH CARE CTR	BARNSTABLE	Nursing Facility	Weekly, 90%	07/30 - 08/06	99%	In Compliance
CAPE WINDS REST HOME OF SANDWICH	SANDWICH	Rest Home	Weekly, 90%	07/30 - 08/06	0%	Not In Compliance (Incomplete Reporting)
CAPE WINDS RH OF HYANNIS	BARNSTABLE	Rest Home	Weekly, 90%	07/30 - 08/06	0%	Not In Compliance (Incomplete Reporting)
CARDIGAN NURSING & REHABILITATION CTR	SCITUATE	Nursing Facility	Biweekly, 30%	07/23 - 08/06	39%	In Compliance
CARE ONE AT BROOKLINE	BROOKLINE	Nursing Facility	Weekly, 90%	07/30 - 08/06	92%	In Compliance
CARE ONE AT CONCORD	CONCORD	Nursing Facility	Biweekly, 30%	07/23 - 08/06	48%	In Compliance
CARE ONE AT ESSEX PARK	BEVERLY	Nursing Facility	Weekly, 90%	07/30 - 08/06	94%	In Compliance
CARE ONE AT HOLYOKE	HOLYOKE	Nursing Facility	Biweekly, 30%	07/23 - 08/06	81%	In Compliance
CARE ONE AT LEXINGTON	LEXINGTON	Nursing Facility	Biweekly, 30%	07/23 - 08/06	37%	In Compliance
CARE ONE AT LOWELL	LOWELL	Nursing Facility	Weekly, 90%	07/30 - 08/06	96%	In Compliance
CARE ONE AT MILLBURY	MILLBURY	Nursing Facility	Biweekly, 30%	07/23 - 08/06	100%	In Compliance
CARE ONE AT NEW BEDFORD	NEW BEDFORD	Nursing Facility	Biweekly, 30%	07/23 - 08/06	38%	In Compliance
CARE ONE AT NEWTON	NEWTON	Nursing Facility	Biweekly, 30%	07/23 - 08/06	54%	In Compliance
CARE ONE AT NORTHAMPTON	NORTHAMPTON	Nursing Facility	Weekly, 90%	07/30 - 08/06	100%	In Compliance
CARE ONE AT PEABODY	PEABODY	Nursing Facility	Biweekly, 30%	07/23 - 08/06	40%	In Compliance
CARE ONE AT RANDOLPH	RANDOLPH	Nursing Facility	Biweekly, 30%	07/23 - 08/06	0%	Not In Compliance (Incomplete Reporting)

Facility	City/Town	Facility Type	Testing Regimen	Testing Period	Staff Testing Percent	Compliance for Current Period
CARE ONE AT REDSTONE	EAST LONGMEADOW	Nursing Facility	Weekly, 90%	07/30 - 08/06	7%	Not In Compliance
CARE ONE AT WEYMOUTH	WEYMOUTH	Nursing Facility	Biweekly, 30%	07/23 - 08/06	31%	In Compliance
CARE ONE AT WILMINGTON	WILMINGTON	Nursing Facility	Biweekly, 30%	07/23 - 08/06	62%	In Compliance
CARLETON-WILLARD VILLAGE RETIREMENT & NURSING CTR	BEDFORD	Nursing Facility and Rest Home	Weekly, 90%	07/30 - 08/06	92%	In Compliance
CARLYLE HOUSE	FRAMINGHAM	Nursing Facility	Weekly, 90%	07/30 - 08/06	91%	In Compliance
CARVALHO GROVE HEALTH AND REHABILITATION CENTER	FALL RIVER	Nursing Facility	Biweekly, 30%	07/23 - 08/06	100%	In Compliance
CASA DE RAMANA REHABILITATION CENTER	FRAMINGHAM	Nursing Facility	Biweekly, 30%	07/23 - 08/06	0%	Not In Compliance (Incomplete Reporting)
CATHOLIC MEMORIAL HOME	FALL RIVER	Nursing Facility	Weekly, 90%	07/30 - 08/06	100%	In Compliance
CEDAR VIEW REHAB & HEALTHCARE CTR	METHUEN	Nursing Facility	Weekly, 90%	07/30 - 08/06	90%	In Compliance
CEDARWOOD GARDENS	FRANKLIN	Nursing Facility	Biweekly, 30%	07/23 - 08/06	36%	In Compliance
CENTER FOR EXTENDED CARE AT AMHERST	AMHERST	Nursing Facility	Weekly, 90%	07/30 - 08/06	65%	Not In Compliance
CHAPIN CENTER	SPRINGFIELD	Nursing Facility	Biweekly, 30%	07/23 - 08/06	0%	Not In Compliance (Incomplete Reporting)
CHARLENE MANOR EXT. CARE FAC.	GREENFIELD	Nursing Facility	Biweekly, 30%	07/23 - 08/06	98%	In Compliance
CHARLTON MANOR RH, INC.	CHARLTON	Rest Home	Weekly, 90%	07/30 - 08/06	100%	In Compliance
CHESTNUT HILL OF EAST LONGMEADOW	EAST LONGMEADOW	Nursing Facility	Biweekly, 30%	07/23 - 08/06	30%	In Compliance
CHESTNUT WOODS REHAB & HEALTHCARE CTR	SAUGUS	Nursing Facility	Biweekly, 30%	07/23 - 08/06	41%	In Compliance
CHETWYNDE HEALTHCARE	NEWTON	Nursing Facility	Biweekly, 30%	07/23 - 08/06	71%	In Compliance
CHICOPEE REHABILITATION AND NURSING CENTER	CHICOPEE	Nursing Facility	Weekly, 90%	07/30 - 08/06	100%	In Compliance
CHILTON HOUSE REST HOME	PLYMOUTH	Rest Home	Weekly, 90%	07/30 - 08/06	0%	Not In Compliance (Incomplete Reporting)

Facility	City/Town	Facility Type	Testing Regimen	Testing Period	Staff Testing Percent	Compliance for Current Period
CHRISTOPHER HOUSE OF WORCESTER	WORCESTER	Nursing Facility	Weekly, 90%	07/30 - 08/06	95%	In Compliance
CLIFTON REHABILITATIVE NURG. CTR	SOMERSET	Nursing Facility	Weekly, 90%	07/30 - 08/06	98%	In Compliance
COLEMAN HOUSE	NORTHBOROUGH	Nursing Facility	Biweekly, 30%	07/23 - 08/06	0%	Not In Compliance (Incomplete Reporting)
COLONY CENTER HEALTH & REHAB	ABINGTON	Nursing Facility	Biweekly, 30%	07/23 - 08/06	100%	In Compliance
CONTINUING CARE II AT BROOKSBY VILLAGE	PEABODY	Nursing Facility	Biweekly, 30%	07/23 - 08/06	38%	In Compliance
COPLEY AT STOUGHTON NURG.CARE CTR	STOUGHTON	Nursing Facility	Weekly, 90%	07/30 - 08/06	94%	In Compliance
COUNTRY CENTER FOR HEALTH & REHAB	NEWBURYPORT	Nursing Facility	Weekly, 90%	07/30 - 08/06	95%	In Compliance
COUNTRY GARDENS HEALTH & REHAB CENTER	SWANSEA	Nursing Facility	Biweekly, 30%	07/23 - 08/06	100%	In Compliance
COUNTRYSIDE HEALTH CARE OF MILFORD	MILFORD	Nursing Facility	Biweekly, 30%	07/23 - 08/06	38%	In Compliance
COURTYARD NURSING CARE CENTER	MEDFORD	Nursing Facility	Weekly, 90%	07/30 - 08/06	43%	Not In Compliance
CRANEVILLE PLACE AT DALTON	DALTON	Nursing Facility	Biweekly, 30%	07/23 - 08/06	45%	In Compliance
CRESCENT MANOR REST HOME	GRAFTON	Rest Home	Weekly, 90%	07/30 - 08/06	0%	Not In Compliance
CUSHING MANOR COMM.SUPP.FAC.,INC.	BOSTON	Rest Home	Weekly, 90%	07/30 - 08/06	0%	Not In Compliance (Incomplete Reporting)
D'YOUVILLE SENIOR CARE	LOWELL	Nursing Facility	Weekly, 90%	07/30 - 08/06	94%	In Compliance
DAGGETT-CRANDALL NEWCOMB HOME	NORTON	Rest Home	Biweekly, 30%	07/23 - 08/06	0%	Not In Compliance (Incomplete Reporting)
DALTON REST HOME	WORCESTER	Rest Home	Biweekly, 30%	07/23 - 08/06	0%	Not In Compliance (Incomplete Reporting)
DARTMOUTH MANOR REST HOME	DARTMOUTH	Rest Home	Weekly, 90%	07/30 - 08/06	0%	Not In Compliance (Incomplete Reporting)
DAUGHTERS OF ST. PAUL RESIDENTIAL CARE FACILITY	JAMAICA PLAIN	Rest Home	Biweekly, 30%	07/23 - 08/06	53%	In Compliance
DAVENPORT MEMORIAL HOME	MALDEN	Rest Home	Biweekly, 30%	07/23 - 08/06	36%	In Compliance

Facility	City/Town	Facility Type	Testing Regimen	Testing Period	Staff Testing Percent	Compliance for Current Period
DAY BROOK VILLAGE SENIOR LIVING	HOLYOKE	Nursing Facility	Biweekly, 30%	07/23 - 08/06	79%	In Compliance
DEDHAM HEALTHCARE	DEDHAM	Nursing Facility	Weekly, 90%	07/30 - 08/06	91%	In Compliance
DEN-MAR HEALTH AND REHABILITATION CENTER	ROCKPORT	Nursing Facility	Biweekly, 30%	07/23 - 08/06	100%	In Compliance
DEXTER HOUSE HEALTHCARE	MALDEN	Nursing Facility	Biweekly, 30%	07/23 - 08/06	36%	In Compliance
DODGE PARK REST HOME	WORCESTER	Rest Home	Weekly, 90%	07/30 - 08/06	95%	In Compliance
DONNA KAY REST HOME	WORCESTER	Rest Home	Biweekly, 30%	07/23 - 08/06	0%	Not In Compliance (Incomplete Reporting)
DWYER HOME	WEYMOUTH	Nursing Facility	Biweekly, 30%	07/23 - 08/06	65%	In Compliance
EAST LONGMEADOW SKILLED NURSING CENTER	EAST LONGMEADOW	Nursing Facility	Biweekly, 30%	07/23 - 08/06	35%	In Compliance
EASTPOINTE REHAB CENTER	CHELSEA	Nursing Facility	Weekly, 90%	07/30 - 08/06	100%	In Compliance
ELAINE CENTER AT HADLEY	HADLEY	Nursing Facility	Biweekly, 30%	07/23 - 08/06	100%	In Compliance
ELIOT CENTER FOR HEALTH & REHABILITATION	NATICK	Nursing Facility	Biweekly, 30%	07/23 - 08/06	40%	In Compliance
ELIZABETH CATHERINE REST HOME	WEYMOUTH	Rest Home	Biweekly, 30%	07/23 - 08/06	38%	In Compliance
ELIZABETH SETON	WELLESLEY	Nursing Facility	Weekly, 90%	07/30 - 08/06	100%	In Compliance
ELLEN RICE REST HOME	SPRINGFIELD	Rest Home	Weekly, 90%	07/30 - 08/06	100%	In Compliance
ELLIS NURSING HOME (THE)	NORWOOD	Nursing Facility	Biweekly, 30%	07/23 - 08/06	47%	In Compliance
FAIRHAVEN HEALTHCARE CENTER	LOWELL	Nursing Facility	Biweekly, 30%	07/23 - 08/06	100%	In Compliance
FAIRMOUNT REST HOME	HYDE PARK	Rest Home	Biweekly, 30%	07/23 - 08/06	0%	Not In Compliance (Incomplete Reporting)
FAIRVIEW COMMONS NURSING & REHABILITATION CENTER	GREAT BARRINGTON	Nursing Facility	Weekly, 90%	07/30 - 08/06	100%	In Compliance
FALL RIVER HEALTHCARE	FALL RIVER	Nursing Facility	Weekly, 90%	07/30 - 08/06	90%	In Compliance
FALL RIVER JEWISH HOME, INC	FALL RIVER	Nursing Facility	Biweekly, 30%	07/23 - 08/06	100%	In Compliance
FARREN CARE CENTER	MONTAGUE	Nursing Facility	Biweekly, 30%	07/23 - 08/06	38%	In Compliance
FITCH HOME, INC. (THE)	MELROSE	Rest Home	Weekly, 90%	07/30 - 08/06	92%	In Compliance

Facility	City/Town	Facility Type	Testing Regimen	Testing Period	Staff Testing Percent	Compliance for Current Period
FITCHBURG HEALTHCARE	FITCHBURG	Nursing Facility	Biweekly, 30%	07/23 - 08/06	44%	In Compliance
FITCHBURG REHABILITATION AND NURSING CENTER	FITCHBURG	Nursing Facility	Biweekly, 30%	07/23 - 08/06	78%	In Compliance
FULLER HOUSE OF STONEHAM REST HOME	STONEHAM	Rest Home	Biweekly, 30%	07/23 - 08/06	100%	In Compliance
GARDEN PLACE HEALTHCARE	ATTLEBORO	Nursing Facility	Weekly, 90%	07/30 - 08/06	94%	In Compliance
GARDNER REHABILITATION AND NURSING CENTER	GARDNER	Nursing Facility	Biweekly, 30%	07/23 - 08/06	0%	Not In Compliance (Incomplete Reporting)
GERMAN CENTER FOR EXTENDED CARE	BOSTON	Nursing Facility	Weekly, 90%	07/30 - 08/06	92%	In Compliance
GLEN RIDGE NURSING CARE CENTER	MEDFORD	Nursing Facility	Weekly, 90%	07/30 - 08/06	52%	Not In Compliance
GLOUCESTER HEALTHCARE	GLOUCESTER	Nursing Facility	Biweekly, 30%	07/23 - 08/06	66%	In Compliance
GOVERNORS CENTER	WESTFIELD	Nursing Facility	Biweekly, 30%	07/23 - 08/06	100%	In Compliance
GREENWOOD NURSING & REHABILITATION CENTER	WAKEFIELD	Nursing Facility	Biweekly, 30%	07/23 - 08/06	0%	Not In Compliance (Incomplete Reporting)
GUARDIAN CENTER (THE)	BROCKTON	Nursing Facility	Biweekly, 30%	07/23 - 08/06	51%	In Compliance
HALCYON HOUSE	METHUEN	Rest Home	Biweekly, 30%	07/23 - 08/06	0%	Not In Compliance (Incomplete Reporting)
HALE-BARNARD CORPORATION	BOSTON	Rest Home	Biweekly, 30%	07/23 - 08/06	0%	Not In Compliance (Incomplete Reporting)
HANCOCK PARK REHABILITATION AND NURSING CENTER	QUINCY	Nursing Facility	Biweekly, 30%	07/23 - 08/06	38%	In Compliance
HANNAH B G SHAW HOME FOR THE AGED	MIDDLEBOROUGH	Nursing Facility and Rest Home	Biweekly, 30%	07/23 - 08/06	39%	In Compliance
HANNAH DUSTON HEALTHCARE CENTER	HAVERHILL	Nursing Facility	Biweekly, 30%	07/23 - 08/06	43%	In Compliance
HARBOR HOUSE NURSING & REHABILITATION CENTER	HINGHAM	Nursing Facility	Biweekly, 30%	07/23 - 08/06	43%	In Compliance
HATHAWAY MANOR EXTENDED CARE	NEW BEDFORD	Nursing Facility	Weekly, 90%	07/30 - 08/06	94%	In Compliance

Facility	City/Town	Facility Type	Testing Regimen	Testing Period	Staff Testing Percent	Compliance for Current Period
HATHORNE HILL	DANVERS	Nursing Facility	Biweekly, 30%	07/23 - 08/06	38%	In Compliance
HAVENWOOD REST HOME	NEW BEDFORD	Rest Home	Biweekly, 30%	07/23 - 08/06	0%	Not In Compliance (Incomplete Reporting)
HEATHWOOD HEALTHCARE	NEWTON	Nursing Facility	Biweekly, 30%	07/23 - 08/06	35%	In Compliance
HELLENIC NURSING & REHABILITATION CENTER	CANTON	Nursing Facility	Weekly, 90%	07/30 - 08/06	96%	In Compliance
HERITAGE HALL EAST	AGAWAM	Nursing Facility	Biweekly, 30%	07/23 - 08/06	100%	In Compliance
HERITAGE HALL NORTH	AGAWAM	Nursing Facility	Weekly, 90%	07/30 - 08/06	100%	In Compliance
HERITAGE HALL SOUTH	AGAWAM	Nursing Facility	Weekly, 90%	07/30 - 08/06	100%	In Compliance
HERITAGE HALL WEST	AGAWAM	Nursing Facility	Biweekly, 30%	07/23 - 08/06	0%	Not In Compliance (Incomplete Reporting)
HERMITAGE HEALTHCARE (THE)	WORCESTER	Nursing Facility	Weekly, 90%	07/30 - 08/06	91%	In Compliance
HIGHLANDS, THE	FITCHBURG	Nursing Facility	Biweekly, 30%	07/23 - 08/06	0%	Not In Compliance (Incomplete Reporting)
HIGHVIEW OF NORTHAMPTON	NORTHAMPTON	Nursing Facility	Weekly, 90%	07/30 - 08/06	94%	In Compliance
HILLCREST COMMONS NURSING & REHABILITATION CENTER	PITTSFIELD	Nursing Facility	Biweekly, 30%	07/23 - 08/06	34%	In Compliance
HILLSIDE REST HOME	AMESBURY	Rest Home	Biweekly, 30%	07/23 - 08/06	36%	In Compliance
HOLDEN REHABILITATION & NURSING CENTER	HOLDEN	Nursing Facility	Biweekly, 30%	07/23 - 08/06	46%	In Compliance
HOLY TRINITY EASTERN ORTHODOX N & R CENTER	WORCESTER	Nursing Facility	Biweekly, 30%	07/23 - 08/06	64%	In Compliance
HOLYOKE HEALTHCARE CENTER	HOLYOKE	Nursing Facility	Weekly, 90%	07/30 - 08/06	83%	Not In Compliance
HOME FOR AGED WOMEN-BROOKHOUSE	SALEM	Rest Home	Biweekly, 30%	07/23 - 08/06	0%	Not In Compliance (Incomplete Reporting)
HOMESTEAD HALL	WORCESTER	Rest Home	Weekly, 90%	07/30 - 08/06	90%	In Compliance
HUNT NURSING & REHAB CENTER	DANVERS	Nursing Facility	Biweekly, 30%	07/23 - 08/06	50%	In Compliance

Facility	City/Town	Facility Type	Testing Regimen	Testing Period	Staff Testing Percent	Compliance for Current Period
IVY HILL COURT, INC	HAVERHILL	Rest Home	Biweekly, 30%	07/23 - 08/06	0%	Not In Compliance (Incomplete Reporting)
JEANNE JUGAN RESIDENCE	SOMERVILLE	Nursing Facility and Rest Home	Biweekly, 30%	07/23 - 08/06	0%	Not In Compliance (Incomplete Reporting)
JEFFREY & SUSAN BRUDNICK CENTER FOR LIVING	PEABODY	Nursing Facility	Weekly, 90%	07/30 - 08/06	98%	In Compliance
JESMOND NURSING HOME	NAHANT	Nursing Facility	Biweekly, 30%	07/23 - 08/06	33%	In Compliance
JEWISH HEALTHCARE CENTER	WORCESTER	Nursing Facility	Biweekly, 30%	07/23 - 08/06	38%	In Compliance
JML CARE CENTER INC	FALMOUTH	Nursing Facility	Biweekly, 30%	07/23 - 08/06	92%	In Compliance
JOHN ADAMS HEALTHCARE CENTER	QUINCY	Nursing Facility	Weekly, 90%	07/30 - 08/06	100%	In Compliance
JOHN SCOTT HOUSE NURSING & REHABILITATION CENTER	BRAINTREE	Nursing Facility	Weekly, 90%	07/30 - 08/06	92%	In Compliance
JULIAN J LEVITT FAMILY NURSING HOME	LONGMEADOW	Nursing Facility	Weekly, 90%	07/30 - 08/06	96%	In Compliance
KATZMAN FAMILY CENTER FOR LIVING	CHELSEA	Nursing Facility	Weekly, 90%	07/30 - 08/06	95%	In Compliance
KEYSTONE CENTER	LEOMINSTER	Nursing Facility	Biweekly, 30%	07/23 - 08/06	100%	In Compliance
KIMBALL FARMS NURSING CARE CENTER	LENOX	Nursing Facility	Biweekly, 30%	07/23 - 08/06	35%	In Compliance
KNOLLWOOD NURSING CENTER	WORCESTER	Nursing Facility	Weekly, 90%	07/30 - 08/06	100%	In Compliance
LABELLE'S REST HOME	SHELBURNE	Rest Home	Biweekly, 30%	07/23 - 08/06	0%	Not In Compliance (Incomplete Reporting)
LAFAYETTE REHABILITATION & SKILLED NURSING FACILITY	MARBLEHEAD	Nursing Facility	Biweekly, 30%	07/23 - 08/06	40%	In Compliance
LAKEVIEW HOUSE SKLD NRSG AND RESIDENTIAL CARE FAC	HAVERHILL	Nursing Facility and Rest Home	Biweekly, 30%	07/23 - 08/06	36%	In Compliance
LANESSA EXTENDED CARE	WEBSTER	Nursing Facility	Biweekly, 30%	07/23 - 08/06	100%	In Compliance
LATHROP HOME	NORTHAMPTON	Rest Home	Biweekly, 30%	07/23 - 08/06	34%	In Compliance
LAUREL RIDGE REHAB AND SKILLED CARE CENTER	BOSTON	Nursing Facility	Biweekly, 30%	07/23 - 08/06	34%	In Compliance

Facility	City/Town	Facility Type	Testing Regimen	Testing Period	Staff Testing Percent	Compliance for Current Period
LEDGEWOOD REHABILITATION & SKILLED NURSING CENTER	BEVERLY	Nursing Facility	Weekly, 90%	07/30 - 08/06	93%	In Compliance
LEE HEALTHCARE	LEE	Nursing Facility	Biweekly, 30%	07/23 - 08/06	34%	In Compliance
LELAND HOME	WALTHAM	Rest Home	Biweekly, 30%	07/23 - 08/06	100%	In Compliance
LEONARD FLORENCE CENTER FOR LIVING	CHELSEA	Nursing Facility	Weekly, 90%	07/30 - 08/06	92%	In Compliance
LIBERTY COMMONS	CHATHAM	Nursing Facility	Biweekly, 30%	07/23 - 08/06	100%	In Compliance
LIFE CARE CENTER OF ACTON	ACTON	Nursing Facility	Weekly, 90%	07/30 - 08/06	0%	Not In Compliance
LIFE CARE CENTER OF ATTLEBORO	ATTLEBORO	Nursing Facility	Biweekly, 30%	07/23 - 08/06	0%	Not In Compliance (Incomplete Reporting)
LIFE CARE CENTER OF AUBURN	AUBURN	Nursing Facility	Biweekly, 30%	07/23 - 08/06	0%	Not In Compliance (Incomplete Reporting)
LIFE CARE CENTER OF LEOMINSTER	LEOMINSTER	Nursing Facility	Biweekly, 30%	07/23 - 08/06	48%	In Compliance
LIFE CARE CENTER OF MERRIMACK VALLEY	BILLERICA	Nursing Facility	Biweekly, 30%	07/23 - 08/06	100%	In Compliance
LIFE CARE CENTER OF NASHOBA VALLEY	LITTLETON	Nursing Facility	Biweekly, 30%	07/23 - 08/06	57%	In Compliance
LIFE CARE CENTER OF PLYMOUTH	PLYMOUTH	Nursing Facility	Biweekly, 30%	07/23 - 08/06	57%	In Compliance
LIFE CARE CENTER OF RAYNHAM	RAYNHAM	Nursing Facility	Biweekly, 30%	07/23 - 08/06	39%	In Compliance
LIFE CARE CENTER OF STONEHAM	STONEHAM	Nursing Facility	Biweekly, 30%	07/23 - 08/06	96%	In Compliance
LIFE CARE CENTER OF THE NORTH SHORE	LYNN	Nursing Facility	Weekly, 90%	07/30 - 08/06	91%	In Compliance
LIFE CARE CENTER OF THE SOUTH SHORE	SCITUATE	Nursing Facility	Biweekly, 30%	07/23 - 08/06	87%	In Compliance
LIFE CARE CENTER OF WEST BRIDGEWATER	WEST BRIDGEWATER	Nursing Facility	Weekly, 90%	07/30 - 08/06	88%	Not In Compliance
LIFE CARE CENTER OF WILBRAHAM	WILBRAHAM	Nursing Facility	Biweekly, 30%	07/23 - 08/06	0%	Not In Compliance (Incomplete Reporting)
LIGHTHOUSE NURSING CARE CENTER	REVERE	Nursing Facility	Biweekly, 30%	07/23 - 08/06	82%	In Compliance
LINCOLN HILL MANOR	SPENCER	Rest Home	Biweekly, 30%	07/23 - 08/06	37%	In Compliance
LINDA MANOR EXTENDED CARE FACILITY	NORTHAMPTION	Nursing Facility	Weekly, 90%	07/30 - 08/06	94%	In Compliance

Facility	City/Town	Facility Type	Testing Regimen	Testing Period	Staff Testing Percent	Compliance for Current Period
LINDEN PONDS	HINGHAM	Nursing Facility and Rest Home	Biweekly, 30%	07/23 - 08/06	62%	In Compliance
LONGMEADOW OF TAUNTON	TAUNTON	Nursing Facility	Biweekly, 30%	07/23 - 08/06	79%	In Compliance
LOOMIS LAKESIDE AT REEDS LANDING	SPRINGFIELD	Nursing Facility	Biweekly, 30%	07/23 - 08/06	92%	In Compliance
LUTHERAN REHABILITATION & SKILLED CARE CENTER	WORCESTER	Nursing Facility and Rest Home	Weekly, 90%	07/30 - 08/06	7%	Not In Compliance
LYDIA TAFT HOUSE	UXBRIDGE	Nursing Facility	Biweekly, 30%	07/23 - 08/06	37%	In Compliance
LYNN HOME FOR ELDERLY PERSONS	LYNN	Rest Home	Weekly, 90%	07/30 - 08/06	94%	In Compliance
LYNN SHORE REST HOME	LYNN	Rest Home	Biweekly, 30%	07/23 - 08/06	31%	In Compliance
M I NURSING & RESTORATIVE CENTER	LAWRENCE	Nursing Facility	Biweekly, 30%	07/23 - 08/06	98%	In Compliance
MADONNA MANOR NURSING HOME	NORTH ATTLEBORO	Nursing Facility	Weekly, 90%	07/30 - 08/06	97%	In Compliance
MAPLES REHABILITATION & NURSING CENTER	WRENTHAM	Nursing Facility	Weekly, 90%	07/30 - 08/06	91%	In Compliance
MAPLEWOOD REHAB AND NURSING	AMESBURY	Nursing Facility	Weekly, 90%	07/30 - 08/06	97%	In Compliance
MARIAN MANOR	BOSTON	Nursing Facility and Rest Home	Biweekly, 30%	07/23 - 08/06	57%	In Compliance
MARIAN MANOR OF TAUNTON	TAUNTON	Nursing Facility	Biweekly, 30%	07/23 - 08/06	100%	In Compliance
MARILLAC RESIDENCE	WELLESLEY	Rest Home	Weekly, 90%	07/30 - 08/06	96%	In Compliance
MARISTHILL NURSING & REHABILITATION CENTER	WALTHAM	Nursing Facility	Biweekly, 30%	07/23 - 08/06	100%	In Compliance
MARLBOROUGH HILLS REHABILITATION & HLTH CARE CTR	MARLBOROUGH	Nursing Facility	Biweekly, 30%	07/23 - 08/06	58%	In Compliance
MARY'S MEADOW AT PROVIDENCE PLACE	HOLYOKE	Nursing Facility	Weekly, 90%	07/30 - 08/06	95%	In Compliance
MARY ANN MORSE NURSING & REHABILITATION	NATICK	Nursing Facility	Biweekly, 30%	07/23 - 08/06	37%	In Compliance
MASCONOMET HEALTHCARE CENTER	TOPSFIELD	Nursing Facility	Weekly, 90%	07/30 - 08/06	100%	In Compliance
MATTAPAN HEALTH & REHABILITATION CENTER	BOSTON	Nursing Facility	Biweekly, 30%	07/23 - 08/06	100%	In Compliance
MAYFLOWER PLACE NURSING & REHABILITATION CENTER	YARMOUTH	Nursing Facility	Biweekly, 30%	07/23 - 08/06	99%	In Compliance

Facility	City/Town	Facility Type	Testing Regimen	Testing Period	Staff Testing Percent	Compliance for Current Period
MEADOW GREEN NURSING AND REHABILITATION CENTER	WALTHAM	Nursing Facility	Weekly, 90%	07/30 - 08/06	92%	In Compliance
MEADOWS OF CENTRAL MASSACHUSETTS (THE)	LEICESTER	Nursing Facility	Biweekly, 30%	07/23 - 08/06	0%	Not In Compliance (Incomplete Reporting)
MEDFORD REHABILITATION AND NURSING CENTER	MEDFORD	Nursing Facility	Weekly, 90%	07/30 - 08/06	97%	In Compliance
MEDWAY COUNTRY MANOR SKILLED NURSING & REHABILITATION	MEDWAY	Nursing Facility	Biweekly, 30%	07/23 - 08/06	100%	In Compliance
MELROSE HEALTHCARE	MELROSE	Nursing Facility	Biweekly, 30%	07/23 - 08/06	33%	In Compliance
MERRIMACK VALLEY HEALTH CENTER	AMESBURY	Nursing Facility	Biweekly, 30%	07/23 - 08/06	74%	In Compliance
MILFORD CENTER	MILFORD	Nursing Facility	Biweekly, 30%	07/23 - 08/06	74%	In Compliance
MILL POND REST HOME	ASHLAND	Rest Home	Biweekly, 30%	07/23 - 08/06	0%	Not In Compliance (Incomplete Reporting)
MONT MARIE REHABILITATION & HEALTHCARE CENTER	HOLYOKE	Nursing Facility	Biweekly, 30%	07/23 - 08/06	41%	In Compliance
MOUNT CARMEL CARE CENTER	LENOX	Nursing Facility	Biweekly, 30%	07/23 - 08/06	33%	In Compliance
MOUNT IDA REST HOME	NEWTON	Rest Home	Weekly, 90%	07/30 - 08/06	100%	In Compliance
MOUNT SAINT VINCENT CARE CENTER	HOLYOKE	Nursing Facility	Weekly, 90%	07/30 - 08/06	0%	Not In Compliance (Incomplete Reporting)
MT GREYLOCK EXTENDED CARE FACILITY	PITTSFIELD	Nursing Facility	Biweekly, 30%	07/23 - 08/06	37%	In Compliance
MT. PLEASANT HOME	BOSTON	Rest Home	Weekly, 90%	07/30 - 08/06	95%	In Compliance
NEMASKET HEALTHCARE CENTER	MIDDLEBOROUGH	Nursing Facility	Weekly, 90%	07/30 - 08/06	92%	In Compliance
NEVILLE CENTER AT FRESH POND FOR NURSING & REHAB	CAMBRIDGE	Nursing Facility	Biweekly, 30%	07/23 - 08/06	100%	In Compliance
NEVINS NURSING & REHABILITATION CENTER	METHUEN	Nursing Facility	Biweekly, 30%	07/23 - 08/06	55%	In Compliance
NEW BEDFORD JEWISH CONVALESCENT HOME, INC	NEW BEDFORD	Nursing Facility	Biweekly, 30%	07/23 - 08/06	36%	In Compliance

Facility	City/Town	Facility Type	Testing Regimen	Testing Period	Staff Testing Percent	Compliance for Current Period
NEW ENGLAND HOMES FOR THE DEAF, INC	DANVERS	Nursing Facility and Rest Home	Biweekly, 30%	07/23 - 08/06	44%	In Compliance
NEW ENGLAND PEDIATRIC CARE	BILLERICA	Nursing Facility	Biweekly, 30%	07/23 - 08/06	34%	In Compliance
NEWBURYPORT SOCIETY - OF AGED MEN	NEWBURYPORT	Rest Home	Biweekly, 30%	07/23 - 08/06	100%	In Compliance
NEWTON WELLESLEY CENTER FOR ALZHEIMER'S CARE	WELLESLEY	Nursing Facility	Weekly, 90%	07/30 - 08/06	93%	In Compliance
NORTH ADAMS COMMONS NURSING & REHABILITATION CENTER	NORTH ADAMS	Nursing Facility	Biweekly, 30%	07/23 - 08/06	34%	In Compliance
NORTH END REHABILITATION AND HEALTHCARE CENTER	BOSTON	Nursing Facility	Weekly, 90%	07/30 - 08/06	92%	In Compliance
NORTHWOOD REHABILITATION & HEALTHCARE CENTER	LOWELL	Nursing Facility	Weekly, 90%	07/30 - 08/06	98%	In Compliance
NORWOOD HEALTHCARE	NORWOOD	Nursing Facility	Biweekly, 30%	07/23 - 08/06	32%	In Compliance
NOTRE DAME LONG TERM CARE CENTER	WORCESTER	Nursing Facility	Weekly, 90%	07/30 - 08/06	96%	In Compliance
OAK KNOLL HEALTHCARE CENTER	FRAMINGHAM	Nursing Facility	Weekly, 90%	07/30 - 08/06	100%	In Compliance
OAKDALE REHABILITATION & SKILLED NURSING CENTER	WEST BOYLSTON	Nursing Facility	Biweekly, 30%	07/23 - 08/06	39%	In Compliance
OAKHILL HEALTHCARE	MIDDLEBOROUGH	Nursing Facility	Biweekly, 30%	07/23 - 08/06	33%	In Compliance
OAKS, THE	NEW BEDFORD	Nursing Facility	Biweekly, 30%	07/23 - 08/06	34%	In Compliance
OASIS AT DODGE PARK	WORCESTER	Rest Home	Weekly, 90%	07/30 - 08/06	94%	In Compliance
ODD FELLOWS HOME OF MASSACHUSETTS	WORCESTER	Nursing Facility	Weekly, 90%	07/30 - 08/06	27%	Not In Compliance
OOSTERMAN'S MELROSE REST HOME, INC	MELROSE	Rest Home	Weekly, 90%	07/30 - 08/06	0%	Not In Compliance (Incomplete Reporting)
OUR ISLAND HOME	NANTUCKET	Nursing Facility	Biweekly, 30%	07/23 - 08/06	35%	In Compliance
OUR LADYS HAVEN OF FAIRHAVEN INC	FAIRHAVEN	Nursing Facility	Biweekly, 30%	07/23 - 08/06	41%	In Compliance
OVERLOOK MASONIC HEALTH CENTER	CHARLTON	Nursing Facility and Rest Home	Weekly, 90%	07/30 - 08/06	97%	In Compliance
OXFORD REHABILITATION & HEALTH CARE CENTER, THE	HAVERHILL	Nursing Facility	Biweekly, 30%	07/23 - 08/06	100%	In Compliance

Facility	City/Town	Facility Type	Testing Regimen	Testing Period	Staff Testing Percent	Compliance for Current Period
PALM SKILLED NRSING CR & CTR FOR REHAB EXCELLENCE	CHELMSFORD	Nursing Facility	Biweekly, 30%	07/23 - 08/06	45%	In Compliance
PALMER HEALTHCARE CENTER	PALMER	Nursing Facility	Biweekly, 30%	07/23 - 08/06	62%	In Compliance
PARK AVENUE HEALTH CENTER	ARLINGTON	Nursing Facility	Biweekly, 30%	07/23 - 08/06	53%	In Compliance
PARK PLACE REHABILITATION & SKILLED CARE CENTER	BOSTON	Nursing Facility	Biweekly, 30%	07/23 - 08/06	41%	In Compliance
PARKWAY HEALTH AND REHABILITATION CENTER	BOSTON	Nursing Facility	Biweekly, 30%	07/23 - 08/06	100%	In Compliance
PARSONS HILL REHABILITATION & HEALTH CARE CENTER	WORCESTER	Nursing Facility	Biweekly, 30%	07/23 - 08/06	100%	In Compliance
PAVILION, THE	BARNSTABLE	Nursing Facility	Biweekly, 30%	07/23 - 08/06	42%	In Compliance
PENACOOK PLACE, INC	HAVERHILL	Nursing Facility	Biweekly, 30%	07/23 - 08/06	37%	In Compliance
PENNY LANE	FITCHBURG	Rest Home	Biweekly, 30%	07/23 - 08/06	0%	Not In Compliance (Incomplete Reporting)
PETTEE HOUSE	NEWTON	Rest Home	Biweekly, 30%	07/23 - 08/06	88%	In Compliance
PHILLIPS MANOR NURSING HOME	LYNN	Nursing Facility	Biweekly, 30%	07/23 - 08/06	0%	Not In Compliance (Incomplete Reporting)
PILGRIM REHABILITATION & SKILLED NURSING CENTER	PEABODY	Nursing Facility	Weekly, 90%	07/30 - 08/06	95%	In Compliance
PINE KNOLL NURSING CENTER	LEXINGTON	Nursing Facility	Biweekly, 30%	07/23 - 08/06	0%	Not In Compliance (Incomplete Reporting)
PLEASANT ACRES REST HOME LLC	WORCESTER	Rest Home	Biweekly, 30%	07/23 - 08/06	44%	In Compliance
PLEASANT BAY OF BREWSTER REHAB CENTER	BREWSTER	Nursing Facility	Weekly, 90%	07/30 - 08/06	100%	In Compliance
PLEASANT STREET REST HOME	ATTLEBORO	Rest Home	Weekly, 90%	07/30 - 08/06	0%	Not In Compliance (Incomplete Reporting)
PLYMOUTH HARBORSIDE HEALTHCARE	PLYMOUTH	Nursing Facility	Biweekly, 30%	07/23 - 08/06	35%	In Compliance

Facility	City/Town	Facility Type	Testing Regimen	Testing Period	Staff Testing Percent	Compliance for Current Period
PLYMOUTH REHABILITATION & HEALTH CARE CENTER	PLYMOUTH	Nursing Facility	Biweekly, 30%	07/23 - 08/06	34%	In Compliance
POET'S SEAT HEALTH CARE CENTER	GREENFIELD	Nursing Facility	Biweekly, 30%	07/23 - 08/06	44%	In Compliance
POND HOME	WRENTHAM	Rest Home	Weekly, 90%	07/30 - 08/06	95%	In Compliance
POPE NURSING HOME	WEYMOUTH	Nursing Facility	Biweekly, 30%	07/23 - 08/06	100%	In Compliance
PORT HEALTHCARE CENTER	NEWBURYPORT	Nursing Facility	Biweekly, 30%	07/23 - 08/06	41%	In Compliance
PRESCOTT HOUSE	NORTH ANDOVER	Nursing Facility	Weekly, 90%	07/30 - 08/06	27%	Not In Compliance
PRESENTATION REHAB AND SKILLED CARE CENTER	BOSTON	Nursing Facility	Weekly, 90%	07/30 - 08/06	93%	In Compliance
PROVIDENCE HOUSE	KINGSTON	Rest Home	Weekly, 90%	07/30 - 08/06	0%	Not In Compliance (Incomplete Reporting)
QUABBIN VALLEY HEALTHCARE	ATHOL	Nursing Facility	Weekly, 90%	07/30 - 08/06	31%	Not In Compliance
QUABOAG REHABILITATION & SKILLED CARE FACILITY	WEST BROOKFIELD	Nursing Facility	Weekly, 90%	07/30 - 08/06	100%	In Compliance
QUEEN ANNE NURSING HOME, INC	HINGHAM	Nursing Facility	Weekly, 90%	07/30 - 08/06	93%	In Compliance
QUINCY HEALTH AND REHABILITATION CENTER LLC	QUINCY	Nursing Facility	Biweekly, 30%	07/23 - 08/06	68%	In Compliance
REHABILITATION & NURSING CENTER AT EVERETT (THE)	EVERETT	Nursing Facility	Weekly, 90%	07/30 - 08/06	94%	In Compliance
RESERVOIR CENTER FOR HEALTH & REHABILITATION, THE	MARLBOROUGH	Nursing Facility	Weekly, 90%	07/30 - 08/06	94%	In Compliance
REVOLUTION CHARLWELL	NORWOOD	Nursing Facility	Biweekly, 30%	07/23 - 08/06	0%	Not In Compliance (Incomplete Reporting)
REVOLUTION KIMWELL	FALL RIVER	Nursing Facility	Weekly, 90%	07/30 - 08/06	0%	Not In Compliance (Incomplete Reporting)
RIVER TERRACE REHABILITATION AND HEALTHCARE CTR	LANCASTER	Nursing Facility	Biweekly, 30%	07/23 - 08/06	54%	In Compliance
RIVER VALLEY REST HOME	NORTHAMPTON	Rest Home	Biweekly, 30%	07/23 - 08/06	71%	In Compliance

Facility	City/Town	Facility Type	Testing Regimen	Testing Period	Staff Testing Percent	Compliance for Current Period
RIVERBEND OF SOUTH NATICK	NATICK	Nursing Facility	Biweekly, 30%	07/23 - 08/06	48%	In Compliance
RIVERCREST LONG TERM CARE	CONCORD	Nursing Facility and Rest Home	Biweekly, 30%	07/23 - 08/06	100%	In Compliance
ROCKRIDGE/LAUREL PARK	NORTHAMPTON	Rest Home	Biweekly, 30%	07/23 - 08/06	0%	Not In Compliance (Incomplete Reporting)
ROSEWOOD MANOR REST HOME	HARWICH	Rest Home	Weekly, 90%	07/30 - 08/06	100%	In Compliance
ROYAL AT WAYLAND REHABILITATION & NURSING CENTER	WAYLAND	Nursing Facility	Biweekly, 30%	07/23 - 08/06	0%	Not In Compliance (Incomplete Reporting)
ROYAL BRAINTREE NURSING AND REHABILITATION CENTER	BRAINTREE	Nursing Facility	Weekly, 90%	07/30 - 08/06	100%	In Compliance
ROYAL CAPE COD NURSING & REHABILITATION CENTER	BOURNE	Nursing Facility	Biweekly, 30%	07/23 - 08/06	35%	In Compliance
ROYAL MEADOW VIEW CENTER	NORTH READING	Nursing Facility	Weekly, 90%	07/30 - 08/06	100%	In Compliance
ROYAL MEGANSETT NURSING & REHABILITATION	FALMOUTH	Nursing Facility and Rest Home	Biweekly, 30%	07/23 - 08/06	100%	In Compliance
ROYAL NORWELL NURSING & REHABILITATION CENTER LLC	NORWELL	Nursing Facility	Biweekly, 30%	07/23 - 08/06	38%	In Compliance
ROYAL NURSING CENTER, LLC	FALMOUTH	Nursing Facility	Biweekly, 30%	07/23 - 08/06	36%	In Compliance
ROYAL OF COTUIT	MASHPEE	Nursing Facility	Biweekly, 30%	07/23 - 08/06	41%	In Compliance
ROYAL OF FAIRHAVEN NURSING CENTER	FAIRHAVEN	Nursing Facility and Rest Home	Biweekly, 30%	07/23 - 08/06	29%	Not In Compliance
ROYAL WOOD MILL CENTER	LAWRENCE	Nursing Facility	Biweekly, 30%	07/23 - 08/06	35%	In Compliance
SACHEM CENTER FOR HEALTH & REHABILITATION	EAST BRIDGEWATER	Nursing Facility	Biweekly, 30%	07/23 - 08/06	97%	In Compliance
SACRED HEART NURSING HOME	NEW BEDFORD	Nursing Facility	Biweekly, 30%	07/23 - 08/06	38%	In Compliance
SAINT LUKE'S HOME	SPRINGFIELD	Rest Home	Biweekly, 30%	07/23 - 08/06	0%	Not In Compliance (Incomplete Reporting)
SALEM REHAB CENTER	SALEM	Nursing Facility	Weekly, 90%	07/30 - 08/06	93%	In Compliance

Facility	City/Town	Facility Type	Testing Regimen	Testing Period	Staff Testing Percent	Compliance for Current Period
SANCTA MARIA NURSING FACILITY	CAMBRIDGE	Nursing Facility	Biweekly, 30%	07/23 - 08/06	97%	In Compliance
SARAH BRAYTON NURSING CARE CTR	FALL RIVER	Nursing Facility	Weekly, 90%	07/30 - 08/06	93%	In Compliance
SAUGUS REHAB AND NURSING	SAUGUS	Nursing Facility	Biweekly, 30%	07/23 - 08/06	0%	Not In Compliance (Incomplete Reporting)
SAVOY NURSING & REHAB CTR	NEW BEDFORD	Nursing Facility	Biweekly, 30%	07/23 - 08/06	51%	In Compliance
SEA VIEW CONVALESCENT AND NURSING HOME	ROWLEY	Nursing Facility	Biweekly, 30%	07/23 - 08/06	100%	In Compliance
SEACOAST NURSING & REHABILITATION CENTER INC	GLOUCESTER	Nursing Facility	Weekly, 90%	07/30 - 08/06	93%	In Compliance
SERENITY HILL NURSING CENTER	WRENTHAM	Nursing Facility	Biweekly, 30%	07/23 - 08/06	36%	In Compliance
SERENITY REST HOME, LLC	MIDDLEBOROUGH	Rest Home	Weekly, 90%	07/30 - 08/06	0%	Not In Compliance (Incomplete Reporting)
SETH MANN 2ND HME FOR AGED/INFI WOM	RANDOLPH	Rest Home	Biweekly, 30%	07/23 - 08/06	0%	Not In Compliance (Incomplete Reporting)
SEVEN HILLS PEDIATRIC CENTER	GROTON	Nursing Facility	Biweekly, 30%	07/23 - 08/06	34%	In Compliance
SHERRILL HOUSE	BOSTON	Nursing Facility	Weekly, 90%	07/30 - 08/06	100%	In Compliance
SHREWSBURY NURSING & REHABILITATION CENTER	SHREWSBURY	Nursing Facility	Weekly, 90%	07/30 - 08/06	1%	Not In Compliance
SIPPICAN HEALTHCARE CENTER	MARION	Nursing Facility	Weekly, 90%	07/30 - 08/06	99%	In Compliance
SIXTEEN ACRES HEALTHCARE CENTER	SPRINGFIELD	Nursing Facility	Weekly, 90%	07/30 - 08/06	98%	In Compliance
SKILLED NURSING FACILITY AT NORTH HILL (THE)	NEEDHAM	Nursing Facility	Weekly, 90%	07/30 - 08/06	96%	In Compliance
SOMERSET RIDGE CENTER	SOMERSET	Nursing Facility	Biweekly, 30%	07/23 - 08/06	0%	Not In Compliance (Incomplete Reporting)
SOPHIA SNOW HOUSE, INC.	BOSTON	Rest Home	Biweekly, 30%	07/23 - 08/06	0%	Not In Compliance (Incomplete Reporting)

Facility	City/Town	Facility Type	Testing Regimen	Testing Period	Staff Testing Percent	Compliance for Current Period
SOUTH COVE MANOR NURSING & REHABILITATION CENTER	QUINCY	Nursing Facility	Biweekly, 30%	07/23 - 08/06	0%	Not In Compliance (Incomplete Reporting)
SOUTH DENNIS HEALTHCARE	DENNIS	Nursing Facility	Biweekly, 30%	07/23 - 08/06	31%	In Compliance
SOUTHBRIDGE REHABILITATION & HEALTH CARE CENTER	SOUTHBRIDGE	Nursing Facility	Biweekly, 30%	07/23 - 08/06	64%	In Compliance
SOUTHEAST HEALTH CARE CENTER	EASTON	Nursing Facility	Biweekly, 30%	07/23 - 08/06	100%	In Compliance
SOUTHPOINTE REHAB CENTER	FALL RIVER	Nursing Facility	Weekly, 90%	07/30 - 08/06	95%	In Compliance
SOUTHSHORE HEALTH CARE CENTER	ROCKLAND	Nursing Facility	Biweekly, 30%	07/23 - 08/06	100%	In Compliance
SOUTHWOOD AT NORWELL NURSING CTR	NORWELL	Nursing Facility	Biweekly, 30%	07/23 - 08/06	64%	In Compliance
SPAULDING NURSING & THERAPY CENTER - BRIGHTON	BOSTON	Nursing Facility	Weekly, 90%	07/30 - 08/06	94%	In Compliance
SPRINGSIDE REHABILITATION AND SKILLED CARE CENTER	PITTSFIELD	Nursing Facility	Weekly, 90%	07/30 - 08/06	93%	In Compliance
ST CAMILLUS HEALTH CENTER	NORTHBRIDGE	Nursing Facility	Biweekly, 30%	07/23 - 08/06	50%	In Compliance
ST FRANCIS REHABILITATION & NURSING CENTER	WORCESTER	Nursing Facility	Biweekly, 30%	07/23 - 08/06	45%	In Compliance
ST JOSEPH MANOR HEALTH CARE INC	BROCKTON	Nursing Facility	Weekly, 90%	07/30 - 08/06	96%	In Compliance
ST JOSEPH REHAB & NURSING CARE CENTER	BOSTON	Nursing Facility	Biweekly, 30%	07/23 - 08/06	89%	In Compliance
ST MARY HEALTH CARE CENTER	WORCESTER	Nursing Facility	Biweekly, 30%	07/23 - 08/06	100%	In Compliance
ST PATRICK'S MANOR	FRAMINGHAM	Nursing Facility	Weekly, 90%	07/30 - 08/06	81%	Not In Compliance
ST. CHRETIENNE RETIREMENT RES.	MARLBOROUGH	Rest Home	Biweekly, 30%	07/23 - 08/06	81%	In Compliance
ST. JOSEPH'S ABBEY RES.CARE FAC INC.	SPENCER	Rest Home	Weekly, 90%	07/30 - 08/06	0%	Not In Compliance (Incomplete Reporting)
ST. JULIE BILLIART RES. CARE CTR.	IPSWICH	Rest Home	Biweekly, 30%	07/23 - 08/06	36%	In Compliance
STERLING VILLAGE	STERLING	Nursing Facility	Weekly, 90%	07/30 - 08/06	92%	In Compliance
STONE REHABILITATION AND SENIOR LIVING	NEWTON	Nursing Facility	Weekly, 90%	07/30 - 08/06	92%	In Compliance
STONEHEDGE HEALTH CARE CENTER	BOSTON	Nursing Facility	Biweekly, 30%	07/23 - 08/06	94%	In Compliance

Facility	City/Town	Facility Type	Testing Regimen	Testing Period	Staff Testing Percent	Compliance for Current Period
SUDBURY PINES EXTENDED CARE	SUDBURY	Nursing Facility	Biweekly, 30%	07/23 - 08/06	31%	In Compliance
SUNNY ACRES NURSING HOME	CHELMSFORD	Nursing Facility	Biweekly, 30%	07/23 - 08/06	88%	In Compliance
SUTTON HILL CENTER	NORTH ANDOVER	Nursing Facility	Biweekly, 30%	07/23 - 08/06	100%	In Compliance
SWEET BROOK OF WILLIAMSTOWN REHABILITATION & N CTR	WILLIAMSTOWN	Nursing Facility	Biweekly, 30%	07/23 - 08/06	0%	Not In Compliance (Incomplete Reporting)
THE GERMAN HOME	LAWRENCE	Rest Home	Biweekly, 30%	07/23 - 08/06	0%	Not In Compliance (Incomplete Reporting)
THE WILLOWS AT WORCESTER	WORCESTER	Rest Home	Biweekly, 30%	07/23 - 08/06	63%	In Compliance
THOMAS UPHAM HOUSE	MEDFIELD	Nursing Facility	Biweekly, 30%	07/23 - 08/06	43%	In Compliance
TIMBERLYN HEIGHTS NURSING AND REHABILITATION	GREAT BARRINGTON	Nursing Facility	Biweekly, 30%	07/23 - 08/06	31%	In Compliance
TIMOTHY DANIELS HOUSE	HOLLISTON	Nursing Facility	Biweekly, 30%	07/23 - 08/06	30%	In Compliance
TOWN AND COUNTRY HEALTH CARE CENTER	LOWELL	Nursing Facility	Weekly, 90%	07/30 - 08/06	100%	In Compliance
TREMONT HEALTH CARE CENTER	WAREHAM	Nursing Facility	Biweekly, 30%	07/23 - 08/06	41%	In Compliance
TWIN OAKS REHAB AND NURSING	DANVERS	Nursing Facility	Biweekly, 30%	07/23 - 08/06	0%	Not In Compliance (Incomplete Reporting)
VERO HEALTH & REHAB OF HAMPDEN	HAMPDEN	Nursing Facility	Weekly, 90%	07/30 - 08/06	0%	Not In Compliance
VERO HEALTH & REHAB OF SOUTH HADLEY	SOUTH HADLEY	Nursing Facility	Biweekly, 30%	07/23 - 08/06	100%	In Compliance
VERO HEALTH & REHAB OF WILBRAHAM	WILBRAHAM	Nursing Facility	Biweekly, 30%	07/23 - 08/06	43%	In Compliance
VICTORIA HAVEN NURSING FACILITY	NORWOOD	Nursing Facility	Biweekly, 30%	07/23 - 08/06	31%	In Compliance
VILLAGE R.H. 2 OF BROCKTON	BROCKTON	Rest Home	Biweekly, 30%	07/23 - 08/06	0%	Not In Compliance (Incomplete Reporting)
VILLAGE REST HOME OF EASTON	EASTON	Rest Home	Biweekly, 30%	07/23 - 08/06	0%	Not In Compliance (Incomplete Reporting)
VILLAGE REST HOME OF LEOMINSTER	LEOMINSTER	Rest Home	Biweekly, 30%	07/23 - 08/06	0%	Not In Compliance

Facility	City/Town	Facility Type	Testing Regimen	Testing Period	Staff Testing Percent	Compliance for Current Period
WACHUSETT MANOR	GARDNER	Nursing Facility	Biweekly, 30%	07/23 - 08/06	42%	In Compliance
WAKEFIELD CENTER	WAKEFIELD	Nursing Facility	Biweekly, 30%	07/23 - 08/06	100%	In Compliance
WALPOLE HEALTHCARE	WALPOLE	Nursing Facility	Biweekly, 30%	07/23 - 08/06	36%	In Compliance
WAREHAM HEALTHCARE	WAREHAM	Nursing Facility	Biweekly, 30%	07/23 - 08/06	30%	In Compliance
WATERTOWN HEALTH CENTER	WATERTOWN	Nursing Facility	Biweekly, 30%	07/23 - 08/06	48%	In Compliance
WATERVIEW LODGE LLC, REHABILITATION & HEALTHCARE	ASHLAND	Nursing Facility	Weekly, 90%	07/30 - 08/06	97%	In Compliance
WEBSTER MANOR REHABILITATION & HEALTH CARE CENTER	WEBSTER	Nursing Facility	Weekly, 90%	07/30 - 08/06	100%	In Compliance
WEBSTER PARK REHABILITATION AND HEALTHCARE CENTER	ROCKLAND	Nursing Facility	Biweekly, 30%	07/23 - 08/06	100%	In Compliance
WEDGEMERE HEALTHCARE	TAUNTON	Nursing Facility	Biweekly, 30%	07/23 - 08/06	38%	In Compliance
WEST NEWTON HEALTHCARE	NEWTON	Nursing Facility	Biweekly, 30%	07/23 - 08/06	40%	In Compliance
WEST REVERE HEALTH CENTER	REVERE	Nursing Facility	Weekly, 90%	07/30 - 08/06	99%	In Compliance
WEST ROXBURY HEALTH & REHABILITATION CENTER	BOSTON	Nursing Facility	Biweekly, 30%	07/23 - 08/06	34%	In Compliance
WEST SIDE HOUSE LTC FACILITY	WORCESTER	Nursing Facility	Biweekly, 30%	07/23 - 08/06	100%	In Compliance
WESTBOROUGH HEALTHCARE	WESTBOROUGH	Nursing Facility	Biweekly, 30%	07/23 - 08/06	100%	In Compliance
WESTFIELD CENTER	WESTFIELD	Nursing Facility	Biweekly, 30%	07/23 - 08/06	88%	In Compliance
WESTFIELD GARDENS NURSING AND REHAB	WESTFIELD	Nursing Facility	Biweekly, 30%	07/23 - 08/06	29%	Not In Compliance
WESTFORD HOUSE	WESTFORD	Nursing Facility	Biweekly, 30%	07/23 - 08/06	43%	In Compliance
WESTVIEW REST HOME	EAST BRIDGEWATER	Rest Home	Biweekly, 30%	07/23 - 08/06	50%	In Compliance
WHITTIER BRADFORD TRANSITIONAL CARE UNIT	HAVERHILL	Nursing Facility	Biweekly, 30%	07/23 - 08/06	0%	Not In Compliance (Incomplete Reporting)
WHITTIER WESTBOROUGH TRANSITIONAL CARE UNIT	WESTBOROUGH	Nursing Facility	Biweekly, 30%	07/23 - 08/06	52%	In Compliance
WILLIAMSTOWN COMMONS NURSING & REHAB	WILLIAMSTOWN	Nursing Facility	Weekly, 90%	07/30 - 08/06	95%	In Compliance

Facility	City/Town	Facility Type	Testing Regimen	Testing Period	Staff Testing Percent	Compliance for Current Period
WILLIMANSETT CENTER EAST	CHICOPEE	Nursing Facility	Biweekly, 30%	07/23 - 08/06	100%	In Compliance
WILLIMANSETT CENTER WEST	CHICOPEE	Nursing Facility	Weekly, 90%	07/30 - 08/06	92%	In Compliance
WILLOW MANOR	LOWELL	Nursing Facility	Biweekly, 30%	07/23 - 08/06	100%	In Compliance
WILLOWBROOK MANOR REST HOME	MILLIS	Rest Home	Biweekly, 30%	07/23 - 08/06	0%	Not In Compliance (Incomplete Reporting)
WILMINGTON REHAB CENTER	WILMINGTON	Nursing Facility	Biweekly, 30%	07/23 - 08/06	67%	In Compliance
WINCHESTER NURSING CENTER, INC	WINCHESTER	Nursing Facility	Weekly, 90%	07/30 - 08/06	97%	In Compliance
WINDEMERE NURSING & REHAB CTR ON MARTHAS VINEYARD	OAK BLUFFS	Nursing Facility and Rest Home	Biweekly, 30%	07/23 - 08/06	35%	In Compliance
WINDSOR NURSING & RETIREMENT HOME	YARMOUTH	Nursing Facility	Weekly, 90%	07/30 - 08/06	90%	In Compliance
WINGATE AT CHESTNUT HILL	BROOKLINE	Nursing Facility	Biweekly, 30%	07/23 - 08/06	29%	Not In Compliance
WINGATE AT HARWICH	HARWICH	Nursing Facility	Biweekly, 30%	07/23 - 08/06	14%	Not In Compliance
WINGATE AT HAVERHILL	HAVERHILL	Nursing Facility	Biweekly, 30%	07/23 - 08/06	36%	In Compliance
WINGATE AT NEEDHAM	NEEDHAM	Nursing Facility	Weekly, 90%	07/30 - 08/06	93%	In Compliance
WINGATE AT NORTON	NORTON	Nursing Facility	Biweekly, 30%	07/23 - 08/06	36%	In Compliance
WINGATE AT SHARON	SHARON	Nursing Facility	Biweekly, 30%	07/23 - 08/06	0%	Not In Compliance (Incomplete Reporting)
WINGATE AT SILVER LAKE	KINGSTON	Nursing Facility	Biweekly, 30%	07/23 - 08/06	100%	In Compliance
WINGATE AT WESTON	WESTON	Nursing Facility	Weekly, 90%	07/30 - 08/06	0%	Not In Compliance (Incomplete Reporting)
WINTER HILL REST HOME	WORCESTER	Rest Home	Biweekly, 30%	07/23 - 08/06	0%	Not In Compliance (Incomplete Reporting)
WOBURN NURSING CENTER, INC	WOBURN	Nursing Facility	Weekly, 90%	07/30 - 08/06	98%	In Compliance
WORCESTER HEALTH CENTER	WORCESTER	Nursing Facility	Biweekly, 30%	07/23 - 08/06	45%	In Compliance
WORCESTER REHABILITATION & HEALTH CARE CENTER	WORCESTER	Nursing Facility	Weekly, 90%	07/30 - 08/06	90%	In Compliance





#### Massachusetts Department of Public Health COVID-19 Dashboard

### **Infection Control Surveys**

DPH serves as the State Survey Agency (SA) that submits COVID-19 nursing home data on behalf of Massachusetts to the Centers for Medicare & Medicaid Services (CMS). As outlined in the <u>June 1<sup>st</sup> CMS memorandum</u> CMS updated its COVID-19 reporting requirements to ensure 100% of Medicare- and Medicaid-certified nursing homes receive on-site review to mitigate the spread of COVID-19. Reporting requirements apply *only* to Medicare- and Medicaid-certified nursing homes, not *all* facilities in the state.

Multiple Surveys Explained: CMS requires states perform COVID-19 survey activities in addition to completing the required Focused Infection Control surveys of 100% of Medicare- and Medicaid-certified nursing homes by July 31, 2020. In addition, CMS requires states perform on-site infection control surveys within three-to-five days of identification of any nursing home with three or more new COVID-19 suspected and confirmed cases since their last National Healthcare Safety Network (NHSN) COVID-19 report or any nursing home in which one confirmed resident case is present in a facility that was previously COVID-free.

#### **Deficiencies Explained:**

- The **severity** level reflects the impact of the deficiency and is categorized by four levels of harm.
- The **scope** level of a deficiency reflects how many residents were affected by the deficiency.
- For each deficiency, the DPH survey team determines the level of harm (**severity**) to the resident or resident(s) involved and then determines the **scope** of the problem within the nursing home.
- The team assigns an alphabetical Severity and Scope value to the deficiency. In the report below, the alphabetical values are A
  through L. Values closer to A signify lower scope and severity. Values closer to L (i.e. G or higher) signify higher scope and severity.
- The key at the bottom of each page indicates the level of deficiencies reported, which corresponds to dots of different colors: Green = Deficiency-free survey; Yellow = D-level deficiency; Pink = E/F-level deficiency; Red = G or higher

349 facilities received a combined total of 471 Infection Control Surveys.	
As of July 24, 2020, 471 surveys were finalized and results mailed to facilities. Of those 4	'1 surveys:

As of July 24, 2020, 471 surveys were infalled and results mailed to	o lacilities. Of those 471 surveys.
New Surveys With 2 Deficiencies	2 Facilities
New Surveys With 1 Deficiencies	71 Facilities
New Surveys With 0 Deficiencies	398 Facilities

The Centers for Medicare and Medicaid Services (CMS) requires infection control surveys to be conducted at all Medicare- and Medicaid-certified nursing homes as defined in the following link: https://www.cms.gov/files/document/qso-20-31-all.pdf. DPH conducts these surveys on behalf of CMS.

Some facilities that meet certain CMS requirements have been surveyed more than once. Follow-up infection control surveys must be conducted within three-to-five days when: (1) one confirmed COVID-19 case is reported in a nursing home that previously did not have any COVID-19 cases, and (2) three or more new suspected and confirmed cases are reported in nursing homes in one week that had previously reported a case.

Reflects surveys processed between June 1, 2020 and July 24, 2020 471 Surveys completed and mailed as of July 24, 2020		KEY: Green = D	eficiency-free survey; Ye	ellow = D-level deficier	ncy; Pink = E/F-level		
Survey	uly 24, 2020	Most Recent Survey First					
Facility Name	Town	1	2	3	4		
ABERJONA NURSING CENTER, INC	WINCHESTER						
ACADEMY MANOR	ANDOVER						
ADVINIA CARE AT PROVINCETOWN	PROVINCETOWN						
ADVOCATE HEALTHCARE OF EAST BOSTON, LLC	BOSTON						
AGAWAM HEALTHCARE	AGAWAM						
ALDEN COURT NURSING CARE & REHABILITATION CENTER	FAIRHAVEN						
ALLIANCE HEALTH AT ABBOTT	LYNN						
ALLIANCE HEALTH AT BALDWINVILLE	TEMPLETON						
ALLIANCE HEALTH AT BRAINTREE	BRAINTREE						
ALLIANCE HEALTH AT DEVEREUX	MARBLEHEAD						
ALLIANCE HEALTH AT MARIE ESTHER	MARLBOROUGH						
ALLIANCE HEALTH AT MARINA BAY	QUINCY						
ALLIANCE HEALTH AT WEST ACRES	BROCKTON						
APPLE VALLEY CENTER	AYER						
ARMENIAN NURSING & REHABILITATION CENTER	BOSTON						
ATTLEBORO HEALTHCARE	ATTLEBORO						
BAKER-KATZ SKILLED NURSING AND REHABILITATION CTR	HAVERHILL						
BAYPATH AT DUXBURY NURSING & REHABILITATION CTR	DUXBURY						
BEAR HILL HEALTHCARE AND REHABILITATION CENTER	STONEHAM						
BEAR MOUNTAIN AT ANDOVER	ANDOVER						
BEAR MOUNTAIN AT READING	READING						
BEAR MOUNTAIN AT SUDBURY	SUDBURY						
BEAR MOUNTAIN AT WEST SPRINGFIELD	WEST SPRINGFIELD						
BEAR MOUNTAIN AT WORCESTER	WORCESTER						
BEAUMONT AT UNIVERSITY CAMPUS	WORCESTER						

BEAUMONT REHAB & SKILLED NURSING CTR - NATICK  BEAUMONT REHAB & SKILLED NURSING CTR - NORTHBORO  NORTHBOROUGH	
BEAUMONT REHAB & SKILLED NURSING CTR - NORTHBRIDGE NORTHBRIDGE	
BEAUMONT REHAB & SKILLED NURSING CTR - WESTBORO WESTBOROUGH	
BELMONT MANOR NURSING HOME, IN BELMONT	
BELVIDERE HEALTHCARE CENTER LOWELL	
BENCHMARK SNR LIVING AT THE COMMONS IN LINCOLN SNF LINCOLN	
BENJAMIN HEALTHCARE CENTER BOSTON	
BERKELEY RETIREMENT HOME,THE LAWRENCE	
BERKSHIRE PLACE PITTSFIELD	
BERKSHIRE REHABILITATION & SKILLED CARE CENTER SANDISFIELD	
BETHANY SKILLED NURSING FACILITY FRAMINGHAM	
BLAIRE HOUSE OF MILFORD MILFORD	
BLAIRE HOUSE OF TEWKSBURY TEWKSBURY	
BLAIRE HOUSE OF WORCESTER WORCESTER	
BLUE HILLS HEALTH AND REHABILITATION CENTER STOUGHTON	
BLUEBERRY HILL REHABILITATION AND HEALTHCARE CTR BEVERLY	
BOSTON HOME, INC (THE) BOSTON	
BOSTONIAN NURSING CARE & REHABILITATION CTR, THE BOSTON	
BRAINTREE MANOR HEALTHCARE BRAINTREE	
BRANDON WOODS OF DARTMOUTH DARTMOUTH	
BRANDON WOODS OF NEW BEDFORD NEW BEDFORD	
BRENTWOOD REHABILITATION AND HEALTHCARE CTR (THE)  DANVERS	
BRIARWOOD REHABILITATION & HEALTHCARE CENTER NEEDHAM	
BRIDGEWATER NURSING HOME BRIDGEWATER	
BRIGHAM HEALTH AND REHABILITATION CENTER NEWBURYPORT	
BRIGHTON HOUSE REHABILITATION & NURSING CENTER BOSTON	
BROCKTON HEALTH CENTER BROCKTON	
BROOKHAVEN AT LEXINGTON LEXINGTON	
BROOKSIDE REHABILITATION AND HEALTHCARE CENTER WEBSTER	
BRUSH HILL CARE CENTER MILTON	
BUCKLEY-GREENFIELD HEALTHCARE CENTER GREENFIELD	
CAMBRIDGE REHABILITATION & NURSING CENTER CAMBRIDGE	
CAMPION HEALTH & WELLNESS, INC WESTON	
CAPE HERITAGE REHABILITATION & HEALTH CARE CENTER SANDWICH	

CARE ONE AT BROOKLINE  CARE ONE AT CONCORD  CARE ONE AT ESSEX PARK  BEVERLY  CARE ONE AT HOLYOKE  CARE ONE AT LEXINGTON  CARE ONE AT LOWELL  CARE ONE AT MILLBURY  CARE ONE AT MILLBURY  CARE ONE AT NEW BEDFORD  CARE ONE AT NEWTON  CARE ONE AT NEWTON  CARE ONE AT NORTHAMPTON  CARE ONE AT RANDOLPH  BROOKLINE  CONCORD  C
CARE ONE AT ESSEX PARK  CARE ONE AT HOLYOKE  CARE ONE AT LEXINGTON  CARE ONE AT LOWELL  CARE ONE AT MILLBURY  CARE ONE AT NEW BEDFORD  CARE ONE AT NEWTON  CARE ONE AT NORTHAMPTON  BEVERLY  LOWELL  LOWELL  MILLBURY  MILLBURY  NEWTON  NEWTON  NEWTON  NORTHAMPTON
CARE ONE AT HOLYOKE  CARE ONE AT LEXINGTON  LEXINGTON  CARE ONE AT LOWELL  CARE ONE AT MILLBURY  MILLBURY  MILLBURY  CARE ONE AT NEW BEDFORD  NEW BEDFORD  CARE ONE AT NEWTON  NEWTON  CARE ONE AT NORTHAMPTON
CARE ONE AT LEXINGTON  CARE ONE AT LOWELL  CARE ONE AT MILLBURY  CARE ONE AT NEW BEDFORD  CARE ONE AT NEWTON  CARE ONE AT NORTHAMPTON  LEXINGTON  LEXINGTON  MILLBURY  MILLBURY  NEW BEDFORD  NEW BEDFORD  NEWTON  NORTHAMPTON
CARE ONE AT LOWELL  CARE ONE AT MILLBURY  MILLBURY  CARE ONE AT NEW BEDFORD  NEW BEDFORD  CARE ONE AT NEWTON  NEWTON  NORTHAMPTON
CARE ONE AT MILLBURY  CARE ONE AT NEW BEDFORD  NEW BEDFORD  NEWTON  CARE ONE AT NORTHAMPTON  NORTHAMPTON  NORTHAMPTON
CARE ONE AT NEW BEDFORD  CARE ONE AT NEWTON  CARE ONE AT NORTHAMPTON  NORTHAMPTON  NORTHAMPTON
CARE ONE AT NEWTON NEWTON ONTHAMPTON NORTHAMPTON
CARE ONE AT NORTHAMPTON NORTHAMPTON
CARE ONE AT RANDOLPH RANDOLPH
CARE ONE AT REDSTONE EAST LONGMEADOW
CARE ONE AT WEYMOUTH WEYMOUTH
CARE ONE AT WILMINGTON WILMINGTON
CARLETON-WILLARD VILLAGE RETIREMENT & NURSING CTR BEDFORD
CARLYLE HOUSE FRAMINGHAM
CARVALHO GROVE HEALTH AND REHABILITATION CENTER FALL RIVER
CASA DE RAMANA REHABILITATION CENTER FRAMINGHAM
CATHOLIC MEMORIAL HOME FALL RIVER
CEDAR VIEW REHABILITATION AND HEALTHCARE CENTER METHUEN
CEDARWOOD GARDENS FRANKLIN
CENTER FOR EXTENDED CARE AT AMHERST  AMHERST
CHAPIN CENTER SPRINGFIELD
CHARLENE MANOR EXTENDED CARE FACILITY GREENFIELD
CHESTNUT HILL OF EAST LONGMEADOW EAST LONGMEADOW
CHESTNUT WOODS REHABILITATION AND HEALTHCARE CTR SAUGUS
CHETWYNDE HEALTHCARE NEWTON
CHICOPEE REHABILITATION AND NURSING CENTER CHICOPEE
CHRISTOPHER HOUSE OF WORCESTER WORCESTER
CLIFTON REHABILITATION NURSING CENTER SOMERSET
COLEMAN HOUSE NORTHBOROUGH
COLONY CENTER FOR HEALTH & REHABILITATION ABINGTON
COMMONS RESIDENCE AT ORCHARD COVE CANTON
CONTINUING CARE AT BROOKSBY VILLAGE PEABODY
COPLEY AT STOUGHTON - BAYSTATE CONSOLIDATED PROPER STOUGHTON

COUNTRY CENTER FOR HEALTH & REHABILITATION	NEWBURYPORT		1	
COUNTRYSIDE HEALTH CARE OF MILFORD	MILFORD			
COURTYARD NURSING CARE CENTER	MEDFORD			
CRANEVILLE PLACE REHABILITATION & SKILLED CARE CT	DALTON			
DAY BROOK VILLAGE SENIOR LIVING	HOLYOKE			
DEDHAM HEALTHCARE	DEDHAM			
	ROCKPORT			
DEN-MAR HEALTH AND REHABILITATION CENTER	MALDEN			
DEXTER HOUSE HEALTHCARE	LOWELL			
D'YOUVILLE CENTER FOR ADVANCE THERAPY	LOWELL			
D'YOUVILLE SENIOR CARE				
EAST LONGMEADOW SKILLED NURSING CENTER	EAST LONGMEADOW			
EASTPOINTE REHAB CENTER	CHELSEA			
ELAINE CENTER AT HADLEY	HADLEY			
ELIOT CENTER FOR HEALTH & REHABILITATION	NATICK			
ELLIS NURSING HOME (THE)	NORWOOD			
ELMHURST HEALTHCARE (THE)	MELROSE			
EMERSON REHABILITATION & TRANSITIONAL CARE UNIT	CONCORD			
FAIRHAVEN HEALTHCARE CENTER	LOWELL			
FAIRVIEW COMMONS NURSING & REHABILITATION CENTER	GREAT BARRINGTON			
FALL RIVER JEWISH HOME, INC	FALL RIVER			
FARREN CARE CENTER	MONTAGUE			
FITCHBURG HEALTHCARE	FITCHBURG			
FITCHBURG REHABILITATION AND NURSING CENTER	FITCHBURG			
GARDEN PLACE HEALTHCARE	ATTLEBORO			
GARDNER REHABILITATION AND NURSING CENTER	GARDNER			
GLEN RIDGE NURSING CARE CENTER	MEDFORD			
GLOUCESTER HEALTHCARE	GLOUCESTER			
GOVERNORS CENTER	WESTFIELD			
GREENWOOD NURSING & REHABILITATION CENTER	WAKEFIELD			
GUARDIAN CENTER (THE)	BROCKTON	0		
HANCOCK PARK REHABILITATION AND NURSING CENTER	QUINCY	0		
HANNAH B G SHAW HOME	MIDDLEBOROUGH			
HANNAH DUSTON HEALTHCARE CENTER	HAVERHILL			
HARBOR HOUSE NURSING & REHABILITATION CENTER	HINGHAM			
HATHAWAY MANOR EXTENDED CARE	NEW BEDFORD			

HATHORNE HILL	DANVERS		
HEATHWOOD HEALTHCARE	NEWTON		
HELLENIC NURSING & REHABILITATION CENTER	CANTON		
HERITAGE HALL EAST	AGAWAM		
HERITAGE HALL NORTH	AGAWAM		
HERITAGE HALL SOUTH	AGAWAM		
HERITAGE HALL WEST	AGAWAM		
HERMITAGE HEALTHCARE (THE)	WORCESTER		
HILLCREST COMMONS NURSING & REHABILITATION CENTER	PITTSFIELD		
HOLDEN REHABILITATION & NURSING CENTER	HOLDEN		
HOLY TRINITY EASTERN ORTHODOX N & R CENTER	WORCESTER		
HUNT NURSING & REHAB CENTER	DANVERS		
JEANNE JUGAN RESIDENCE	SOMERVILLE		
JEFFREY & SUSAN BRUDNICK CENTER FOR LIVING	PEABODY		
JESMOND NURSING HOME	NAHANT		
JEWISH HEALTHCARE CENTER	WORCESTER		
JML CARE CENTER INC	FALMOUTH		
JOHN ADAMS HEALTHCARE CENTER	QUINCY		
JOHN SCOTT HOUSE NURSING & REHABILITATION CENTER	BRAINTREE		
JULIAN J LEVITT FAMILY NURSING HOME	LONGMEADOW		
KATZMAN FAMILY CENTER FOR LIVING	CHELSEA		
KEYSTONE CENTER	LEOMINSTER		
KIMBALL FARMS NURSING CARE CENTER	LENOX		
KNOLLWOOD NURSING CENTER	WORCESTER		
LAFAYETTE REHABILITATION & SKILLED NURSING FACILIT	MARBLEHEAD		
LAKEVIEW HOUSE SKLD NRSG AND RESIDENTIAL CARE FAC	HAVERHILL		
LANESSA EXTENDED CARE	WEBSTER		
LASELL HOUSE	NEWTON		
LAUREL RIDGE REHAB AND SKILLED CARE CENTER	BOSTON		
LEDGEWOOD REHABILITATION & SKILLED NURSING CENTER	BEVERLY		
LEE HEALTHCARE	LEE		
LEONARD FLORENCE CENTER FOR LIVING	CHELSEA		
LIBERTY COMMONS	CHATHAM		
LIFE CARE CENTER OF ACTON	ACTON		
LIFE CARE CENTER OF AUBURN	AUBURN		

	I		1
LIFE CARE CENTER OF LEOMINSTER L	EOMINSTER		
LIFE CARE CENTER OF MERRIMACK VALLEY	BILLERICA		
LIFE CARE CENTER OF NASHOBA VALLEY	ITTLETON		
LIFE CARE CENTER OF PLYMOUTH P	PLYMOUTH		
LIFE CARE CENTER OF RAYNHAM	RAYNHAM		
LIFE CARE CENTER OF STONEHAM S	TONEHAM		
LIFE CARE CENTER OF THE NORTH SHORE	YNN		
LIFE CARE CENTER OF THE SOUTH SHORE	CITUATE		
LIFE CARE CENTER OF WEST BRIDGEWATER	WEST BRIDGEWATER		
LIFE CARE CENTER OF WILBRAHAM	VILBRAHAM		
LIGHTHOUSE NURSING CARE CENTER R	REVERE		
LINDEN PONDS H	HINGHAM		
LONGMEADOW OF TAUNTON T	AUNTON		
LOOMIS LAKESIDE AT REEDS LANDING S	PRINGFIELD		
LUTHERAN REHABILITATION & SKILLED CARE CENTER V	VORCESTER		
LYDIA TAFT HOUSE	JXBRIDGE		
M I NURSING & RESTORATIVE CENTER	AWRENCE		
MADONNA MANOR NURSING HOME	NORTH ATTLEBORO		
MAPLES REHABILITATION & NURSING CENTER	VRENTHAM		
MAPLEWOOD REHAB AND NURSING	AMESBURY		
MARIAN MANOR B	BOSTON		
MARIAN MANOR OF TAUNTON T	AUNTON		
MARISTHILL NURSING & REHABILITATION CENTER V	VALTHAM		
MARLBOROUGH HILLS REHABILITATION & HLTH CARE CTR	MARLBOROUGH		
MARY ANN MORSE NURSING & REHABILITATION	NATICK		
MARY'S MEADOW AT PROVIDENCE PLACE	HOLYOKE		
MASCONOMET HEALTHCARE CENTER T	OPSFIELD		
MAYFLOWER PLACE NURSING & REHABILITATION CENTER Y	'ARMOUTH		
MEADOW GREEN NURSING AND REHABILITATION CENTER	VALTHAM		
MEADOWS OF CENTRAL MASSACHUSETTS (THE)	EICESTER		
MEADOWS, THE	NORTH ANDOVER		
MEDFORD REHABILITATION AND NURSING CENTER	MEDFORD		
MELROSE HEALTHCARE	MELROSE		
MERRIMACK VALLEY HEALTH CENTER	AMESBURY		
MILFORD CENTER	MILFORD		

MONT MARIE REHABILITATION & HEALTHCARE CENTER HOLYOKE  MOUNT CARMEL CARE CENTER LENOX	<u> </u>		
MOLINT CARMEL CARE CENTER	_		
WIGGIN CAMPLE CARE CLINEN			
MOUNT SAINT VINCENT CARE CENTER HOLYOKE			
MT GREYLOCK EXTENDED CARE FACILITY PITTSFIELD			
NEMASKET HEALTHCARE CENTER MIDDLEBORO	UGH 🔵		
NEVILLE CENTER AT FRESH POND FOR NURSING & REHAB CAMBRIDGE			
NEVINS NURSING & REHABILITATION CENTER METHUEN			
NEW BEDFORD JEWISH CONVALESCENT HOME, INC NEW BEDFOR			
NEW ENGLAND HOMES FOR THE DEAF, INC DANVERS			
NEW ENGLAND PEDIATRIC CARE BILLERICA			
NEWBRIDGE ON THE CHARLES SKILLED NURSING FACILITY DEDHAM			
NEWTON WELLESLEY CENTER FOR ALZHEIMER'S CARE WELLESLEY			
NORTH ADAMS COMMONS NURSING & REHABILITATION CENTE NORTH ADAM	S		
NORTHWOOD REHABILITATION & HEALTHCARE CENTER LOWELL			
NORWOOD HEALTHCARE NORWOOD			
NOTRE DAME LONG TERM CARE CENTER WORCESTER			
OAK KNOLL HEALTHCARE CENTER FRAMINGHAN	1		
OAKDALE REHABILITATION & SKILLED NURSING CENTER WEST BOYLST	ON		
OAKHILL HEALTHCARE MIDDLEBORO	UGH 📗		
OAKS, THE NEW BEDFOR			
ODD FELLOWS HOME OF MASSACHUSETTS WORCESTER			
OUR LADYS HAVEN OF FAIRHAVEN INC FAIRHAVEN			
OXFORD REHABILITATION & HEALTH CARE CENTER, THE HAVERHILL			
PALM SKILLED NRSING CR & CTR FOR REHAB EXCELLENCE CHELMSFORD			
PARK AVENUE HEALTH CENTER ARLINGTON			
PARK PLACE REHABILITATION & SKILLED CARE CENTER BOSTON			
PARSONS HILL REHABILITATION & HEALTH CARE CENTER WORCESTER			
PAVILION , THE BARNSTABLE			
PENACOOK PLACE, INC HAVERHILL			
PHILLIPS MANOR NURSING HOME LYNN			
PILGRIM REHABILITATION & SKILLED NURSING CENTER PEABODY			
PINE KNOLL NURSING CENTER LEXINGTON			
PLEASANT BAY OF BREWSTER REHAB CENTER BREWSTER			
PLYMOUTH HARBORSIDE HEALTHCARE PLYMOUTH			
PLYMOUTH REHABILITATION & HEALTH CARE CENTER PLYMOUTH			

POET'S SEAT HEALTH CARE CENTER	GREENFIELD		
POPE NURSING HOME	WEYMOUTH		
PORT HEALTHCARE CENTER	NEWBURYPORT		
PRESCOTT HOUSE	NORTH ANDOVER		
PRESENTATION REHAB AND SKILLED CARE CENTER	BOSTON		
QUABBIN VALLEY HEALTHCARE	ATHOL		
QUABOAG REHABILITATION & SKILLED CARE FACILITY	WEST BROOKFIELD		
QUEEN ANNE NURSING HOME, INC	HINGHAM		
QUINCY HEALTH AND REHABILITATION CENTER LLC	QUINCY		
RECUPERATIVE SERVICES UNIT-HEBREW REHAB CENTER	BOSTON		
REHABILITATION & NURSING CENTER AT EVERETT (THE)	EVERETT		
RENAISSANCE MANOR ON CABOT	HOLYOKE		
RESERVOIR CENTER FOR HEALTH & REHABILITATION, THE	MARLBOROUGH		
REVOLUTION KIMWELL	FALL RIVER		
RIVER TERRACE REHABILITATION AND HEALTHCARE CTR	LANCASTER		
RIVERBEND OF SOUTH NATICK	NATICK		
RIVERCREST LONG TERM CARE	CONCORD		
ROYAL BRAINTREE NURSING AND REHABILITATION CENTER	BRAINTREE		
ROYAL CAPE COD NURSING & REHABILITATION CENTER	BOURNE		
ROYAL MEADOW VIEW CENTER	NORTH READING		
ROYAL MEGANSETT NURSING & REHABILITATION	FALMOUTH		
ROYAL NORWELL NURSING & REHABILITATION CENTER LLC	NORWELL		
ROYAL NURSING CENTER, LLC	FALMOUTH		
ROYAL OF FAIRHAVEN NURSING CENTER	FAIRHAVEN		
ROYAL WOOD MILL CENTER	LAWRENCE		
SACHEM CENTER FOR HEALTH & REHABILITATION	EAST BRIDGEWATER		
SACRED HEART NURSING HOME	NEW BEDFORD		
SALEM REHAB CENTER	SALEM		
SANCTA MARIA NURSING FACILITY	CAMBRIDGE		
SARAH BRAYTON NURSING CARE CTR	FALL RIVER		
SEA VIEW CONVALESCENT AND NURSING HOME	ROWLEY		
SEACOAST NURSING & REHABILITATION CENTER INC	GLOUCESTER		
SEVEN HILLS PEDIATRIC CENTER	GROTON		
SHERRILL HOUSE	BOSTON		
SHREWSBURY NURSING & REHABILITATION CENTER	SHREWSBURY		

SIXTEEN ACRES HEALTHCARE CENTER	SPRINGFIELD		
SOLDIERS HOME IN MASSACHUSETTS	CHELSEA		
SOMERSET RIDGE CENTER	SOMERSET		
SOUTH COVE MANOR NURSING & REHABILITATION CENTER	QUINCY		
SOUTH DENNIS HEALTHCARE	DENNIS		
SOUTHBRIDGE REHABILITATION & HEALTH CARE CENTER	SOUTHBRIDGE		
SOUTHEAST HEALTH CARE CENTER	EASTON		
SOUTHPOINTE REHAB CENTER	FALL RIVER		
SOUTHSHORE HEALTH CARE CENTER	ROCKLAND		
SOUTHWOOD AT NORWELL NURSING CTR	NORWELL		
SPAULDING NURSING & THERAPY CENTER - BRIGHTON	BOSTON		
SPRINGSIDE REHABILITATION AND SKILLED CARE CENTER	PITTSFIELD		
ST CAMILLUS HEALTH CENTER	NORTHBRIDGE		
ST JOSEPH MANOR HEALTH CARE INC	BROCKTON		
ST JOSEPH REHAB & NURSING CARE CENTER	BOSTON		
ST MARY HEALTH CARE CENTER	WORCESTER		
ST PATRICK'S MANOR	FRAMINGHAM		
STERLING VILLAGE	STERLING		
STONE REHABILITATION AND SENIOR LIVING	NEWTON		
STONEHEDGE HEALTH CARE CENTER	BOSTON		
SUDBURY PINES EXTENDED CARE	SUDBURY		
SUNNY ACRES NURSING HOME	CHELMSFORD		
SUTTON HILL CENTER	NORTH ANDOVER		
THOMAS UPHAM HOUSE	MEDFIELD		
TIMBERLYN HEIGHTS NURSING AND REHABILITATION	GREAT BARRINGTON		
TOWN AND COUNTRY HEALTH CARE CENTER	LOWELL		
VERO HEALTH & REHAB OF HAMPDEN	HAMPDEN		
VERO HEALTH & REHAB OF SOUTH HADLEY	SOUTH HADLEY		
VERO HEALTH & REHAB OF WILBRAHAM	WILBRAHAM		
WACHUSETT MANOR	GARDNER		
WAKEFIELD CENTER	WAKEFIELD		
WALPOLE HEALTHCARE	WALPOLE		
WATERTOWN HEALTH CENTER	WATERTOWN		
WATERVIEW LODGE LLC, REHABILITATION & HEALTHCARE	ASHLAND		
WEBSTER MANOR REHABILITATION & HEALTH CARE CENTER	WEBSTER		

WEBSTER PARK REHABILITATION AND HEALTHCARE CENTER  ROCKLAND  WEST MEWTON HEALTHCARE  NEWTON  WEST NEWTON HEALTHCARE  NEWTON  WEST REVERE HEALTH CENTER  REVERE  WEST ROUGH & REHABILITATION CENTER  BOSTON  WEST SIDE HOUSE LTC FACILITY  WORCESTER  WESTBOROUGH HEALTHCARE  WESTBOROUGH HEALTHCARE  WESTFIELD  WESTFIELD  WESTFIELD CARDEN  WESTFIELD  WESTFIELD  WESTFIELD  WESTFIELD  WESTFIELD  WESTFIELD  WESTFIELD  WESTFORD HOUSE  WESTFORD HOUSE  WESTFORD HOUSE  WHITTIER WESTBOROUGH TRANSITIONAL CARE UNIT  WHITTIER WESTBOROUGH TRANSITIONAL CARE UNIT  WESTBOROUGH WILLIAMSTOWN COMMONS NURSING & REHAB  WILL			 <u> </u>	
WEST NEWTON HEALTHCARE  WEST REVERE HEALTH CENTER  REVERE  BOSTON  WEST ROSBURY HEALTH & REHABILITATION CENTER  WEST SIDE HOUSE LTC FACILITY  WORCESTER  WESTBOROUGH HEALTHCARE  WESTBOROUGH HEALTHCARE  WESTFIELD  WESTFIELD  WESTFIELD  WESTFIELD  WESTFIELD  WESTFORD  WESTFORD  WESTFORD  WHITTIER BRADFORD TRANSITIONAL CARE UNIT  WHITTIER WESTBOROUGH TRANSITIONAL CARE UNIT  WHITTIER WESTBOROUGH TRANSITIONAL CARE UNIT  WHITTIER WESTBOROUGH TRANSITIONAL CARE UNIT  WILLIAMSTOWN COMMONS NURSING & REHAB  WILLIAMSTOWN COMMONS NURSING & REHAB  WILLIAMSTOWN OF WILLIAMSTOWN  WINDSOR RURSING & RETIREMENT HOME  WINDSOR RURSING & RETIREMENT HOME  WINDSOR RURSING & RETIREMENT HOME  WINGSTOWN  WINGSTER AT HAVERHILL  WINGSTOWN  WINGSTER AT HAVERHILL  WINGSTOWN  WINGSTER AT SHARON  WINGSTER AT SHARON  WINGSTER AT SHARON  WINGSTER HEALTH CENTER  WORLESTER  WOR	WEBSTER PARK REHABILITATION AND HEALTHCARE CENTER	ROCKLAND		
WEST REVERE HEALTH CENTER WEST ROXBURY HEALTH & REHABILITATION CENTER BOSTON WEST SIDE HOUSE LTC FACILITY WORCESTER WESTBOROUGH HEALTHCARE WESTBOROUGH WESTFIELD WESTFIELD WESTFIELD WESTFIELD WESTFIELD WESTFIELD WESTFORD HOUSE WESTFORD HOUSE WESTFORD WHITTIER BRADFORD TRANSITIONAL CARE UNIT WHITTIER READFORD TRANSITIONAL CARE UNIT WHITTIER WESTBOROUGH TRANSITIONAL CARE UNIT WILLIMANSTOWN COMMONS NURSING & REHAB WILLIMASTOWN COMMONS NURSING & REHAB WILLIMASTOWN WILLIMANSETT CENTER EAST CHICOPEE WILLIMANSETT CENTER WEST CHICOPEE WILLIOW MANOR LOWELL WILLIMANSOR NURSING & REHAB CENTER WILLIMANSTON WINCHESTER NURSING CENTER, INC WINCHESTER NURSING CENTER, INC WINDEMERE NURSING & REHAB CEN ON MARTHAS VINEYARD OAK BLUFFS WINDSOR NURSING & RETIREMENT HOME YARMOUTH WINGATE AT HAVERHILL WINGATE AT HAVERHILL WINGATE AT NECHAM NORTON WINGATE AT NECHAM NORTON WINGATE AT SHARON WINGATE AT SHARON WINGATE AT SHARON WINGBIR A TAISURE LAKE WORDENER WORLESTER WORDENER WORLESTER	WEDGEMERE HEALTHCARE	TAUNTON		
WEST ROXBURY HEALTH & REHABILITATION CENTER WESTBOROUGH HEALTHCARE WESTBOROUGH HEALTHCARE WESTBOROUGH HEALTHCARE WESTBOROUGH HEALTHCARE WESTFIELD WESTFIELD GARDENS NURSING AND REHAB WESTFIELD WESTFIELD WESTFORD HOUSE WESTFORD WESTFORD WHITTIER BRADFORD TRANSITIONAL CARE UNIT WHITTIER WESTBOROUGH TRANSITIONAL CARE UNIT WHITTIER WESTBOROUGH TRANSITIONAL CARE UNIT WILLIAMSTOWN COMMONS NURSING & REHAB WILLIAMSTOWN WILLIAMSTOWN COMMONS NURSING & REHAB WILLIAMSTOWN WILLIAMSTET CENTER EAST CHICOPEE WILLIOW MANOR LOWELL WILLIMANSETT CENTER WEST WILLIAMSTON WILLIAMSTON WINCHESTER NURSING CENTER, INC WINCHESTER NURSING CENTER, INC WINCHESTER OAK BLUFFS WINDEMERE NURSING & REHAB CTR ON MARTHAS VINEYARD OAK BLUFFS WINDEMERE AT HARWICH WINGATE AT HAVERHILL WINGATE AT HAVERHILL WINGATE AT HAVERHILL WINGATE AT NORTON WINGATE AT NORTON WINGATE AT SHARON WINGATE AT SHARON WINGATE AT SHARON WINGATE AT SILVER LAKE WOOBLINN NURSING CENTER, INC WOBLINN NURSING CENTER, INC WOOBLINN NURSING CENTER, INC WOODLINN WORCESTER	WEST NEWTON HEALTHCARE	NEWTON		
WEST SIDE HOUSE LTC FACILITY  WESTBOROUGH HEALTHCARE  WESTBOROUGH HEALTHCARE  WESTFIELD  WESTFIELD  WESTFIELD  WESTFIELD  WESTFORD  WESTFIELD  WESTFORD  WESTFORD  WHITTIER BRADFORD TRANSITIONAL CARE UNIT  WHITTIER WESTBOROUGH TRANSITIONAL CARE UNIT  WHITTIER WESTBOROUGH TRANSITIONAL CARE UNIT  WHILLIAMSTOWN COMMONS NURSING & REHAB  WILLIAMSTOWN COMMONS NURSING & REHAB CONTER  WILLIAMSTOWN COMMONS  LOWELL  WILLIAMSTOWN COMMONS NURSING & REHAB CONTER  WILLIAMSTOWN COMMONS NURSING & REHAB CONTER  WILLIAMSTOWN COMMONS NURSING & REHAB CONTER  WINCHESTER NURSING CENTER, INC  WINCHESTER NURSING & REHAB CONTER  WINDEMERE NURSING & REHAB CONTER  WINDEMERE NURSING & REHAB CONTER  WINDEMERE NURSING & REHAB CONTEN NURSING WINCHESTER  WINGATE AT HAVERHILL  HAVERHILL  WINGATE AT HAVERHILL  WINGATE AT NORTON  WINGATE AT NORTON  WINGATE AT SHARON  WORLESTER HEALTH CENTER	WEST REVERE HEALTH CENTER	REVERE		
WESTBOROUGH HEALTHCARE WESTFIELD WESTFIELD WESTFIELD WESTFIELD WESTFIELD WESTFIELD WESTFIELD WESTFIELD WESTFIELD WESTFORD WORLD WESTFORD W	WEST ROXBURY HEALTH & REHABILITATION CENTER	BOSTON		
WESTFIELD CENTER WESTFIELD WESTFIELD WESTFORD HOUSE WESTFORD WESTFORD WHITTIER BRADFORD TRANSITIONAL CARE UNIT WHITTIER WESTBOROUGH TRANSITIONAL CARE UNIT WILLIAMSTOWN COMMONS NURSING & REHAB WILLIAMSTOWN WILLIAMSTOWN COMMONS NURSING & REHAB WILLIAMSTOWN WILLIMANSETT CENTER EAST CHICOPEE WILLIMANSETT CENTER WEST CHICOPEE WILLIMANSETT CENTER WEST CHICOPEE WILLIMONOR WINCHESTER NURSING CENTER, INC WINCHESTER NURSING & REHAB CTR ON MARTHAS VINEYARD OAK BLUFFS WINDDEMERE NURSING & RETIREMENT HOME YARMOUTH WINGATE AT HAVERHILL WINGATE AT HAVERHILL WINGATE AT HAVERHILL WINGATE AT NORTON NORTON NORTON WINGATE AT SHARON WOBURN NURSING CENTER, INC WORCESTER HEALTH CENTER	WEST SIDE HOUSE LTC FACILITY	WORCESTER		
WESTFIELD GARDENS NURSING AND REHAB WESTFORD WESTFORD HOUSE WHITTIER BRADFORD TRANSITIONAL CARE UNIT WHITTIER WESTBOROUGH TRANSITIONAL CARE UNIT WHITTIER WESTBOROUGH TRANSITIONAL CARE UNIT WESTBOROUGH WILLIAMSTOWN COMMONS NURSING & REHAB WILLIAMSTOWN WILLIMANSETT CENTER EAST CHICOPEE WILLIMANSETT CENTER WEST CHICOPEE WILLIMANSETT CENTER WEST CHICOPEE WILLIMANSETT CENTER WEST WILLIMANSETT CHORD WILLIMANSETT CENTER WEST WILLIMANSETT CENTER WEST WILLIMANSETT CHANTER WILLIMANSETT CENTER WILLIMANSETT CENTER WILLIMANSETT	WESTBOROUGH HEALTHCARE	WESTBOROUGH		
WESTFORD HOUSE WHITTIER BRADFORD TRANSITIONAL CARE UNIT HAVERHILL WHITTIER WESTBOROUGH TRANSITIONAL CARE UNIT WESTBOROUGH WILLIAMSTOWN COMMONS NURSING & REHAB WILLIAMSTOWN WILLIAMSTOWN WILLIMANSETT CENTER EAST CHICOPEE WILLOW MANOR WINCHESTER NURSING CENTER, INC WINCHESTER NURSING CENTER, INC WINCHESTER NURSING & REHAB CTR ON MARTHAS VINEYARD OAK BLUFFS WINDSOR NURSING & RETIREMENT HOME YARMOUTH WINGATE AT HAVERHILL HAVERHILL WINGATE AT HAVERHILL WINGATE AT HORTON WINGATE AT NORTON NORTON WINGATE AT SHARON WINGATE AT SHARON WINGATE AT SHARON WINGATE AT SILVER LAKE KINGSTON WOBURN NURSING CENTER, INC WOBURN NURSING CENTER, INC	WESTFIELD CENTER	WESTFIELD		
WHITTIER BRADFORD TRANSITIONAL CARE UNIT WHITTIER WESTBOROUGH TRANSITIONAL CARE UNIT WESTBOROUGH WILLIAMSTOWN COMMONS NURSING & REHAB WILLIAMSTOWN WILLIMANSETT CENTER EAST CHICOPEE WILLIMANSETT CENTER WEST CHICOPEE WILLIMANSETT CENTER WEST CHICOPEE WILLIMANSOR WILLIMANOR WILLIOW MANOR WILLIMANOR WILLIMANOR WILLIMANOR WILLIMANOR WILLIMANOR WINDINGTON REHAB CENTER WINDINGTON WINCHESTER NURSING CENTER, INC WINCHESTER NURSING & REHAB CTR ON MARTHAS VINEYARD OAK BLUFFS WINDEMERE NURSING & RETIREMENT HOME YARMOUTH WINGATE AT HARWICH WINGATE AT HARWICH WINGATE AT HAVERHILL WINGATE AT NEEDHAM NEEDHAM NEEDHAM NEEDHAM NEEDHAM NINGATE AT NORTON NORTON WINGATE AT SHARON WINGATE AT SILVER LAKE KINGSTON WOBURN NURSING CENTER, INC WORCESTER HEALTH CENTER	WESTFIELD GARDENS NURSING AND REHAB	WESTFIELD		
WHITTIER WESTBOROUGH TRANSITIONAL CARE UNIT WILLIAMSTOWN COMMONS NURSING & REHAB WILLIAMSTOWN WILLIMANSETT CENTER EAST CHICOPEE WILLIMANSETT CENTER WEST CHICOPEE WILLIMANSETT CENTER WEST WILLIAMSTOWN WINCHESTER WILLIMANSETT WILLIMANSETT CENTER WEST WILLIAMSTOWN WINGATE AT SHARING WINGATE AT SHARINAN WOBURN NURSING CENTER, INC WOBURN NURSING CENTER, INC WORCESTER HEALTH CENTER	WESTFORD HOUSE	WESTFORD		
WILLIAMSTOWN COMMONS NURSING & REHAB  WILLIAMSTOWN  WILLIMANSETT CENTER EAST  WILLIMANSETT CENTER WEST  CHICOPEE  WILLIMANSETT CENTER WEST  CHICOPEE  WILLIMANSETT CENTER WEST  WILLIMANSETT CENTER WEST  WILLIAMSTOWN  WILLIAMSTO	WHITTIER BRADFORD TRANSITIONAL CARE UNIT	HAVERHILL		
WILLIMANSETT CENTER EAST  WILLIMANSETT CENTER WEST  CHICOPEE  WILLOW MANOR  LOWELL  WILMINGTON REHAB CENTER  WILMINGTON  WINCHESTER NURSING CENTER, INC  WINCHESTER NURSING & REHAB CTR ON MARTHAS VINEYARD  OAK BLUFFS  WINDBOR NURSING & RETIREMENT HOME  WINGATE AT HARWICH  WINGATE AT HAVERHILL  WINGATE AT NORTON  WINGATE AT NORTON  WINGATE AT SHARON  WINGATE AT SILVER LAKE  WOBURN NURSING CENTER, INC  WOBURN NURSING CENTER, INC  WOBURN NURSING CENTER, INC  WORCESTER HEALTH CENTER	WHITTIER WESTBOROUGH TRANSITIONAL CARE UNIT	WESTBOROUGH		
WILLIMANSETT CENTER WEST  WILLOW MANOR  LOWELL  WILMINGTON REHAB CENTER  WILMINGTON  WINCHESTER NURSING CENTER, INC  WINCHESTER  WILMINGTON  WINCHESTER  WORCESTER  WORCESTER  WORCESTER	WILLIAMSTOWN COMMONS NURSING & REHAB	WILLIAMSTOWN		
WILLOW MANOR  LOWELL  WILMINGTON REHAB CENTER  WILMINGTON  WINCHESTER NURSING CENTER, INC  WINCHESTER  WINCH  WINCHESTER  WINCH  WOBURN  WOBURN  WORCESTER  WORCESTER	WILLIMANSETT CENTER EAST	CHICOPEE		
WILMINGTON REHAB CENTER WILMINGTON WINCHESTER NURSING CENTER, INC WINCHESTER WINDEMERE NURSING & REHAB CTR ON MARTHAS VINEYARD OAK BLUFFS WINDSOR NURSING & RETIREMENT HOME WINGATE AT HARWICH WINGATE AT HAVERHILL WINGATE AT NEEDHAM NEEDHAM WINGATE AT NORTON WINGATE AT SHARON WINGATE AT SILVER LAKE WOBURN NURSING CENTER, INC WORCESTER WORCESTER WORCESTER WORCESTER	WILLIMANSETT CENTER WEST	CHICOPEE		
WINCHESTER NURSING CENTER, INC  WINCHESTER  WINDEMERE NURSING & REHAB CTR ON MARTHAS VINEYARD  OAK BLUFFS  WINDSOR NURSING & RETIREMENT HOME  WINGATE AT HARWICH  WINGATE AT HAVERHILL  WINGATE AT NEEDHAM  WINGATE AT NORTON  WINGATE AT SHARON  WINGATE AT SILVER LAKE  WOBURN NURSING CENTER, INC  WORCESTER  WORCESTER  WINCHESTER  O  WINCH	WILLOW MANOR	LOWELL		
WINDSOR NURSING & RETIREMENT HOME  WINDSOR NURSING & RETIREMENT HOME  WINGATE AT HARWICH  WINGATE AT HAVERHILL  WINGATE AT NEEDHAM  WINGATE AT NORTON  WINGATE AT SHARON  WINGATE AT SILVER LAKE  WOBURN NURSING CENTER, INC  WORCESTER HEALTH CENTER	WILMINGTON REHAB CENTER	WILMINGTON		
WINDSOR NURSING & RETIREMENT HOME  WINGATE AT HARWICH  WINGATE AT HAVERHILL  WINGATE AT NEEDHAM  WINGATE AT NORTON  WINGATE AT SHARON  WINGATE AT SILVER LAKE  WOBURN NURSING CENTER, INC  WORCESTER HEALTH CENTER	WINCHESTER NURSING CENTER, INC	WINCHESTER		
WINGATE AT HARWICH WINGATE AT HAVERHILL WINGATE AT NEEDHAM WINGATE AT NORTON WINGATE AT NORTON WINGATE AT SHARON WINGATE AT SILVER LAKE WOBURN NURSING CENTER, INC WORCESTER HEALTH CENTER	WINDEMERE NURSING & REHAB CTR ON MARTHAS VINEYARD	OAK BLUFFS		
WINGATE AT HAVERHILL WINGATE AT NEEDHAM NEEDHAM WINGATE AT NORTON NORTON WINGATE AT SHARON WINGATE AT SILVER LAKE KINGSTON WOBURN NURSING CENTER, INC WORCESTER HEALTH CENTER	WINDSOR NURSING & RETIREMENT HOME	YARMOUTH		
WINGATE AT NEEDHAM WINGATE AT NORTON NORTON WINGATE AT SHARON WINGATE AT SILVER LAKE KINGSTON WOBURN NURSING CENTER, INC WORCESTER HEALTH CENTER  NEEDHAM NORTON NORTON WORTON WO	WINGATE AT HARWICH	HARWICH		
WINGATE AT NORTON WINGATE AT SHARON SHARON WINGATE AT SILVER LAKE KINGSTON WOBURN NURSING CENTER, INC WORCESTER HEALTH CENTER WORCESTER	WINGATE AT HAVERHILL	HAVERHILL		
WINGATE AT SHARON WINGATE AT SILVER LAKE KINGSTON WOBURN NURSING CENTER, INC WORCESTER HEALTH CENTER WORCESTER	WINGATE AT NEEDHAM	NEEDHAM		
WINGATE AT SILVER LAKE  WOBURN NURSING CENTER, INC  WORCESTER HEALTH CENTER  KINGSTON  WOBURN  WORCESTER  WORCESTER	WINGATE AT NORTON	NORTON		
WOBURN NURSING CENTER, INC WORCESTER HEALTH CENTER WORCESTER WORCESTER	WINGATE AT SHARON	SHARON		
WORCESTER HEALTH CENTER WORCESTER	WINGATE AT SILVER LAKE	KINGSTON		
	WOBURN NURSING CENTER, INC	WOBURN		
WORCESTER REHABILITATION & HEALTH CARE CENTER   WORCESTER	WORCESTER HEALTH CENTER	WORCESTER		
	WORCESTER REHABILITATION & HEALTH CARE CENTER	WORCESTER		



## Massachusetts Department of Public Health COVID-19 Dashboard - Wednesday, August 12, 2020 **COVID Cases in Assisted Living Residences (1/5)**

Cumulative data collected as of 8/12/2020 8:00am

Facility	County	Maximum Capacity	Number of Confirmed Cases*
Adelaide of Newton Centre	Middlesex County	61	1-10
All American Assisted Living at Hanson	Plymouth County	96	> 30
All American Assisted Living at Raynham	Bristol County	112	1-10
All American Assisted Living at Wareham	Plymouth County	112	1-10
All American Assisted Living at Wrentham	Norfolk County	122	11-30
Allerton House at Central Park	Norfolk County	109	1-10
Allerton House at Harbor Park	Plymouth County	78	1-10
Allerton House at Proprietors Green	Plymouth County	110	1-10
Allerton House at The Village at Duxbury	Plymouth County	36	11-30
American Inn at Sawmill Park	Hampden County	18	0
Armbrook Assisted Living	Hampden County	84	> 30
Artis Senior Living of Lexington	Middlesex County	72	0
Artis Senior Living of Reading	Middlesex County	64	1-10
Ashland Farms at North Andover	Essex County	101	1-10
Assisted Living Center of Salisbury	Essex County	30	0
Atria Draper Place	Worcester County	70	1-10
Atria Fairhaven	Bristol County	91	11-30
Atria Longmeadow Place	Middlesex County	114	11-30
Atria Maplewood Place	Middlesex County	105	1-10
Atria Marina Place	Norfolk County	130	1-10
Atria Marland Place	Essex County	136	1-10
Atria Merrimack Place	Essex County	139	11-30
Atria Woodbriar Park	Barnstable County	108	0
Atria Woodbriar Place	Barnstable County	149	1-10
Atrium at Cardinal Drive	Hampden County	56	0
Atrium at Drum Hill	Middlesex County	56	0
Atrium at Faxon Woods	Norfolk County	60	11-30
Atrium at Veronica Drive	Essex County	62	11-30
Autumn Glen at Dartmouth	<b>Bristol County</b>	87	11-30
Avita of Needham	Norfolk County	70	11-30

Facility	County	Maximum Capacity	Number of Confirmed Cases*	
Avita of Newburyport	Essex County	76	0	
Bayberry at Emerald Court	Middlesex County	119	1-10	
Benchmark Senior Living at Clapboardtree	Norfolk County	115	11-30	
Benchmark Senior Living at Forge Hill	Norfolk County	109	1-10	
Benchmark Senior Living at Robbins Brook	Middlesex County	89	11-30	
Benchmark Senior Living at The Commons in Lincoln	Middlesex County	81	11-30	
Benchmark Senior Living at Woburn	Middlesex County	97	11-30	
Bertram House of Swampscott	Essex County	70	1-10	
Bethany Homes - Merrivista	Essex County	33	0	
Billerica Crossings	Middlesex County	78	1-10	
Blaire House at Tewksbury Assisted Living	Middlesex County	35	1-10	
Blaire House of Milford	Worcester County	50	1-10	
Bridges by EPOCH at Andover	Essex County	72	1-10	
Bridges by EPOCH at Hingham	Plymouth County	54	1-10	
Bridges by EPOCH at Mashpee	Barnstable County	60	0	
Bridges by EPOCH at Pembroke	Plymouth County	54	11-30	
Bridges by EPOCH at Sudbury	Middlesex County	54	>30	
Bridges by EPOCH at Westford	Middlesex County	56	11-30	
Bridges by EPOCH at Westwood	Norfolk County	72	11-30	
Brigham House	Middlesex County	62	1-10	
Brightview Arlington	Middlesex County	93	11-30	
Brightview Canton	Norfolk County	69	11-30	
Brightview Concord River	Middlesex County	93	1-10	
Brightview Danvers	Essex County	84	11-30	
Brightview of North Andover	Essex County	123	>30	
Brightview Wakefield	Middlesex County	117	1-10	
Broadview	Worcester County	63	11-30	
Brookdale Attleboro	Bristol County	151	1-10	
Brookdale Cape Cod	Barnstable County	118	11-30	
Brookdale Cushing Park	Middlesex County	116	11-30	

Data Source: Self-Reported Data from ALRs to Office of Elder Affairs; \* Includes staff and residents; Note: This list includes all Assisted Living Residences and their reported COVID-19 cases to date (staff and residents). The number of cases for a facility relies on the amount of testing conducted; facilities not included on this may have COVID-19 cases that have not yet been identified. Some facilities have tested some or all residents only; some have also tested staff. A low number of cases may reflect that not all residents and staff have not been tested, not necessarily low prevalence



## Massachusetts Department of Public Health COVID-19 Dashboard - Wednesday, August 12, 2020 **COVID Cases in Assisted Living Residences (2/5)**

Cumulative data collected as of 8/12/2020 8:00am

Facility	County	Maximum Capacity	Number of Confirmed Cases*
Brookdale Eddy Pond East	Worcester County	80	1-10
Brookdale Eddy Pond West	Worcester County	111	1-10
Brookdale Quincy Bay	Norfolk County	150	1-10
Brookside at Regency	Barnstable County	31	0
Cadbury Commons	Middlesex County	80	>30
Cambridge Homes	Middlesex County	44	1-10
Cape Cod Senior Residences at Pocasset	Barnstable County	60	11-30
Carmel Terrace	Middlesex County	76	1-10
Carriage House at Lee's Farm	Middlesex County	63	11-30
Chelmsford Crossings	Middlesex County	74	0
Chestnut Knoll at Glenmeadow	Hampden County	34	1-10
Chestnut Park at Cleveland Circle	Suffolk County	88	11-30
Christopher Heights of Attleboro	Bristol County	81	11-30
Christopher Heights of Belchertown	Hampshire County	95	1-10
Christopher Heights of Marlborough	Middlesex County	95	1-10
Christopher Heights of Northampton	Hampshire County	97	0
Christopher Heights of Webster	Worcester County	83	0
Christopher Heights of Worcester	Worcester County	80	11-30
Clifton Assisted Living Community	Bristol County	66	1-10
Cohen Florence Levine Estates	Suffolk County	69	1-10
Coleman House	Worcester County	22	1-10
Compass on the Bay	Suffolk County	55	>30
Concord Park	Middlesex County	86	1-10
Connemara Senior Living Campello	Plymouth County	109	1-10
Corcoran House	<b>Worcester County</b>	42	0
Cornerstone at Canton	Norfolk County	92	11-30
Cornerstone at Milford	Worcester County	90	11-30
Country Club Heights	Middlesex County	107	>30
Davis Manor	Worcester County	11	0
Decatur House	Barnstable County	28	0

Facility	County	Maximum Capacity	Number of Confirmed Cases*	
Du Charme Estates Ltd.	Worcester County	18	1-10	
East Village Place	Hampden County	77	11-30	
Edelweiss Village	Suffolk County	65	1-10	
Elizabeth Calsey House	Essex County	14	1-10	
Elizabeth Calsey House at Lions Mouth Road	Essex County	26	11-30	
Evans Park at Newton Corner	Middlesex County	115	1-10	
Fenno House	Norfolk County	53	0	
Fieldstone at The Overlook	Worcester County	17	0	
Florence & Chafetz Home for Specialized Care	Suffolk County	36	1-10	
Forestdale Park Assisted Living	Middlesex County	59	11-30	
Gabriel House of Fall River	Bristol County	110	1-10	
Gardens at Newbury Court	Middlesex County	29	1-10	
Gery & Emil Eisenberg Residence	Worcester County	80	>30	
Giving Tree Senior Living LLC	Middlesex County	54	0	
Glen at Grove Manor	Norfolk County	20	1-10	
Goddard House	Norfolk County	119	11-30	
Golden Pond Assisted Living	Middlesex County	209	>30	
Grace Morgan House	Essex County	26	0	
Grove Manor Estates	Norfolk County	70	> 30	
Hampton Suites at Southgate	Worcester County	117	1-10	
Harbor Point at Centerville	Barnstable County	68	11-30	
Harriett and Ralph Kaplan Estates	Essex County	133	> 30	
Haverhill Crossings	Essex County	109	11-30	
Hearthstone at Choate	Middlesex County	25	11-30	
Hearthstone at New Horizons	Middlesex County	45	> 30	
Heights Crossing	Plymouth County	107	>30	
Henrietta Brewer House	Dukes County	14	0	
Heritage at Falmouth	Barnstable County	56	1-10	
Heritage at Framingham	Middlesex County	102	1-10	
Heritage Woods	Hampden County	1115	1-10	

Data Source: Self-Reported Data from ALRs to Office of Elder Affairs; \* Includes staff and residents; Note: This list includes all Assisted Living Residences and their reported COVID-19 cases to date (staff and residents). The number of cases for a facility relies on the amount of testing conducted; facilities not included on this may have COVID-19 cases that have not yet been identified. Some facilities have tested some or all residents only; some have also tested staff. A low number of cases may reflect that not all residents and staff have not been tested, not necessarily low prevalence



## Massachusetts Department of Public Health COVID-19 Dashboard - Wednesday, August 12, 2020 **COVID Cases in Assisted Living Residences (3/5)**

Cumulative data collected as of 8/12/2020 8:00am

Facility	County	Maximum Capacity	Number of Confirmed Cases*
Herrick House	Essex County	90	11-30
Heywood Wakefield Commons	Worcester County	80	1-10
John Bertram House	Essex County	27	1-10
Keystone Commons	Hampden County	65	0
Keystone Place at Buzzards Bay	Barnstable County	102	0
Landmark at Fall River	Bristol County	91	0
Landmark at Longwood	Suffolk County	107	1-10
Landmark at Monastery Heights	Hampden County	120	11-30
Landmark at Ocean View	Essex County	91	>30
Laurel Ridge	Berkshire County	11	0
Laurelwood at The Pinehills	Plymouth County	83	1-10
Laurentide at Mashpee Commons	Barnstable County	82	0
Leominster Crossings	Worcester County	82	1-10
Life Care Center of Stoneham	Middlesex County	18	1-10
Linda Manor Assisted Living	Hampshire County	92	1-10
Loomis Lakeside at Reeds Landing	Hampden County	15	11-30
Loomis Village	Hampshire County	21	0
Manor on the Hill	Worcester County	92	1-10
Maplewood at Brewster	Barnstable County	153	1-10
Maplewood at Mayflower Place	Barnstable County	45	1-10
Maplewood at Weston	Middlesex County	130	11-30
Marguerite's House	Essex County	106	1-10
Mason Wright Assisted Living	Hampden County	99	> 30
Methuen Village at Riverwalk Park	Essex County	95	11-30
Mill Hill Residence	Barnstable County	79	0
Nashoba Park	Middlesex County	73	0
Neville Place	Middlesex County	73	1-10
New Horizons at Choate	Middlesex County	40	1-10
New Horizons at Marlborough	Middlesex County	200	1-10
New Pond Village	Norfolk County	34	1-10

Facility	County	Maximum Capacity	Number of Confirmed Cases*
NewBridge on the Charles	Norfolk County	94	1-10
Notre Dame du Lac	Worcester County	166	>30
Orchard Hill	Middlesex County	80	11-30
Orchard Valley of Wilbraham	Hampden County	66	1-10
Pine Hill at Kimball Farms	Berkshire County	74	0
Plymouth Crossings	Plymouth County	70	>30
Prospect House	Suffolk County	116	1-10
Providence House	Suffolk County	139	>30
Putnam Farm at Danvers	Essex County	84	>30
River Mills Assisted Living at Chicopee Falls	Hampden County	109	0
RiverCourt Residences	Middlesex County	66	11-30
Robbie's Place	Middlesex County	22	1-10
Rockridge Retirement Community	Hampshire County	68	0
Rogerson House	Suffolk County	68	1-10
Rosewood Homestyle Assisted Living	Berkshire County	28	0
Ruggles Assisted Living	Suffolk County	43	1-10
Ruth's House	Hampden County	82	11-30
Sarawood	Hampden County	28	0
Scandinavian Living Center	Middlesex County	40	1-10
Seasons of Danvers	Essex County	55	1-10
Shrewsbury Crossings	Worcester County	74	1-10
Side By Side	Berkshire County	45	0
Side by Side Assisted Living Residence Veterans Annex	Berkshire County	20	0
Springhouse	Suffolk County	85	11-30
Stafford Hill Assisted Living	Plymouth County	89	11-30
Standish Village at Lower Mills	Suffolk County	108	>30
Stone Hill at Andover	Essex County	109	1-10
Stonebridge at Burlington	Middlesex County	119	1-10
Sugar Hill	Berkshire County	49	0
Sunny Acres - Legacy Care	Middlesex County	12	1-10

Data Source: Self-Reported Data from ALRs to Office of Elder Affairs; \* Includes staff and residents; Note: This list includes all Assisted Living Residences and their reported COVID-19 cases to date (staff and residents). The number of cases for a facility relies on the amount of testing conducted; facilities not included on this may have COVID-19 cases that have not yet been identified. Some facilities have tested some or all residents only; some have also tested staff. A low number of cases may reflect that not all residents and staff have not been tested, not necessarily low prevalence



## Massachusetts Department of Public Health COVID-19 Dashboard - Wednesday, August 12, 2020 **COVID Cases in Assisted Living Residences (4/5)**

Cumulative data collected as of 8/12/2020 8:00am

Facility	County	Maximum Capacity	Number of Confirmed Cases*
	F 6 .	62	1.10
Sunrise at Gardner Park	Essex County	62	1-10
Sunrise of Arlington	Middlesex County	95	> 30
Sunrise of Braintree	Norfolk County	79	11-30
Sunrise of Burlington	Middlesex County	126	11-30
Sunrise of Cohasset	Norfolk County	79	1-10
Sunrise of Leominster	Worcester County	85	11-30
Sunrise of Lynnfield	Essex County	94	11-30
Sunrise of Norwood	Norfolk County	88	11-30
Sunrise of Plymouth Beach	Plymouth County	102	0
Sunrise of Wayland	Middlesex County	74	11-30
Sunrise of Weston	Middlesex County	34	1-10
Susan Bailis Assisted Living Community	Suffolk County	136	1-10
Swan Brook	Bristol County	29	1-10
Tatnuck Park at Worcester	Worcester County	83	1-10
The Arbors at Amherst	Hampshire County	86	1-10
The Arbors at Chicopee	Hampden County	92	0
The Arbors at Dracut	Middlesex County	84	1-10
The Arbors at Greenfield	Franklin County	76	0
The Arbors at Stoneham	Middlesex County	89	11-30
The Arbors at Stoughton	Norfolk County	91	>30
The Arbors at Taunton	<b>Bristol County</b>	87	>30
The Arbors at Westfield	Hampden County	90	11-30
The Assisted Living Residences at Hancock Park	Norfolk County	42	0
The Branches of Framingham	Middlesex County	104	1-10
The Branches of Marlboro	Middlesex County	104	11-30
The Branches of North Attleboro	Bristol County	104	1-10
The Cottages at Dartmouth Village	Bristol County	94	1-10
The Elms at Briarwood	Worcester County	34	0
The Enclave of Franklin	Norfolk County	96	1-10
The Evergreens	Worcester County	12	0

Facility	County	Maximum Capacity	Number of Confirmed Cases*	
The Falls at Cordingly Dam	Middlesex County	93	> 30	
The Gables at Winchester	Middlesex County	141	1-10	
The Gables of Fitchburg	Worcester County	70	1-10	
The Inn at Silver Lake	Plymouth County	93	11-30	
The Landing at Laurel Lake	Berkshire County	80	0	
The Linden at Danvers	Essex County	116	1-10	
The Linden at Dedham	Norfolk County	113	1-10	
The Parc at Harbor View Senior Living	Suffolk County	73	1-10	
The Reserve at East Longmeadow	Hampden County	126	1-10	
The Residence at Cedar Dell	Bristol County	80	1-10	
The Residence at Five Corners	Bristol County	90	1-10	
The Residence at Freeman Lake	Middlesex County	85	1-10	
The Residence at Melrose Station	Middlesex County	92	1-10	
The Residence at Orchard Grove	Worcester County	60	0	
The Residence at Pearl Street	Middlesex County	89	>30	
The Residence at Penniman Hill	Plymouth County	92	0	
The Residence at Riverbend	Essex County	83	1-10	
The Residence at Valley Farm	Middlesex County	82	11-30	
The Residence at Vinnin Square	Essex County	88	11-30	
The Residence at Watertown Square	Middlesex County	95	1-10	
The Residences at Sherburne Commons	Nantucket County	54	0	
The Rubin Home Assisted Living	Essex County	16	1-10	
The Saab Residence	Middlesex County	62	11-30	
The Wellington at Springfield	Hampden County	108	0	
The Woodlands Inn at Edgewood	Essex County	40	1-10	
Thirwood Place	Barnstable County	95	0	
Traditions of Dedham	Norfolk County	96	0	
Traditions of Wayland	Middlesex County	81	11-30	
Victorian Health of Chatham	Barnstable County	40	0	
Village at Willow Crossings	Bristol County	118	>30	

Data Source: Self-Reported Data from ALRs to Office of Elder Affairs; \* Includes staff and residents; Note: This list includes all Assisted Living Residences and their reported COVID-19 cases to date (staff and residents). The number of cases for a facility relies on the amount of testing conducted; facilities not included on this may have COVID-19 cases that have not yet been identified. Some facilities have tested some or all residents only; some have also tested staff. A low number of cases may reflect that not all residents and staff have not been tested, not necessarily low prevalence



## Massachusetts Department of Public Health COVID-19 Dashboard - Wednesday, August 12, 2020 **COVID Cases in Assisted Living Residences (5/5)**

Cumulative data collected as of 8/12/2020 8:00am

Facility	County		Number of Confirmed Cases*
Visiting Nurse Assisted Living	Middlesex County	97	0
Waltham Crossings	Middlesex County	112	>30
Waterstone at Wellesley	Norfolk County	52	1-10
Whaler's Cove	Bristol County	130	1-10
Whitcomb House	Worcester County	87	0
White Oak Cottages	Norfolk County	24	1-10
Whitney Place at Natick	Middlesex County	106	11-30
Whitney Place at Northborough	Worcester County	83	1-10
Whitney Place at Northbridge	Worcester County	30	1-10
Whitney Place at Sharon	Norfolk County	91	11-30
Whitney Place at Westborough	Worcester County	85	0
Whitney Suites at Westborough	Worcester County	43	1-10
Winchester Mount Vernon House	Middlesex County	17	0
Windrose at Weymouth	Norfolk County	53	11-30
Windrose at Woburn	Middlesex County	33	11-30
Windsor Place of Wilmington	Middlesex County	101	11-30
Wingate Residences at Boylston Place	Norfolk County	48	1-10
Wingate Residences at Haverhill	Essex County	69	11-30
Wingate Residences at Melbourne	Berkshire County	124	0
Wingate Residences at Needham	Norfolk County	101	>30
Wingate Residences at Norton	<b>Bristol County</b>	82	1-10
Winter Valley Residences	Norfolk County	17	0
Wood Haven Senior Living	Middlesex County	58	11-30
Woodlands at Pleasant Bay	Barnstable County	59	0
Youville House Assisted Living Residence, Inc.	Middlesex County	143	11-30
Youville Place	Middlesex County	101	>30
Zelma Lacey House	Suffolk County	83	1-10

Data Source: Self-Reported Data from ALRs to Office of Elder Affairs; \* Includes staff and residents; Note: This list includes all Assisted Living Residences and their reported COVID-19 cases to date (staff and residents). The number of cases for a facility relies on the amount of testing conducted; facilities not included on this may have COVID-19 cases that have not yet been identified. Some facilities have tested some or all residents only; some have also tested staff. A low number of cases may reflect that not all residents and staff have not been tested, not necessarily low prevalence



### Massachusetts Department of Public Health COVID-19 Dashboard - Wednesday, August 12, 2020

# **PPE Distribution by Recipient Type and Geography**

Cumulative PPE distribution as of 8/11/2020 at 3:00pm

PPE Distribution Summary - By Entity Type

PPE Distribution Summary - By Region

Entity	N95s/KN95s	Masks	Gloves	Gowns	Ventilators
Community health center	74,250	107,450	99,600	21,099	0
EMS (Private)	38,500	47,900	63,600	3,548	0
Hospital	251,580	234,400	303,200	58,446	679
Local BOH	16,925	56,700	88,000	2,136	0
Local Municipalities (e.g. Fire, Police, Public EMS)	525,913	465,896	1,654,907	164,602	0
Nursing home/Senior living	400,690	926,250	1,116,600	162,274	0
Other (e.g. home and pediatric care)	6,347,817	8,502,613	3,095,229	201,851	0
Public safety (30-day supply)	167,325	0	0	0	0
State agency	2,653,785	1,323,836	3,695,697	122,656	0
Total distributions	10,476,785	11,665,045	10,116,833	736,612	679
Central Massachusetts	864,179	1,141,467	1,067,250	95,779	83
Metro Boston	371,961	478,450	785,742	54,111	204
Metro West	1,555,340	1,880,582	1,379,534	173,181	136
Northeastern Massachusetts	1,119,236	1,473,313	761,992	56,270	117
Southeastern Massachusetts	1,273,785	1,783,185	1,607,908	151,924	79
State agency	3,993,992	3,277,151	3,926,430	111,648	0
Western Massachusetts	1,298,292	1,630,897	587,977	93,699	60
Total distributions	10,476,785	11,665,045	10,116,833	736,612	679

Note: Total distributions include those from DPH and MEMA. Those state agencies which are not linked to specific geographies are tagged as state agencies. The "other" category includes all entities that cannot be classified as one of the 8 entity types.



## Massachusetts Department of Public Health COVID-19 Dashboard - Wednesday, August 12, 2020

# **PPE Distribution by Recipient Type and Geography**

Cumulative PPE distribution as of 8/11/2020 at 3:00pm

Region	Entity	N95s/KN95s	i -	Gloves	l .	Ventilators	Region	Entity	N95s/KN95s	Masks	Gloves	Gowns	Ventilators
Central	Community health center	10,900	30,350	16,800	3,198	0	Northeastern	Community health center	2,640	3,300	5,000	396	0
Massachusetts	EMS (Private)	3,800	3,300	5,000	900	0	Massachusetts	EMS (Private)	2,000	6,900	10,200	120	0
	Hospital	23,120	13,600	18,200	5,106	83		Hospital	29,730	32,800	11,600	2,242	117
	Local BOH	2,060	9,000	18,000	490	0		Local BOH	2,720	6,000	9,200	80	0
	Local Municipalities (e.g. Fire, Police, Public EMS)	92,570	57,884	252,650	30,254	0		Local Municipalities (e.g. Fire, Police, Public EMS)	48,636	56,708	278,300	15,356	0
	Nursing home/Senior living	57,880	141,000	128,200	26,469	0		Nursing home/Senior living	49,905	127,900	155,600	15,686	0
	Other (e.g. home and pediatric care)	657,399	882,033	628,000	28,562	0		Other (e.g. home and pediatric care)	950,785	1,239,705	292,092	21,990	0
	Public safety (30-day supply)	14,450	0	0	0	0		Public safety (30-day supply)	32,820	0	0	0	0
	State agency	2,000	4,300	400	800	0		State agency	0	0	0	400	0
	Total	864,179	1,141,467	1,067,250	95,779	83		Total	1,119,236	1,473,313	761,992	56,270	117
Metro Boston	Community health center	9,960	19,200	22,900	4,230	0	Southeastern	Community health center	11,390	17,400	12,400	735	0
	EMS (Private)	5,000	0	0	0	0	Massachusetts	EMS (Private)	3,860	6,600	12,000	186	0
	Hospital	39,110	45,500	90,900	9,580	204		Hospital	59,800	44,800	67,300	12,240	79
	Local BOH	3,720	1,000	6,000	300	0		Local BOH	3,700	11,600	35,600	806	0
	Local Municipalities (e.g. Fire, Police, Public EMS)	53,151	28,200	309,120	13,670	0		Local Municipalities (e.g. Fire, Police, Public EMS)	107,132	118,005	418,320	41,632	0
	Nursing home/Senior living	25,890	82,950	52,700	10,666	0		Nursing home/Senior living	95,885	204,850	315,400	35,256	0
	Other (e.g. home and pediatric care)	227,475	300,550	279,722	14,997	0		Other (e.g. home and pediatric care)	950,348	1,373,130	715,488	57,329	0
	Public safety (30-day supply)	6,455	0	0	0	0		Public safety (30-day supply)	37,800	0	0	0	0
	State agency	1,200	1,050	24,400	668	0		State agency	3,870	6,800	31,400	3,740	0
	Total	371,961	478,450	785,742	54,111	204		Total	1,273,785	1,783,185	1,607,908	151,924	79
Metro West	Community health center	31,160	18,350	21,500	10,314	0	Western	Community health center	8,200	18,850	21,000	2,226	0
	EMS (Private)	14,440	16,600	4,000	1,240	0	Massachusetts	EMS (Private)	9,400	14,500	32,400	1,102	0
	Hospital	63,420	33,400	115,200	19,274	136		Hospital	36,400	64,300	0	10,004	60
	Local BOH	1,920	17,500	14,200	160	0		Local BOH	2,805	11,600	5,000	300	0
	Local Municipalities (e.g. Fire, Police, Public EMS)	125,391	102,402	218,324	29,208	0		Local Municipalities (e.g. Fire, Police, Public EMS)	99,033	102,697	178,193	34,482	0
	Nursing home/Senior living	115,270	206,000	334,100	45,745	0		Nursing home/Senior living	55,860	163,550	130,600	28,452	0
	Other (e.g. home and pediatric care)	1,157,271	1,479,130	633,110	61,950	0		Other (e.g. home and pediatric care)	1,052,799	1,250,900	216,384	16,783	0
	Public safety (30-day supply)	42,785	0	0	0	0		Public safety (30-day supply)	33,015	0	0	0	0
	State agency	3,683	7,200	39,100	5,290	0		State agency	780	4,500	4,400	350	0
	Total	1,555,340	1,880,582	1,379,534	173,181	136		Total	1,298,292	1,630,897	587,977	93,699	60

Note: Total distributions include those from DPH and MEMA. Those state agencies which are not linked to specific geographies are tagged as state agencies. The "other" category includes all entities that cannot be classified as one of the 8 entity types.



### Massachusetts Department of Public Health COVID-19 Dashboard - Wednesday, August 12, 2020

# **PPE Distribution by Recipient Type and Geography**

Cumulative PPE distribution as of 8/11/2020 at 3:00pm

Region	Entity	N95s/KN95s	Masks	Gloves	Gowns	Ventilators
State agency	Community health center	0	0	0	0	0
	EMS (Private)	0	0	0	0	0
	Hospital	0	0	0	0	0
	Local BOH	0	0	0	0	0
	Local Municipalities (e.g. Fire, Police, Public EMS)	0	0	0	0	0
	Nursing home/Senior living	0	0	0	0	0
	Other (e.g. home and pediatric care)	1,351,740	1,977,165	330,433	240	0
	Public safety (30-day supply)	0	0	0	0	0
	State agency	2,642,252	1,299,986	3,595,997	111,408	0
	Total	3,993,992	3,277,151	3,926,430	111,648	0
Massachusetts	Community health center	74,250	107,450	99,600	21,09	9
	EMS (Private)	38,500	47,900	63,600	3,54	8
	Hospital	251,580	234,400	303,200	58,44	6 67
	Local BOH	16,925	56,700	88,000	2,13	6
	Local Municipalities (e.g. Fire, Police, Public EMS)	525,913	465,896	1,654,907	164,60	2
	Nursing home/Senior living	400,690	926,250	1,116,600	162,27	4
	Other (e.g. home and pediatric care)	6,347,817	8,502,613	3,095,229	201,85	1
	Public safety (30-day supply)	167,325	0	0		0
	State agency	2,653,785	1,323,836	3,695,697	122,65	6
	Total	10,476,785	11,665,045	10,116,833		2 67

Note: Total distributions include those from DPH and MEMA. Those state agencies which are not linked to specific geographies are tagged as state agencies. The "other" category includes all entities that cannot be classified as one of the 8 entity types.